

### **Agenda Notice**

Mayor Her Worship Mayor Cr Danielle Slade (Chair)

**Councillors** Deputy Mayor Cr Phil Barwick

Cr George Fortune
Cr Kim Coghlan
Cr Mick Tully
Cr Paul Stretton
Cr Peta MacRae

Notice is hereby given that the Ordinary Meeting of the Mount Isa City Council will be held at the Council Chambers, 23 West Street, Mount Isa on Wednesday, 27 January 2021 commencing at 12:00 pm.

Council Meeting Agenda is attached.

David Keenan Chief Executive Officer

Dated: 25 January 2021 Copied to: Staff required to attend.

Local Government Regulation 2012, Chapter 8 Administration

#### 254l Meetings in public unless otherwise resolved

A meeting is open to the public unless the local government or committee has resolved that the meeting is to be closed under section 254J.

#### 254J Closed meetings

- (1) A local government may resolve that all or part of a meeting of the local government be closed to the public.
- (2)A committee of a local government may resolve that all or part of a meeting of the committee be closed to the public.
- (3) However, a local government or a committee of a local government may make a resolution about a local government meeting under subsection (1) or (2) only if its councillors or members consider it necessary to close the meeting to discuss one or more of the following matters—
  - (a) the appointment, discipline or dismissal of the chief executive officer;
  - (b) industrial matters affecting employees;
  - (c) the local government's budget;
  - (d) rating concessions;
  - (e) legal advice obtained by the local government or legal proceedings involving the local government including, for example, legal proceedings that may be taken by or against the local government;
  - (f) matters that may directly affect the health and safety of an individual or a group of individuals;
  - (g) negotiations relating to a commercial matter involving the local government for which a public discussion would be likely to prejudice the interests of the local government; (h) negotiations relating to the taking of land by the local government under the Acquisition of Land Act 1967:
  - (i) a matter the local government is required to keep confidential under a law of, or formal arrangement with, the Commonwealth or a State.

### Agenda Contents

#### Item 1 - Opening of the Meeting / Attendance / Acknowledgement of Country

Chair to open the meeting, welcoming those in attendance.

Chair to make note of attendance for the record of the minutes.

Chair to provide the meeting with an acknowledgement of country.

NOTE: Council's Ordinary Meeting is recorded in accordance with Council's 'Recording of Council Meetings Policy'. Individuals may be recorded and by remaining in the public gallery it is assumed consent is given if their image is inadvertently broadcast.

#### Item 2 - Council of Clergy Prayer

Council of Clergy Representative Fr. Mick Lowcock of the Catholic Church to provide the meeting with a prayer.

#### **Item 3 - Public Forum**

The business of the Agenda is suspended by the Chair to give the public in attendance the opportunity to address the Council.

#### **Item 4 - Conflict of Interest**

Councillors are invited to declare any interests in relation to the Agenda, including any late items presented. Councillor interests are noted against the relevant items by the Minutes Clerk for action during the meeting.

#### **Item 5 - Deputations**

Nil

#### **Item 6 - Previous Council Meeting Minutes**

#### 6.1 - 9 December 2020 Ordinary Meeting Minutes

Folder ID 6435

Chair Mayor, Cr Danielle Slade

#### **Executive Summary**

Minutes of the Ordinary Meeting held 9 December 2020 presented to Council to be confirmed.

#### Officer's Recommendation

THAT the Minutes of the Ordinary Meeting held on 9 December 2020, as received, be confirmed.

#### 6.2 - 17 December 2020 Special Meeting Minutes

Folder ID 6435

Chair Mayor, Cr Danielle Slade

#### **Executive Summary**

Minutes of the Special Meeting held 17 December 2020 presented to Council to be confirmed.

#### Officer's Recommendation

THAT the Minutes of the Special Meeting held on 17 November 2020, as received, be confirmed.

#### Item 7 - Development and Land Use - Cr George Fortune

#### 7.1 - Development and Land Use Quarterly Report - Quarter 2 - October to December 2020

File 42235

**Provided by Manager, Development and Land Use** 

#### **Executive Summary**

Quarter 2 – October to December 2020 Development and Land Use Quarterly Report presented to Council for information and consideration.

#### Officer's Recommendation

**THAT** Council receives and accepts the Quarter 2 – October to December 2020 Development and Land Use Quarterly Report.

Or

<u>THAT</u> Council does not receive and accept the Quarter 2 – October to December 2020 Development and Land Use Quarterly Report.

#### 7.2 - Application for Conversion to Freehold of a Non-Competitive Lease

File 129765

Provided by Land Use Coordinator, Development & Land Use

#### **Executive Summary**

The Department of Natural Resources, Mines and Energy has requested Council's views or requirements in relation to an application for conversion to Freehold tenure over the area described as Lot 65 on Crown Plan MPH22018, Mount Isa.

#### Officer's Recommendation

<u>THAT</u> Council advise the Department of Natural Resources, Mines and Energy that Council SUPPORTS this application for conversion to Freehold tenure over the land described as Lot 65 on Crown Plan MPH22018, Mount Isa, with all costs associated with the Freehold conversion to be met by the applicant.

OR

<u>THAT</u> Council advise the Department of Natural Resources, Mines and Energy that Council DOES NOT SUPPORT this application for conversion to Freehold tenure over the land described as Lot 65 on Crown Plan MPH22018, Mount Isa.

#### 7.3 - Material Change of Use for Pet Crematorium (Incinerator & Cremulator)

File 120503

Provided by Planning Officer, Development & Land Use

#### **Executive Summary**

Council has received a Development Application for a Material Change of Use to install a self-contained incinerator and cremulator unit at 37 Old Mica Creek Road. The unit will be used exclusively use for small pets (being cats, dogs and smaller).

#### Officer's Recommendation

**THAT** Council APPROVE the application for a Material Change of Use for a Pet Crematorium (Incinerator and Cremulator) at 37 Old Mica Creek Road, Mount Isa, described as Lot 1 on plan MPH8087 subject to the following conditions:

| NUMBER | CONDITION | TIMING |
|--------|-----------|--------|
|--------|-----------|--------|

| PLANNING   |  |   |  |
|------------|--|---|--|
| General    |  |   |  |
|            | The development shall be carried out generally in accordance with the approved documents, plans and drawings attached to this approval except where conditions of this approval dictate otherwise  | At all times                              |  |
| 1.         | For clarity, any change to the development that is not generally in accordance with the approved plans and drawings must be approved by Council pursuant to a 'change application" under Chapter 3, Part 5, Division 2, Subdivision 2 of the Planning Act 2016 |   |  |
| 2.         | The owner/developer shall bear the cost of all alterations necessary to public utility mains, services or installations necessitated by this approval and such works shall be to Council specifications and satisfaction                                       | At all times                              |  |
| 3.         | Any gates situated along the road boundary must open inwards onto the property and not outwards onto Council's road reserve/verge  | At all times                              |  |
| 4.         | Where internal renovations/fitout are proposed to the shed, the applicant/owner shall provide Council with a floor plan for approval   | Prior to work commencing                  |  |
| 5.         | Any increase in size to the incinerator unit must be approved prior to installation  | For the life of the development           |  |
| 6.         | No animals other than cats, dogs or similar/smaller sized animals are to be cremated without prior Council approval.   | For the life of the development           |  |
| 7.         | Should a viewing room be proposed in the future, prior approval must be obtained from Council  | As specified                              |  |
| Amenity    |  |   |  |
|            | The amenity of the site is required to be improved. Improvements shall include but are not limited to:   | Within six (6)<br>months of<br>Approval   |  |
| 8.         | <ul> <li>Full repainting or resheeting of existing Workshop</li> <li>Clearing untidy overgrowth (in particular, along front fencing)</li> <li>Ensure that southern portion of site is kept tidy and does not become overgrown</li> </ul>                       | трргочи                                   |  |
| 9.         | Front fencing and front gates are to remain constructed of a fencing material that is a minimum of 50% transparent with all gates to be opened inwards and not outwards onto Council road reserve  | At all times                              |  |
| Landscapin | Landscaping  |   |  |
| 10.        | A Landscaping Plan is required to be lodged for Council approval indicating a total of 10% of the site area to be allocated to soft landscaping (approx. 83m²) with the majority being visible from the street.  | Within three (3)<br>months of<br>Approval |  |
|            | Where this is justifiably unachievable, Council may consider the balance being installed on the verge of Old Mica Creek Road   |   |  |
| 11.        | Landscaping shall be in accordance with the Landscaping Code of the <i>City of Mount Isa Planning Scheme 2020</i>  | As specified                              |  |

| 12.       | The applicant/owner is to install landscaping as per the Council approved landscaping plan   | Within six (6)<br>months of<br>Approval                          |
|-----------|--|--|
| 13.       | An automatic water irrigation system for all approved landscaping shall be installed to promote sustainability and shall be maintained by the owner  | Installed within six (6) months of Approval  Maintained for life |
|           |  | of development   |
| 14.       | The owner shall provide ongoing maintenance of the landscaping to ensure it is neat and tidy and not overgrown and/or unsightly  | For the life of the development                                  |
| ENVIRONM  | ENTAL  |  |
|           | The operator must achieve the 'general environmental duty' to mitigate any environmental harm and/or nuisance described under the <i>Environmental Protection Act 1994</i> .   | At all times   |
| 15.       | <ul> <li>(a) there is no discharge to land or water of contaminants that may harm the environment or create a nuisance from the operation of the activity</li> <li>(b) there is no discharge to air of contaminants that may harm the environment or create a nuisance from the operation of the activity</li> <li>(c) noise nuisance is prevented or minimised at noise sensitive places</li> <li>(d) Waste production and disposal must be minimised, and waste must be managed so it does not harm the environment or create a nuisance from the operation of the activity</li> </ul> |  |
| 16.       | The operator is required to have a Site Based Management Plan covering all aspects of the activities proposed on site  | At all times   |
| 17.       | Storage of fuels in bulk or in containers greater than 15 litres must be within a secondary containment system and releases from the containment system controlled in a manner that prevents environmental harm  | At all times   |
| 18.       | Noise impact from the proposed use of facility is prevented/maintained at required standard level at any nuisance sensitive or commercial place  | At all times   |
| 19.       | Emissions, including combustion gases, released from vents or stacks must achieve sufficient dispersion to prevent environmental harm  | At all times   |
| 20.       | The storage and incineration of carcases must be managed to ensure there is no adverse effects of odour impacts to surrounding aesthetic and environmental values  | At all times   |
| ENGINEERI | NG   |  |
| General   |  |  |
| 21.       | The owner/developer shall meet the requirements of the Queensland Fire Service for provision of fire fighting for the development  | For the life of the development                                  |
|           |  |  |

| Waste |  |   |
|-------|--|---|
| 22.   | Refuse container storage areas are:  (a) located on-site; and (b) not located within any required setback or landscaping areas; and (c) not located within a flood hazard area; and (d) screened from public view, by a solid fence or wall that is 1.8 metres in height, measured from ground level; and (e) provided on an imperviously sealed pad that drains to an approved waste disposal system; and (f) provided with a tap; and (g) large enough to accommodate at least one standard industrial refuse bin of a size appropriate to the nature and scale of the refuse generated by the use | Prior to<br>commencement of<br>use and then<br>maintained |
| 23.   | Where refuse container(s) are to be collected kerbside, the waste container must be returned to the site as soon as practically possible   | At all times  |

OR

**THAT** Council REFUSE the application for a Material Change of Use for a Pet Crematorium (Incinerator and Cremulator) at 37 Old Mica Creek Road, Mount Isa, described as Lot 1 on plan MPH8087, and provide the reasons for refusal consistent with the requirements of s63(2)(f) of the *Planning Act 2016*.

#### Item 8 - Works and Construction - Cr Mick Tully

#### 8.1 - Infrastructure Services, Monthly Report - December 2020

Folder ID 4650

Provided by Interim Director, Infrastructure Services

#### **Executive Summary**

December 2020 Infrastructure Services Monthly Report presented to Council for information and consideration.

#### Officer Recommendation

**THAT** Council receives and accepts the December 2020 Infrastructure Services Monthly Report.

Or

**THAT** Council does not receive and accept the December 2020 Infrastructure Services Monthly Report.

#### 8.2 - Civic Centre Remedial Works Update

Folder ID 4704

**Provided by** Interim Director, Infrastructure Services

#### **Executive Summary**

Urgent remediation works to the Civic Centre were identified in March 2020 to ensure the safety of staff and the public. The Civic Centre was closed in early April 2020. Remedial projects were scoped, approved and budgeted in June 2020. Works are now well underway and expected to complete by April 2021. Management will be able to re-open parts of the centre in a limited capacity from early January 2021, if required.

#### Officer Recommendation

THAT Council receives and note the Civic Centre Remedial Works.

Or

**THAT** Council does not receive and note the Civic Centre Remedial Works update.

#### 8.3 - Procurement of Waste Collection Trucks

**Folder ID** 119022

Provided by Interim Director, Infrastructure Services

#### **Executive Summary**

Council operates three (3) garbage trucks to undertake its domestic collection, two (2) of the trucks are seven (7) years old and at the point where they need to be replaced. It is proposed to replace the third truck, next financial year. Seven (7) years is acknowledged as around the optimum time that garbage trucks in full time operational use should be replaced, typically trucks beyond this age are used as backup units. Waste collection is one of Council's most critical services and having plant that is reliable and efficient is vital.

#### Officer Recommendation

**THAT** Council in compliance with the *Local Government Act 2009*, chapter 1, section 4 (2) *The Local Government Principles (b)* 'sustainable development and management of assets and infrastructure and <u>delivery of effective services</u>', awards the procurement of two (2) Waste Collection Trucks to Tony Ireland Isuzu, Garbutt, Queensland, 4814 in the amount of \$657,985.12 (excluding GST).

Or

**THAT** Council does not proceed with the procurement of the two (2) Waste Collection trucks.

#### 8.4 - Camooweal Town Hall Civil and Restumping Works

Folder ID 4704

Provided by Interim Director, Infrastructure Services

#### **Executive Summary**

The work to replace the stump footings of the Camooweal Town Hall is a matter of priority as the existing footings have become dilapidated and are structurally inadequate. The proposal to restump the hall meets with the conditions for an Exemption Certificate application to the Queensland Department of Environment and Science (DES), Heritage Branch.

#### Officer Recommendation

**THAT** Council in compliance with the Local Government Act 2009 Chapter 1 section 4 (2) The Local Government Principles (b) 'sustainable development and management of assets and infrastructure and delivery of effective services', awards the contract for rectification works at the Camooweal Hall to Auzscot Constructions in accordance with their tender submission of \$546,619.00.

Or

**THAT** Council does not award the contract for rectification works at the Camooweal Hall to Auzscot Constructions.

#### 8.5 - Recycling Storage Shed

**Folder ID** 117797

Provided by Interim Director, Infrastructure Services

#### **Executive Summary**

Mount Isa City Council invited tenders for design, supply and installation of a shed to storage recycled material that will be sorted through the Materials Recovery Facility (MRF). The tender was released on the 3 October 2020, closing at 10am on the 28 October 2020. A thorough evaluation process has been undertaken and we now wish to award the successful contractor a contract to proceed.

#### **Officer Recommendation**

**THAT** Council award the Design, Supply and Install Recycling Storage Shed RFT / 2020-5 ES to Richardson Building Service for the amount of \$308,450.00 excl. GST with approval to negotiate any relevant variations within the project's approved budget.

Or

**THAT** Council does not proceed with awarding the Design, Supply and Install Recycling Storage Shed RFT / 2020-5 ES to Richardson Building Service.

#### Item 9 - Beautification, Parks, Gardens and Youth - Cr Kim Coghlan

#### 9.1 - Parks and Gardens Monthly Report - December 2020

Folder ID 5512

Provided by Interim Director, Infrastructure Services

#### **Executive Summary**

December 2020 Parks and Gardens Monthly Report presented to Council for information and consideration.

#### Officer's Recommendation

THAT Council receives and accepts the December 2020 Parks and Gardens Monthly Report.

Or

THAT Council does not receive and accept the December 2020 Parks and Gardens Monthly Report.

#### Item 10 - Tourism, Events, Sport and Recreation, Library - Cr Peta MacRae

#### <u>10.1 - Library Monthly Report — November/December 2020</u>

Folder ID 4650

Provided by Coordinator, Library Services

#### **Executive Summary**

November/December 2020 Library Monthly Report presented to Council for information and consideration.

#### Officer's Recommendation

THAT Council receives and accepts the November/December 2020 Library Monthly Report.

Or

THAT Council does not receive and accept the November/December 2020 Library Monthly Report.

#### 10.2 – Tourism and Events Monthly Report – November/December 2020

Folder ID 4650

Provided by Coordinator, Promotion and Development

#### **Executive Summary**

November/December 2020 Tourism and Events Monthly Report presented to Council for information and consideration.

#### Officer's Recommendation

THAT Council receives and accepts the November/December 2020 Tourism and Events Monthly Report

Or

<u>THAT</u> Council does not receive and accept the November/December 2020 Tourism and Events Monthly Report

#### Item 11 - Environmental Management - Cr Paul Stretton

#### 11.1 - Water and Sewer Report Monthly Report - November/December 2020

Folder ID 5977

Provided by Director, Sustainable Development

#### **Executive Summary**

November/December 2020 Water and Sewer Monthly Report presented to Council for information and consideration.

#### Officer's Recommendation

THAT Council receives and accepts the November/December 2020 Water and Sewer Monthly Report

Or

THAT Council does not receive and accept the November/December 2020 Water and Sewer Monthly Report

#### 11.2 - Waste Management Monthly Report - December 2020

**Folder ID** 18570

Provided by Director, Sustainable Development

#### **Executive Summary**

December 2020 Waste Management Monthly Report presented to Council for information and consideration.

#### Officer's Recommendation

**THAT** Council receives and accepts the December 2020 Waste Management Monthly Report.

Or

**THAT** Council does not receive and accept the December 2020 Waste Management Monthly Report.

#### 11.3 – Environmental Services Monthly Report – November/December 2020

Folder ID 5456

Provided by Manager, Compliance and Regulation

#### **Executive Summary**

November/December 2020 Environmental Services Monthly Report presented to Council for information and consideration.

#### Officer's Recommendation

THAT Council receives and accepts the November/December 2020 Environmental Services Monthly Report.

Or

<u>THAT</u> Council does not receive and accept the November/December 2020 Environmental Services Monthly Report.

#### 11.4 - Local Laws Monthly Report - November/December 2020

Folder ID 5977

**Provided by Manager, Compliance and Regulation** 

#### **Executive Summary**

November/December 2020 Local Laws Monthly Report presented to Council for information and consideration.

#### Officer's Recommendation

**THAT** Council receives and accepts the November/December 2020 Local Laws Monthly Report.

Or

THAT Council does not receive and accept the November/December 2020 Local Laws Monthly Report.

Item 12 – Corporate and Financial Services, Economic Development, Promotions and Development - Deputy Mayor, Cr Phil Barwick

#### 12.1 - Customer Service Monthly Report - November/December 2020

Folder ID 4755

Provided by Manager, Corporate Services

#### **Executive Summary**

November/December 2020 Customer Service Monthly Report presented to Council for information and consideration.

#### Officer's Recommendation

THAT Council receives and accepts the November/December 2020 Customer Service Monthly Report.

Or

THAT Council does not receive and accept the November/December 2020 Customer Service Monthly Report.

#### 12.2 - Corporate and Financial Services Monthly Report - December 2020

Folder ID 4755

Provided by Manager, Corporate and Financial Services

#### **Executive Summary**

December 2020 Corporate and Financial Services Monthly Report presented to Council for information and consideration.

#### Officer's Recommendation

**THAT** Council receives and accepts the December 2020 Corporate and Financial Services Monthly Report.

Or

**THAT** Council does not receive and accept the December 2020 Corporate and Financial Services Monthly Report.

#### 12.3 - Promotions and Development Monthly Report - November/December 2020

Folder ID 4650

Provided by Coordinator, Promotion and Development

#### **Executive Summary**

November/December 2020 Promotions and Development Monthly Report presented to Council for information and consideration.

#### Officer's Recommendation

**THAT** Council receives and accepts the November/December 2020 Promotions and Development Monthly Report.

Or

**THAT** Council does not receive and accept the November/December 2020 Promotions and Development Monthly Report

#### 12.4 - General rates and charges exemption for Camooweal Rural Fire Brigade

**Folder ID** 18807

Provided by Acting Director, Corporate and Financial Services

#### **Executive Summary**

Review of all rates and charges being charged to The State Of Queensland (managed by Public Safety Business Agency) also known as Camooweal Rural Fire Brigade. Concessions have been historically granted to the Camooweal Rural Fire Brigade. This report proposes for Council to review and adopt the same concessions for the entire period where the Camooweal Rural Fire Brigade remains in ownership of The State Of Queensland.

#### Officer's Recommendation

**THAT** Council approve to reinstate the exemption given to Camooweal Rural Fire Brigade in September 1991 from all general rates and charges as per Section 93 (3)(b) of the Local Government Act 2009.

Or

<u>THAT</u> Council do not approve to reinstate the exemption given to Camooweal Rural Fire Brigade in September 1991 from all general rates and charges as per *Section 93 (3)(b) of the Local Government Act 2009.* 

#### Item 13 - Executive Services - Chief Executive Officer, David Keenan

#### 13.1 – December 2020 Correspondence Report

Folder ID 4650 Provided by 5053

#### **Executive Summary**

Report outlining the Office of the Mayor and Chief Executive Officer incoming and outgoing correspondence.

#### Officer's Recommendation

THAT Council receives and accepts the December 2020 Correspondence Report.

Or

THAT Council does not receive and accept the December 2020 Correspondence Report

#### **Item 14 - General Business**

Nil

### Meeting close



# Minutes of the Ordinary Meeting Of the Mount Isa City Council Wednesday, 9 December 2020 Unconfirmed Minutes

Location: Council Chambers, 23 West Street, Mount Isa

Commenced: 12:00 pm

Attendees:

Mayor Her Worship Mayor Cr Danielle Slade (Chair)

**Councillors** Deputy Mayor Cr Phil Barwick

Cr George Fortune Cr Kim Coghlan Cr Mick Tully Cr Paul Stretton

**Executive** Mr D Keenan - Interim Chief Executive Officer

Mr P Fendley - Director Executive Services

Mr C Johnstone - Acting Director Engineering Services

Mr P Mason - Acting Director Financial and Corporate Services

Mr B Smith - Interim Director Infrastructure Services

Staff Mrs E Murray - Executive Assistant Compliance and Utilities Services

Minutes Clerk Mrs C Baxter - Senior Executive Assistant Executive Services

Apologies Cr Peta MacRae

#### Item 1 - Mayor's Welcome / Attendance and Apologies / Acknowledgement of Country

Her Worship Mayor Cr Danielle Slade opened the meeting and welcomed all those present. Mayor Cr Slade provided the meeting with an acknowledgement of country.

Moved Deputy Mayor Cr Barwick

Seconded Cr Stretton

**THAT** Council accepts the apology of Cr Peta MacRae for today's Ordinary Meeting dated 09.12.2020

VOTE CARRIED OM01/12/20

#### **Procedural Motion**

Moved Mayor Cr Slade

Seconded Cr Tully

**THAT** Council accept the following late reports:

Late 1 – Code of Conduct for Councillors V4 and Late 2 – Reimbursement of Expenses and Provision of Facilities for Mayor and Councillors V8 into Item 13 – Executive Services



AND

Late 3 – Camooweal Constituent Concerns and Late 4 – Camooweal Proposed Road Train Route into Item 14 – General Business

VOTE CARRIED OM02/12/20

#### **Item 2 - Council of Clergy Opening Prayer**

Deputy Mayor Cr Barwick opened the meeting with a prayer.

#### Item 3 - Public Forum

Nil

#### **Item 4 - Conflict of Interests**

Mayor Cr Slade declared a declarable conflict of interest in Item 15.2 - Audit and Risk Management Committee Meeting Unconfirmed Minutes – 26 November 2020 due to a report that was presented to the Audit and Risk Management Committee. Mayor Cr Slade advised her intent to leave the meeting chamber and any area set aside for the public for the duration of the discussion, debate and vote on the item.

Acting Director Engineering Services, Chris Johnstone declared a declarable conflict of interest in Item 15.2 - Audit and Risk Management Committee Meeting Unconfirmed Minutes – 26 November 2020 due to a report that was presented to the Audit and Risk Management Committee. Mr Johnstone advised his intent to leave the meeting chamber and any area set aside for the public for the duration of the discussion, debate and vote on the item.

#### **Item 5 - Presentations**

#### 5.1 - North West Queensland Breast Cancer Support

Presentation of money raised by Council Staff and Councillors as part of 'Casual for a Cause' initiative.

#### **Item 6 - Previous Council Meeting Minutes**

#### 6.1 - 25 November 2020 Ordinary Meeting Minutes

Folder ID 6435

Chair Mayor, Cr Danielle Slade

#### **Executive Summary**

Minutes of the Ordinary Meeting held 25 November 2020 presented to Council to be confirmed.

#### Officer's Recommendation

THAT the Minutes of the Ordinary Meeting held on 25 November 2020, as received, be confirmed.

Moved Cr Tully Seconded Cr Stretton

**THAT** the Minutes of the Ordinary Meeting held on 25 November 2020, as received, be confirmed.

VOTE CARRIED OM03/12/20



#### **Item 7 - Business Development and Town Planning –** *Cr George Fortune*

#### 7.1 - Material Change of Use for Two (2) Industrial Workshops

File 120143

Provided by Planning Officer, Development and Land Use.

#### **Executive Summary**

Council has received a development application for a Material Change of Use to develop 5 Engineering Road for Medium Impact Industry use. Proposed development will include two (2) industrial workshops

#### Officer's Recommendation

**THAT** Council APPROVE the Development Application for a Material Change of Use for two (2) Industrial Workshops at 5 Engineering Road, Mount Isa, subject to the following conditions:

| NUMBER   | CONDITION  | TIMING       |
|----------|--|--------------|
| PLANNING | <del>-</del>   |              |
| General  |  |              |
|          | The development shall be carried out generally in accordance with the approved documents, plans and drawings attached to this approval except where conditions of this approval dictate otherwise  | At all times |
| 1.       | For clarity, any change to the development that is not generally in accordance with the approved plans and drawings must be approved by Council pursuant to a 'change application" under Chapter 3, Part 5, Division 2, Subdivision 2 of the Planning Act 2016 |              |
| 2.       | The owner/developer shall bear the cost of all alterations necessary to public utility mains, services or installations necessitated by this approval and such works shall be to Council specifications and satisfaction                                       | At all times |
| 3.       | Any gates situated along the road boundary must open inwards onto the subject property and not outwards onto Council's road reserve/verge  | At All Times |
| 4.       | Easement B of SP242626 must remain clear of all structures/buildings   | At All times |
| Amenity  |  |              |
| 5.       | The owner/developer is responsible for ensuring the workshops are effectively sealed to protect any sensitive operations or equipment from any impacts caused by the surrounding industry uses  Reason: To protect the adjoining and surrounding uses          | As specified |
|          | from potential reverse amenity impacts.  |              |
| 6.       | The Stage 2 portion of the lot is not to be used as a laydown area prior the construction of the second workshop.  | As specified |
| 7.       | The Stage 2 portion of the lot is to be kept in tidy state and free of weeds/vermin prior the construction of the second   | As specified |



|           | workshop  |   |
|-----------|---|---|
|           | workshop  | At all times  |
| 8.        | Front fencing and front gates are to remain constructed of a fencing material that has a minimum 50% transparency   | At all times  |
| 9.        | The construction of eastern wall of the Workshop of Stage 2 is to include attenuation measures such as using fire rated materials.  | As specified  |
|           | A separate fire wall will not be considered to be acceptable.   |   |
| 10.       | Area to the west of the Workshop of Stage 1 is to be kept in clean and tidy state and free of weeds/vermin.   | At all times  |
| Landscapi | ng  |   |
|           | Owner/developer to provide updated landscaping plan to include a landscaping strip against the 'visitor' parking of Stage 2 to mirror that of Stage 1   | Within three (3)<br>months from the<br>date of this<br>approval |
| 11.       | Owner/developer to provide updated landscaping plan providing a total of 10% onsite landscaping. Where all 10% of landscaping is not provided on site, Council will permit the balance to be installed on the verge at the owner/developer's expense    |   |
| 12.       | Landscaping shall be in accordance with the Landscaping Code of the City of Mount Isa Planning Scheme 2020  | At all times  |
| 13.       | Owner/developer shall install all landscaping as per the approved landscaping plan referenced above in item 11.   | Prior to commencement of use                                    |
| 14.       | Landscaping to Stage 2 frontage (including verge where forms part of approved landscaping plan) is to be installed at the same time as landscaping for Stage 1.   | Prior to commencement of use                                    |
|           | Reason: To achieve same level of growth of landscaping across the full frontage for the whole development.  |   |
| 15.       | An automatic water irrigation system for all approved landscaping (including the verge where forms part of approved landscaping plan) shall be installed to promote sustainability and shall be maintained by the owner for the life of the development | Prior to commencement of use and ongoing for the development    |
| 16.       | The owner shall provide ongoing maintenance of the landscaping to ensure it is neat and tidy and not overgrown and/or unsightly for the life of the development   | At all times  |
| ENVIRON   | MENTAL SERVICES   |   |
| 17.       | The operator must achieve the 'general environmental duty' to mitigate any environmental harm and/or nuisance described under the <i>Environmental Protection Act 1994</i> .  | At all times  |
|           | (a) there is no discharge to land or water of contaminants that may harm the environment or create a nuisance   |   |



|     |   | Г                      |
|-----|---|------------------------|
|     | from the operation of the activity  |                        |
|     | (b) there is no discharge to air of contaminants that may harm the environment or create a nuisance from the operation of the activity  |                        |
|     | (c) noise nuisance is prevented or minimised at noise sensitive places  |                        |
|     | (d) Waste production and disposal must be minimised, and waste must be managed so it does not harm the environment or create a nuisance from the operation of the activity  |                        |
| 18. | Chemicals and other liquids such as fuels, solvents, oils, batteries and coolants must be kept within a secondary containment system that is impervious to the materials stored within it and must be managed to prevent the release of contaminants to waters or land.   | At all times           |
| 19. | All waste generated in carrying out the activity must be reused, recycled or lawfully disposed of offsite.  | At all times           |
| 20. | Construction/demolition waste – All waste generated because of the proposed development must be effectively controlled and contained entirely within the boundaries of the site before disposal. All waste is to be disposed of in accordance with the <i>Environmental Protection (Waste Management) Regulation 2000</i> . | During<br>Construction |
| 21. | The release of dust and/or particulate matter resulting from the activity must not cause environmental harm or cause environmental nuisance at any nuisance sensitive or commercial place.  | At all times           |
| 22. | Emissions, including combustion gases, released from vents or stacks must achieve sufficient dispersion to prevent environmental harm.  | At all times           |
| 23. | A contaminant must not be placed in a position where it could reasonably be expected to move or wash into a roadside gutter, stormwater drain or waters.  | At all times           |
| 24. | Stormwater contaminated by the activity must be managed to minimise or prevent any adverse impacts on the values of the receiving environment. Contaminated stormwater must be kept separate from clean stormwater.   | At all times           |
| 25. | Contaminants from the activities must not be released to land. Examples of methods that could be used to manage contaminants include:  (a) Using an impervious groundsheet to catch drips   | At all times           |
| L   | 1 (5) Sonig an importion groundshoot to outen unpo  | I                      |



|            |   | 1   |
|------------|---|---|
|            | during maintenance of vehicles. The groundsheet should be large enough to catch any spill from the vehicle or component being worked on;  (b) Using dry methods in cleaning the groundsheet;  (c) Using a waste oil collection tray during oil changes; and  (d) Collecting wastewater and other liquids from cleaning and disposing of properly  |   |
| Engineerii | ng  |   |
| General    |   |   |
| 24.        | The owner/developer shall bear the cost of all alterations necessary to public utility mains, services or installations necessitated by this approval. Such works shall be approved by Council prior to commencement and installed to Council specifications and satisfaction.  | At all times  |
| 25.        | <b>Prior to commencement of works,</b> provide with an appropriate energy supply and telecommunications infrastructure approved by, and installed in accordance with, the standards of the relevant energy regulatory authority.  | Prior to commencement of works                            |
| Waste      |   |   |
| 26.        | Prior to commencement of use, in accordance with the approved plans, provide appropriate area for the storage and collection of refuse with the following provisions:  a) Located on-site b) Not located within any required setback or landscaping areas c) Located in a position which is accessible to service vehicles on the site d) Screened from public view, by a solid fence or wall that is 1.8 meters in height, measured from ground level e) Provided on an imperviously sealed pad that drains to an approved waste disposal system f) Provided with a tap g) Large enough to accommodate at least one standard industrial refuse bin of a size appropriate to the nature and scale of the refuse generated by the us | Prior to commencement of use                              |
| Access, G  | rades, Manoeuvring, Carparks and Signs  |   |
| 28.        | Provide the following as indicated on the approved plans of layout:  a) A pavement (including associated drainage) to any new areas where motor vehicles will be driven or parked. Vehicle access and carpark areas are to have a durable, dust free surface.  b) Crossovers shall be installed at all proposed accesses to the site. All crossovers shall be designed and constructed in accordance with the IPWEAQ standard drawing RS-051 for Heavy  | Prior to commencement of use (and then to be maintained), |



|           | Duty Vehicle Crossing.   |  |
|-----------|--|--|
|           | <ul> <li>c) The internal driveways and car parks are to be<br/>designed to comply with AS/NZS 2890.1 (Off-<br/>street Car Parking).</li> </ul>   |  |
|           | <ul> <li>d) Disabled car parking shall be provided in<br/>accordance with AS 1428.1-2009.</li> </ul>   |  |
|           | <ul> <li>e) Manoeuvring on-site for all vehicles utilising the<br/>site including service and maintenance vehicles.</li> </ul>   |  |
|           | f) The internal driveways and car parks are to be<br>delineated and signed in accordance with the<br>Manual of Uniform Traffic Control Devices and<br>Austroads.   |  |
| 29.       | All vehicular activities in relation to the use of the development shall be accommodated within each site including but not limited to;  | At all times                             |
|           | <ul><li>a) All loading and unloading;</li><li>b) Any commercial vehicle servicing the site;</li><li>c) Any customers, visitors to the site</li></ul>   |  |
| Stormwate | er   |  |
| 30.       | Stormwater runoff from roof and paved areas of the development site are to be collected internally and directed to a legal point of discharge and ensure non-worsening of the existing flow regime to properties that are upstream and downstream of the site.                             | At all times                             |
| 31.       | Stormwater collection and discharge is to be in accordance with Osborn Consulting Engineers Stormwater Management Plan (Ref: MT20-0090af) dated 08.09.2020.  | At all times                             |
| Water     |  |  |
| 32,       | Prior to commencement of works, any changes to existing water service will require an 'Application for water service' to be submitted for Council approval.  | Prior to commencement of works           |
| Sewerage  |  |  |
| 33.       | Prior to commencement of works, for all new plumbing/sewerage works, submit an 'Application for plumbing, drainage and on-site sewerage work' for Council approval (including plans showing the sewer works in accordance with the Engineering Works and Services Planning Scheme Policy). | Prior to commencement of works           |
| COMPLIA   | NCE WITH CONDITIONS  |  |
| 34.       | Owner/developer is to contact Council to arrange a compliance inspection of the property to assess compliance with the Assessment Manager's Conditions of Approval and the approved plans  | Prior the commencement use of each stage |

Moved Cr Fortune Seconded Cr Stretton

**THAT** Council APPROVE the Development Application for a Material Change of Use for two (2) Industrial Workshops at 5 Engineering Road, Mount Isa, subject to the following conditions:



| NUMBER   | CONDITION  | TIMING       |
|----------|--|--------------|
| PLANNING |  |              |
| General  |  |              |
|          | The development shall be carried out generally in accordance with the approved documents, plans and drawings attached to this approval except where conditions of this approval dictate otherwise  | At all times |
| 1.       | For clarity, any change to the development that is not generally in accordance with the approved plans and drawings must be approved by Council pursuant to a 'change application" under Chapter 3, Part 5, Division 2, Subdivision 2 of the Planning Act 2016 |              |
| 2.       | The owner/developer shall bear the cost of all alterations necessary to public utility mains, services or installations necessitated by this approval and such works shall be to Council specifications and satisfaction                                       | At all times |
| 3.       | Any gates situated along the road boundary must open inwards onto the subject property and not outwards onto Council's road reserve/verge  | At All Times |
| 4.       | Easement B of SP242626 must remain clear of all structures/buildings   | At All times |
| Amenity  |  |              |
| 5.       | The owner/developer is responsible for ensuring the workshops are effectively sealed to protect any sensitive operations or equipment from any impacts caused by the surrounding industry uses   | As specified |
|          | Reason: To protect the adjoining and surrounding uses from potential reverse amenity impacts.  |              |
| 6.       | The Stage 2 portion of the lot is not to be used as a laydown area prior the construction of the second workshop.  | As specified |
| 7.       | The Stage 2 portion of the lot is to be kept in tidy state and free of weeds/vermin prior the construction of the second workshop  | As specified |
| 8.       | Front fencing and front gates are to remain constructed of a fencing material that has a minimum 50% transparency  | At all times |
| 9.       | The construction of eastern wall of the Workshop of Stage 2 is to include attenuation measures such as using fire rated materials.   | As specified |
|          | A separate fire wall will not be considered to be acceptable.  |              |
| 10.      | Area to the west of the Workshop of Stage 1 is to be kept in clean and tidy state and free of weeds/vermin.  | At all times |



| Landscaping |   |  |
|-------------|---|--|
| Σαπασυαρ    | Owner/developer to provide updated landscaping plan to include a landscaping strip against the 'visitor' parking of Stage 2 to mirror that of Stage 1   | Within three (3)<br>months from the<br>date of this<br>approval          |
| 11.         | Owner/developer to provide updated landscaping plan providing a total of 10% onsite landscaping. Where all 10% of landscaping is not provided on site, Council will permit the balance to be installed on the verge at the owner/developer's expense    |  |
| 12.         | Landscaping shall be in accordance with the Landscaping Code of the City of Mount Isa Planning Scheme 2020  | At all times   |
| 13.         | Owner/developer shall install all landscaping as per the approved landscaping plan referenced above in item 11.   | Prior to commencement of use   |
| 14.         | Landscaping to Stage 2 frontage (including verge where forms part of approved landscaping plan) is to be installed at the same time as landscaping for Stage 1.   | Prior to commencement of use   |
|             | Reason: To achieve same level of growth of landscaping across the full frontage for the whole development.  |  |
| 15.         | An automatic water irrigation system for all approved landscaping (including the verge where forms part of approved landscaping plan) shall be installed to promote sustainability and shall be maintained by the owner for the life of the development | Prior to commencement of use and ongoing for the life of the development |
| 16.         | The owner shall provide ongoing maintenance of the landscaping to ensure it is neat and tidy and not overgrown and/or unsightly for the life of the development   | At all times   |
| ENVIRON     | MENTAL SERVICES   |  |
|             | The operator must achieve the 'general environmental duty' to mitigate any environmental harm and/or nuisance described under the <i>Environmental Protection Act 1994</i> .  | At all times   |
|             | (e) there is no discharge to land or water of contaminants that may harm the environment or create a nuisance from the operation of the activity  |  |
| 17.         | (f) there is no discharge to air of contaminants that may harm the environment or create a nuisance from the operation of the activity  |  |
|             | (g) noise nuisance is prevented or minimised at noise sensitive places  |  |
|             | (h) Waste production and disposal must be minimised, and waste must be managed so it does not harm the environment or create a nuisance from the operation  |  |



|             | of the activity   |                        |
|-------------|---|------------------------|
|             | of the activity   |                        |
| 18.         | Chemicals and other liquids such as fuels, solvents, oils, batteries and coolants must be kept within a secondary containment system that is impervious to the materials stored within it and must be managed to prevent the release of contaminants to waters or land.   | At all times           |
| 19.         | All waste generated in carrying out the activity must be reused, recycled or lawfully disposed of offsite.  | At all times           |
| 20.         | Construction/demolition waste – All waste generated because of the proposed development must be effectively controlled and contained entirely within the boundaries of the site before disposal. All waste is to be disposed of in accordance with the <i>Environmental Protection (Waste Management) Regulation 2000.</i>  | During<br>Construction |
| 21.         | The release of dust and/or particulate matter resulting from the activity must not cause environmental harm or cause environmental nuisance at any nuisance sensitive or commercial place.  | At all times           |
| 22.         | Emissions, including combustion gases, released from vents or stacks must achieve sufficient dispersion to prevent environmental harm.  | At all times           |
| 23.         | A contaminant must not be placed in a position where it could reasonably be expected to move or wash into a roadside gutter, stormwater drain or waters.  | At all times           |
| 24.         | Stormwater contaminated by the activity must be managed to minimise or prevent any adverse impacts on the values of the receiving environment. Contaminated stormwater must be kept separate from clean stormwater.   | At all times           |
|             | Contaminants from the activities must not be released to land. Examples of methods that could be used to manage contaminants include:   | At all times           |
| 25.         | <ul> <li>(e) Using an impervious groundsheet to catch drips during maintenance of vehicles. The groundsheet should be large enough to catch any spill from the vehicle or component being worked on;</li> <li>(f) Using dry methods in cleaning the groundsheet;</li> <li>(g) Using a waste oil collection tray during oil changes; and</li> <li>(h) Collecting wastewater and other liquids from cleaning and disposing of properly</li> </ul> |                        |
| Engineering |   |                        |
| General     |   |                        |
| 24.         | The owner/developer shall bear the cost of all alterations  | At all times           |



|           | necessary to public utility mains, services or installations necessitated by this approval. Such works shall be approved by Council prior to commencement and installed to Council specifications and satisfaction.  |   |
|-----------|--|---|
| 25.       | <b>Prior to commencement of works,</b> provide with an appropriate energy supply and telecommunications infrastructure approved by, and installed in accordance with, the standards of the relevant energy regulatory authority.   | Prior to commencement of works                            |
| Waste     |  |   |
| 26.       | Prior to commencement of use, in accordance with the approved plans, provide appropriate area for the storage and collection of refuse with the following provisions:  h) Located on-site i) Not located within any required setback or landscaping areas j) Located in a position which is accessible to service vehicles on the site k) Screened from public view, by a solid fence or wall that is 1.8 meters in height, measured from ground level l) Provided on an imperviously sealed pad that drains to an approved waste disposal system m) Provided with a tap n) Large enough to accommodate at least one standard industrial refuse bin of a size appropriate to the nature and scale of the refuse generated by the us  | Prior to commencement of use                              |
| Access, G | rades, Manoeuvring, Carparks and Signs   | Deion to  |
| 28.       | <ul> <li>Provide the following as indicated on the approved plans of layout:</li> <li>g) A pavement (including associated drainage) to any new areas where motor vehicles will be driven or parked. Vehicle access and carpark areas are to have a durable, dust free surface.</li> <li>h) Crossovers shall be installed at all proposed accesses to the site. All crossovers shall be designed and constructed in accordance with the IPWEAQ standard drawing RS-051 for Heavy Duty Vehicle Crossing.</li> <li>i) The internal driveways and car parks are to be designed to comply with AS/NZS 2890.1 (Offstreet Car Parking).</li> <li>j) Disabled car parking shall be provided in accordance with AS 1428.1-2009.</li> <li>k) Manoeuvring on-site for all vehicles utilising the site including service and maintenance vehicles.</li> <li>l) The internal driveways and car parks are to be delineated and signed in accordance with the Manual of Uniform Traffic Control Devices and Austroads.</li> </ul> | Prior to commencement of use (and then to be maintained), |



| 29.                        | All vehicular activities in relation to the use of the development shall be accommodated within each site including but not limited to;  | At all times                             |  |
|----------------------------|--|--|--|
|                            | <ul><li>d) All loading and unloading;</li><li>e) Any commercial vehicle servicing the site;</li><li>f) Any customers, visitors to the site</li></ul>   |  |  |
| Stormwate                  | er   |  |  |
| 30.                        | Stormwater runoff from roof and paved areas of the development site are to be collected internally and directed to a legal point of discharge and ensure non-worsening of the existing flow regime to properties that are upstream and downstream of the site.                             | At all times                             |  |
| 31.                        | Stormwater collection and discharge is to be in accordance with Osborn Consulting Engineers Stormwater Management Plan (Ref: MT20-0090af) dated 08.09.2020.  | At all times                             |  |
| Water                      |  |  |  |
| 32,                        | Prior to commencement of works, any changes to existing water service will require an 'Application for water service' to be submitted for Council approval.  | Prior to commencement of works           |  |
| Sewerage                   |  |  |  |
| 33.                        | Prior to commencement of works, for all new plumbing/sewerage works, submit an 'Application for plumbing, drainage and on-site sewerage work' for Council approval (including plans showing the sewer works in accordance with the Engineering Works and Services Planning Scheme Policy). | Prior to commencement of works           |  |
| COMPLIANCE WITH CONDITIONS |  |  |  |
| 34.                        | Owner/developer is to contact Council to arrange a compliance inspection of the property to assess compliance with the Assessment Manager's Conditions of Approval and the approved plans  | Prior the commencement use of each stage |  |

VOTE CARRIED OM04/12/20

#### Item 8 - Works and Construction - Cr Mick Tully

# <u>8.1 - Walking Network Pilot Program – Draft mapping for public consultation and commencement of priority works</u>

File 133264

Provided by Technical Officer, Engineering Services

#### **Executive Summary**

Mount Isa City Council have been successful in its submission with the Department of Transport and Main Roads (TMR) for an Expression of Interest to deliver a Pilot Program to plan and deliver a walking/pedestrian network within a 2km catchment area of the CBD. Council officers and stakeholders have undertaken workshops with TMR, and therefore now in a position to proceed with priority works to consume the grant, alongside the consultation with community on the Draft Network Map covering the whole of Mount Isa.

#### Officer's Recommendation

**THAT** Council support the release of the Draft Walking Network for public consultation.



And

**THAT** Council accept the execution of the following priority works consuming the \$150,000 grant in the 2020/21 financial year in line with the Head Funding Agreement:

- a. Wayfinding signage
- b. Shade trees
- c. Pedestrian safety improvements on Isa Street (between Camooweal Street and West Street) incorporating;
  - i. Missing link in pathway (south side opposite Woolworths);
  - ii. Compliant railing/barriers where required; and
  - iii. Pedestrian crossing review with suggested removal of existing crossing near Miles Street, with the installation of two (2) alternative crossings at other locations.

Moved Cr Tully Seconded Cr Fortune

THAT Council support the release of the Draft Principle Pedestrian Network (PPN) for public consultation

AND

**THAT** Council commence construction of the following priority works consuming the \$150,000 grant in the 2020/21 financial year in line with the Head Funding Agreement under the Walking Network Pilot Program:

- a. Wayfinding signage
- b. Shade trees
- c. Pedestrian safety improvements on Isa Street (between Camooweal Street and West Street) incorporating.
  - i. Missing link in pathway (south side opposite Woolworths.
  - ii. Compliant railing/barrier where required; and
  - iii. Pedestrian crossing review with suggested removal of existing crossing near Miles Street, with the installation of two (2) alternative crossings at other locations.

NOTE: Resolution was amended to reflect the correct name of the program.

VOTE CARRIED OM05/12/20

#### Item 9 - Beautification, Parks, Gardens and Youth - Cr Kim Coghlan

Nil Reports for Consideration

Item 10 - Tourism, Events, Sport and Recreation, Library - Cr Peta MacRae

Nil Reports for Consideration

#### **Item 11 - Environmental Management** – Cr Paul Stretton

Nil Reports for Consideration



# **Item 12 - Corporate and Financial Services, Economic Development, Promotions and Development -** *Deputy Mayor, Cr Phil Barwick*

#### 12.1 - Corporate and Financial Services Monthly Report - November 2020

Folder ID 4755

Provided by A/Director, Corporate and Financial Services

#### **Executive Summary**

November 2020 Corporate and Financial Services Monthly Report presented to Council for information and consideration.

#### Officer's Recommendation

THAT Council receives and accepts the November 2020 Corporate and Financial Services Monthly Report.

Moved Deputy Mayor Cr Barwick

**Seconded** Cr Tully

THAT Council receives and accepts the November 2020 Corporate and Financial Services Monthly Report.

VOTE CARRIED OM06/12/20

#### Item 13 - Executive Services - Interim Chief Executive Officer, David Keenan

#### LATE 1 - Code of Conduct for Councillors V4

**Folder ID** 133189

Provided by Coordinator Corporate Governance, Executive Services

#### **Executive Summary**

Update and review of Code of Conduct for Councillors V4.

#### Officer's Recommendation

**THAT** Council adopt the Code of Conduct for Councillors V4.

Moved Mayor Cr Slade

Seconded Cr Tully

**THAT** Council adopt the Code of Conduct for Councillors V4.

VOTE CARRIED OM07/12/20

#### <u>LATE 2 – Reimbursement of Expenses and Provision of Facilities for Mayor and Councillors V8</u>

**Folder ID** 133189

Provided by Coordinator Corporate Governance, Executive Services

#### **Executive Summary**

The Reimbursement of Expenses and Provision of Facilities for Mayor and Councillors has been reviewed and updated for adoption by Council.

#### Officer's Recommendation

**THAT** Council adopt the Reimbursement of Expenses and Provision of Facilities for Mayor and Councillors V8 as presented.



or

**THAT** Council does not adopt the Reimbursement of Expenses and Provision of Facilities for Mayor and Councillors V8 as presented.

MovedMayor Cr SladeSecondedCr Fortune

**THAT** Council adopt the Reimbursement of Expenses and Provision of Facilities for Mayor and Councillors V8 as presented.

VOTE CARRIED OM08/12/20

#### 13.1 - Mount Isa City Council Corporate Plan 2020 - 2025

**Folder ID** 133189

**Provided by Director, Executive Services** 

#### **Executive Summary**

The Mount Isa City Council Corporate Plan 2018 - 2023 has been reviewed and updated to create the Mount Isa City Council Corporate Plan 2020 – 2025 to be adopted.

#### Officer's Recommendation

**THAT** Council adopt the Mount Isa City Council Corporate Plan 2020 – 2025 in accordance with section 165(3) of the *Local Government Regulation 2012.* 

**Moved** Deputy Mayor Cr Barwick

Seconded Cr Fortune

**THAT** Council adopt the Mount Isa City Council Corporate Plan 2020 – 2025 in accordance with section 165(3) of the *Local Government Regulation* 2012

VOTE CARRIED OM09/12/20

#### 13.2 - Civic Centre Remedial Works Update

Folder ID 4704

Provided by Director, Executive Services

#### **Executive Summary**

Urgent remediation works to the Civic Centre were identified in March 2020 as required to ensure the safety of staff and the public. The Centre was closed in early April 2020. Remedial projects were scoped, approved and budgeted in June 2020. Works are now well underway and expected to be completed by April 2021.

#### Officer's Recommendation

**THAT** Council receive and note the Civic Centre Remedial Works update.

MovedCr CoghlanSecondedCr Fortune

**THAT** Council receive and note the Civic Centre Remedial Works update.

VOTE CARRIED OM10/12/20



#### 13.3 - Establishment of 100 years Celebrations Advisory Committee

Folder ID 4579

**Provided by Director, Executive Services** 

#### **Executive Summary**

It is proposed to establish a "100 years celebrations" Advisory Committee to coordinate planning for the 2023 centenary celebrations. This is consistent with Council's earlier resolution to invite Mr Ron McCulloch to Chair such a committee. A Terms of Reference has been proposed including a mechanism for Mr McCullough and Council to populate the membership of the committee.

#### Officer's Recommendation

<u>THAT</u> Council form a "100 Years Celebrations" Advisory Committee with the Terms of Reference attached to the Officer's report.

Moved Deputy Mayor Cr Barwick

Seconded Cr Fortune

<u>THAT</u> Council form a "100 Years Celebrations" Advisory Committee with the Terms of Reference attached to the Officer's report.

VOTE CARRIED OM11/12/20

#### Item 14 General Business

#### <u>Late 3 – Camooweal Constituent Concerns</u>

Folder ID 6435

Provided by Mayor Cr Slade

Moved Mayor Cr Slade

Seconded Cr Tully

THAT Council receives and accepts the correspondence from Jessica Sullivan

VOTE CARRIED OM12/12/20

#### Late 4 - Camooweal Proposed Road Train Route

Folder ID 6435

Provided by Mayor Cr Slade

Moved Mayor Cr Slade

Seconded Cr Tully

THAT Council receives and accepts the correspondence from Russell Young

VOTE CARRIED OM13/12/20

Council Adjourned 12:38 pm Council Reconvened 12:47 pm



#### **Close of Meeting**

Moved Mayor Cr Slade

Seconded Cr Tully

**THAT** pursuant to Section 254J of the *Local Government Regulation 2012*, Council resolved that the meeting be closed to the public at 12:48pm for discussion of the following matters:

(c) "the local government's budget".

(f) "matters that may directly affect the health and safety of an individual or group of individuals".

VOTE CARRIED OM14/12/20

Mayor Cr Slade and Acting Director Engineering Services, Chris Johnstone left Council Chambers at 12:50pm and returned at 12:54pm due to a declared conflict of interest in Item 15.2, taking no part in the debate on the matter. Deputy Mayor resumed the Chair in Mayor Slade absence.

#### **Opening of Meeting**

Moved Mayor Cr Slade

Seconded Deputy Mayor Cr Barwick

**THAT** pursuant to Section 274 of the Local Government Regulation 2012, Council re-open the meeting to the public at 1:09pm

VOTE CARRIED OM15/12/20

#### Item 15 Confidential Reports

#### 15.1 - Audit and Risk Management Committee Meeting Minutes - 26 October 2020

Folder ID 4960

Provided by A/Director, Corporate and Financial Services

#### **Executive Summary**

Mount Isa City Council appointed an Audit and Risk Management and Committee whose primary objective is to assist Council in fulfilling its corporate governance role and oversight responsibilities relating to accounting and reporting practices imposed under the *Local Government Act 2009*, and other relevant legislation. The Committee approved the 26 October 2020 Audit and Risk Management Committee Meeting Minutes on 26 November 2020.

#### Officer's Recommendation

**THAT** Council receives and accepts the 26 October 2020 Audit and Risk Management Committee Meeting Minutes.

Moved Cr Fortune Seconded Cr Tully

**THAT** Council receives and accepts the 26 October 2020 Audit and Risk Management Committee Meeting Minutes.

VOTE CARRIED OM16/12/20



Mayor Cr Slade and Acting Director Engineering Services, Chris Johnstone left Council Chambers at 1:10pm due to a declared conflict of interest in Item 15.2, taking no part in the debate or decision on the matter. Deputy Mayor resumed the Chair in Mayor Slade absence.

# 15.2 – Audit and Risk Management Committee Meeting Unconfirmed Minutes – 26 November 2020 Folder ID 4960

Provided by A/Director, Corporate and Financial Services

#### **Executive Summary**

Mount Isa City Council appointed an Audit and Risk Management and Committee whose primary objective is to assist Council in fulfilling its corporate governance role and oversight responsibilities relating to accounting and reporting practices imposed under the *Local Government Act 2009*, and other relevant legislation.

#### Officer's Recommendation

<u>THAT</u> Council receives and accepts the 26 November 2020 Audit and Risk Management Committee Meeting Unconfirmed Minutes.

Moved Cr Fortune Seconded Cr Tully

<u>THAT</u> Council receives and accepts the 26 November 2020 Audit and Risk Management Committee Meeting Unconfirmed Minutes.

VOTE CARRIED OM17/12/20

Mayor Cr Slade and Acting Director Engineering Services, Chris Johnstone returned to Chambers at 1:11pm.

#### 15.3 – EOI Funding Application – Mount Isa CBD Safer Speeds Investigation

Folder ID 133277

Provided by Technical Services Officer, Engineering Services

#### **Executive Summary**

Under the Vulnerable Road User Program (VRUP), the Department of Transport and Main Roads (TMR) has made funding available for the purpose of supporting road authorities to investigate, make informed decisions on and implement lower speed limits in areas of high pedestrian and bicycle rider activity. Expressions of Interest (EOI) have been sought from any Queensland road authority to apply for funding to support projects that meet this purpose.

#### Officer's Recommendation

**THAT** Council endorse the Expression of Interest (EOI) submission for the funding of the 'Mount Isa CBD Safer Speeds Investigation' initiative under the Vulnerable Road User Program (VRUP), administered by the Department of Transport and Main Roads (TMR).

Or

<u>THAT</u> Council withdraws the Expression of Interest (EOI) submission for the funding of the 'Mount Isa CBD Safer Speeds Investigation' initiative under the Vulnerable Road User Program (VRUP), administered by the Department of Transport and Main Roads (TMR).

MovedCr CoghlanSecondedCr Tully



<u>THAT</u> Council endorse the Expression of Interest (EOI) submission for the funding of the 'Mount Isa CBD Safer Speeds Investigation' initiative under the Vulnerable Road User Program (VRUP), administered by the Department of Transport and Main Roads (TMR).

VOTE CARRIED OM18/12/20

#### 15.4 - Fire Hydraulics Compliance of Council Buildings

Folder ID 4704

Provided by Director, Executive Services

#### **Executive Summary**

Tests between March and August 2020 identified deficiencies in the required fire detection and hydraulics at a number of council buildings including Depot, Outback at Isa, Waste Management Facility (WMF) and Civic Precinct (Administration building, Library and Civic Centre). Rectifications were commissioned as the issues became known and Outback at Isa and the Depot have been compliant since end of July 2020. Designs are underway and expected by mid-December for rectification of issues at the Civic Precinct and WMF to current standards. This will likely include the installation of onsite tanks and booster pumps. It is anticipated that these will be implemented in this current financial year at a cost of approximately \$500,000 each (\$1 Million total) which is currently not budgeted and will be brought to the mid-year review.

#### Officer's Recommendation

**THAT** Council note the update on Council building fire hydraulics compliance.

Moved Cr Fortune Seconded Cr Tully

**THAT** Council note the update on Council building fire hydraulics compliance.

VOTE CARRIED OM19/12/20

There being no further business the meeting closed at 1:13pm.

Signed by the Chair of the Ordinary Meeting held on Wednesday, 27 January 2021.

Her Worship Mayor Cr Danielle Slade

Mayor of Mount Isa



# Minutes of the Special Meeting Of the Mount Isa City Council Thursday, 17 December 2020 Unconfirmed Minutes

Location: Council Chambers, 23 West Street, Mount Isa

Commenced: 9am

Attendees:

Mayor Her Worship Mayor Cr Danielle Slade (Chair)

**Councillors** Deputy Mayor Cr Phil Barwick

Cr George Fortune Cr Kim Coghlan Cr Mick Tully Cr Paul Stretton Cr Peta MacRae

Staff Mr R Tanner - Manager People and Culture

Minutes Clerk Mrs C Baxter - Senior Executive Assistant Executive Services

Apologies Nil

#### Item 1 - Mayor's Welcome / Attendance and Apologies / Acknowledgement of Country

Her Worship Mayor Cr Danielle Slade opened the meeting and welcomed all those present. Mayor Cr Slade provided the meeting with an acknowledgement of country.

Moved Mayor Cr Slade

Seconded Cr Tully

<u>THAT</u> in accordance with Section 277 of the *Local Government Regulation 2012*, the following participants will be taking part in this meeting via teleconference and will be noted as in attendance:

Deputy Mayor Phil Barwick Cr George Fortune

VOTE CARRIED SM01/12/20

#### **Item 2 - Conflict of Interests**

Nil

#### **Close of Meeting**

Moved Mayor Cr Slade Seconded Cr Tully



**THAT** pursuant to Section 254J of the *Local Government Regulation 2012*, Council resolve that the meeting be closed to the public at 9:04am for discussion of the following matters:

(a) "the appointment, discipline or dismissal of the Chief Executive Officer".

VOTE CARRIED SM02/12/20

#### **Opening of Meeting**

MovedMayor Cr SladeSecondedCr Stretton

**THAT** pursuant to Section 254J of the *Local Government Regulation 2012*, Council resolve to re-open the meeting to the public at 9:15am.

VOTE CARRIED SM03/12/20

#### Item 3 Confidential Reports

#### 3.1 - Appointment of Chief Executive Officer

Folder ID 5524

Provided by Manager, People and Culture

#### **Executive Summary**

Persuant to Section 194(1) of the *Local Government Act 2009* a local government must appoint a qualifed person to be its Chief Executive Officer.

#### Officer's Recommendation

**THAT** Council appoint Mr David Keenan as the Chief Executive Officer of the Mount Isa City Council effective immediately for a four-year tenure to December 2024.

O

**THAT** Council return to the market and advertise the position.

Moved Cr Tully Seconded Cr MacRae

**THAT** Council appoint Mr David Keenan as the Chief Executive Officer of the Mount Isa City Council effective immediately for a four-year tenure to December 2024.

VOTE CARRIED SM04/12/20

#### There being no further business the meeting closed at 9:19am

Signed by the Chair of the Ordinary Meeting held on Wednesday, 27 January 2021.

Her Worship Mayor Cr Danielle Slade Mayor of Mount Isa



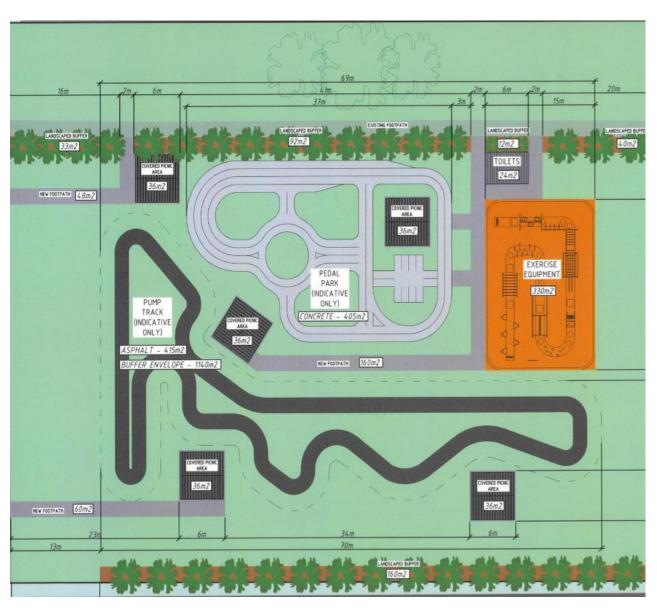
### **ITEM 7.1**

# Compliance & Utilities Services

### **Development and Land Use Section**

# Quarterly Report

Quarter 2, October 2020 - December 2020



Landscaping/Site Plan for DA P07-20 - Gallipoli Park

Submitted by: Manager Development & Land Use

Folder ID: 42235

File: Administrative / Reporting

## DEVELOPMENT & LAND USE





#### **Table of Contents**

| 1.   | EXECUTIVE SUMMARY  | 3  |
|------|--|----|
| 1.1  | Development Applications                                       | 3  |
| 1.2  | Building Applications  | 3  |
| 1.3  | Property Searches  | 3  |
| 1.4  | Land Use / Tenure  | 3  |
| 2.   | DEVELOPMENT APPLICATIONS                                       | 4  |
| 2.1  | Applications Received  | 4  |
| 2.2  | Applications Approved  | 6  |
| 2.3  | Applications Currently in Progress                             | 7  |
| 2.4  | 5 Financial Year - Data Comparison                             | 7  |
| 2.5  | Applications Appealed  | 8  |
| 3.   | COMPLIANCE ASSESSMENTS UNDERTAKEN                              | 8  |
| 3.1  | Development Permit Compliance Assessments                      | 8  |
| 4.   | REQUESTS TO NEGOTIATE / CHANGE DEVELOPMENT PERMITS             | 8  |
| 4.1  | Negotiate / Change Requests Received                           | 8  |
| 5.   | INFRASTRUCTURE CHARGES   | 9  |
| 5.1  | Infrastructure Charges Levied                                  | 9  |
| 6.   | BOUNDARY CLEARANCE DISPENSATIONS                               | 9  |
| 6.1  | Boundary Clearance Dispensations Received / Approved           | 9  |
| 6.2  | 5 Financial Year - Data Comparison                             | 10 |
| 7.   | ADVERTISING SIGNAGE  | 10 |
| 7.1  | Advertising Signs Received, Approved & Fees                    | 10 |
| 8.   | BUILDING   | 11 |
| 8.1  | Building Applications Approved                                 | 11 |
| 8.2  | Building Permit Summary  | 11 |
| 8.3  | Value of Building Works Approved                               |    |
| 8.4  | Building Lodgement Fees Received                               |    |
| 9.   | RESIDENTIAL SERVICES ACCREDITATION                             |    |
| 9.1  | Residential Services Accreditation Approvals / Refusals Issued | 12 |
| 10.  | PROPERTY SEARCH REQUESTS                                       |    |
| 10.1 | Property Search Requests Received                              |    |
| 10.2 | 5 Financial Year - Data Comparison                             |    |
| 11.  | REGULATION   | 15 |
| 11.1 | Non-Compliance Notices Issued & Resolved                       |    |
| 11.2 | Regulatory Update  |    |
| 12.  | LAND USE / TENURE  | 16 |
| 12.1 | Council Trustee Leases   | 16 |
| 12.2 | Council Reserve Fees   | 17 |
| 13.  | CUSTOMER REQUESTS  | 18 |
| 13.1 | Customer Requests Received and Completed                       | 18 |
| 14.  | PROJECTS   |    |
| 14.1 | Redevelopment of 35 & 37 Miles Street, Mount Isa               |    |
| 15.  | LEGISLATIVE REVIEWS / INFORMATION                              |    |
| 15.1 | Legislation currently open for public comment                  |    |
| 15.2 | Legislation Amendments   |    |
| 15.3 | State Government Planning Information & Updates                |    |
|      | · ·  |    |

### DEVELOPMENT & LAND USE





#### 1. EXECUTIVE SUMMARY

The second quarter of the current financial year saw the continuation of the COVID-19 social distancing rules still being in effect.

#### 1.1 Development Applications

During the second quarter Council received 5 development applications and approved 2 development applications.

This is an **increase** from the previous quarter (being 3), and an **increase** compared to the same quarter in the last financial year (being 3).

Council received 3 boundary clearance dispensation applications and approved 6 applications during the quarter. This is a decrease from the same quarter last financial year (being 8).

#### 1.2 Building Applications

A total of 51 Notice of Engagements were received by Council during the quarter.

A total of 50 building approvals were issued by private building certifiers this quarter. This is an **increase** compared to the previous quarter (being 27), and an **increase** compared to the same quarter in the previous financial year (being 11).

Of the 50 building approvals, there was a total of 37 structures for which building permits were issued.

The total value of building works approved for the Mount Isa Local Government area for the quarter was \$1.55M which is a decrease of \$0.82M compared to the same quarter last financial year.

NOTE: the building figures may differ from the previous quarter's report, due to Council not receiving documentation from Private Certification firms until after the finalisation of the report.

### 1.3 Property Searches

Council received a total of 104 property search requests for the quarter. This is an increase compared to the last quarter (being 78) and an increase compared to the same quarter last financial year (being 46).

Of the 104 requests, 94 were for residential properties and 10 were for commercial properties.

#### 1.4 Land Use / Tenure

A total of 9 trustee land tenure agreements were finalised and a total of 6 trustee land tenure agreements were surrendered over Council trust land during the quarter.

A total of 1 liquor licence was endorsed during the quarter.

Council received a total of 2 State applications and a total of 6 survey plan were endorsed by Council.

A total of 2 Reserves were dedicated to Council's Trusteeship.

A total of 2 Council Reserves were released for tender and 1 tender was sought for fencing of a Reserve.

During Q2, 2020-2021 Financial Year, Council received a total of just under \$106.6k paid in Reserve fees.





#### **DEVELOPMENT APPLICATIONS** 2.

#### **Applications Received** 2.1

Application received financial year to date:

| • •                 | •        |             |
|---------------------|----------|-------------|
|                     | Quantity | Value       |
| Q1                  | 3        | \$17,961.75 |
| Q2                  | 5        | \$15,780.00 |
| Q3                  | 0        | \$0.00      |
| Q4                  | 0        | \$0.00      |
| Year to date total: | 8        | \$33,741.75 |

#### 5 Engineering Road (Planning Officer, Jason Newell) P04-20



| APPROVAL SOUGHT         | Material Change of Use  |
|-------------------------|---|
| DEVELOPMENT DESCRIPTION | Medium Impact Industry  |
| PROPOSAL                | Commercial Airconditioning, Electrical and Refrigeration Business & Separate Unknown Industrial Tenancy |
| DATE RECEIVED           | 1 October 2020  |

#### **APPLICATION STATUS**

Application received and approved within

the quarter.

Application Completion: 100%

#### P05-20 37 Old Mica Creek Road (Planning Officer, Jason Newell)

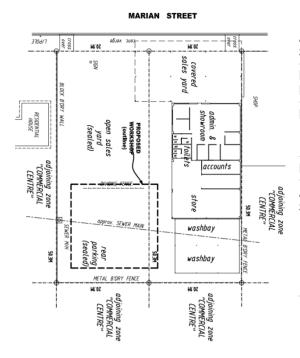


| APPROVAL<br>SOUGHT         | Material Change of Use  |
|----------------------------|---|
| DEVELOPMENT<br>DESCRIPTION | Crematorium   |
| PROPOSAL                   | Pet Crematorium (Incinerator)   |
| DATE RECEIVED              | 2 October 2020  |
| APPLICATION<br>STATUS      | Application received within the quarter. Applicant issued Notice of compliance with public notification requirements to Council on 14 December 2020.  Application Completion: 80% |



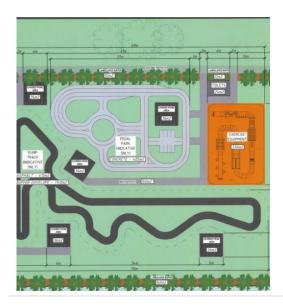


## P06-20 40-42 Marian Street (Planning Officer, Jason Newell)



| APPROVAL<br>SOUGHT      | Material Change of Use  |
|-------------------------|---|
| DEVELOPMENT DESCRIPTION | Motor Vehicle Repair Workshop   |
| PROPOSAL                | Six (6) Bay Vehicle Workshop with<br>Ancillary Spare Parts Storage, Wash-<br>Bays and Administrative Office                               |
|                         |   |
| DATE RECEIVED           | 4 November 2020   |
| APPLICATION<br>STATUS   | Application received within the quarter. Council issued request for further information on 3 December 2020.  Application Completion – 50% |

## P07-20 Gallipoli Park Recreation Facility (Planning Officer, Jason Newell)




| APPROVAL SOUGHT         | Material Change of Use   |
|-------------------------|--|
| DEVELOPMENT DESCRIPTION | Community Recreational Facility  |
| PROPOSAL                | Construction/Installation of a Pump Track,<br>Exercise Equipment, Toilet Block and<br>Covered Picnic Areas |
| DATE RECEIVED           | 3 November 2020  |
| APPLICATION<br>STATUS   | Application received and approved within the quarter.  Application Completion: 100%                        |





## P08-20 18 Marian Street (Cadet Planning Officer, Connor Ahnfeldt)



| APPROVAL<br>SOUGHT      | Material Change of Use |
|-------------------------|------------------------|
| DEVELOPMENT DESCRIPTION | Warehouse              |
| PROPOSAL                | Self-Storage Units     |
| DATE RECEIVED           | 6 November 2020        |

APPLICATION STATUS

Application received within the quarter.

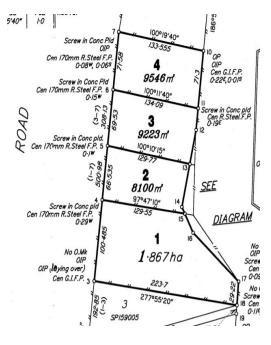
Application currently within Public Notification Period.

Application Completion: 60%

## 2.2 Applications Approved

|                     | Quantity |
|---------------------|----------|
| Q1                  | 2        |
| Q2                  | 3        |
| Q3                  | 0        |
| Q4                  | 0        |
| Year to date total: | 5        |

## P03-20 23-35 Northridge Road (Planning Officer, Jason Newell)



| APPROVAL<br>SOUGHT         | Material Change of Use and Reconfiguration of a Lot (1 into 4) with associated Operational Works  |
|----------------------------|---|
| DEVELOPMENT<br>DESCRIPTION | Medium Impact Industry, Transport Depot and Caretaker's Accommodation & Reconfiguration of a Lot (1 Lot into 4 Lots) and associated Operational Works |
| PROPOSAL                   | Two (2) Heavy Vehicle Repair Workshops, and a Transport Depot with ancillary Caretaker's Accommodation & Four (4) Lot Industrial Subdivision          |
| DATE RECEIVED              | 17 August 2020  |
| APPLICATION<br>STATUS      | Application received within the quarter. Council awaiting applicant to begin Public Notification Period.  Application Completion – 100%               |





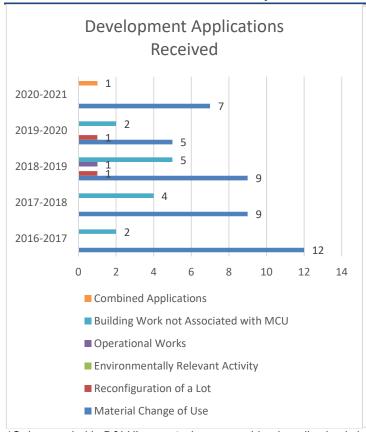
## 2.3 Applications Still in Progress

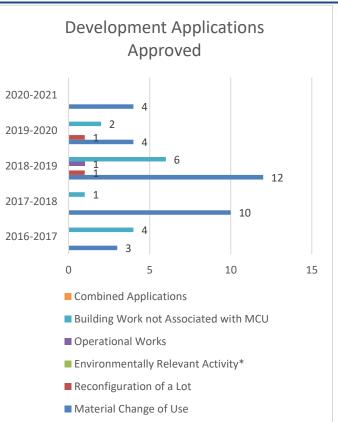
## P02-19 202-214 Barkly Highway (Planning Officer, Jason Newell)



| APPROVAL<br>SOUGHT      | Material Change of Use   |
|-------------------------|--|
| DEVELOPMENT DESCRIPTION | Intensive Animal Husbandry for 'Cattle Feedlot' & Metal Cable Industry   |
| PROPOSAL                | Material Change of Use for Intensification of existing Cattle yards (Intensive Animal Husbandry - 'Cattle Feedlot') and Metal Cable Operation (Industry) |
| DATE RECEIVED           | 3 October 2019   |
| APPLICATION<br>STATUS   | Application completion 75%  Applicant has extended Decision Making Period; paused with SARA.   |

## 2.4 5 Financial Year - Data Comparison






<sup>\*</sup>Only recorded in D&LU's report where a combined application is lodged; otherwise refer to Environmental Health reports.







## 2.5 Applications Appealed

Summary of Development Permits Appealed, 2020-2021 Financial Year:

|                     | Quantity |
|---------------------|----------|
| Q1                  | 0        |
| Q2                  | 0        |
| Q3                  | 0        |
| Q4                  | 0        |
| Year to date total: | 0        |

## 3. COMPLIANCE ASSESSMENTS UNDERTAKEN

## 3.1 Development Permit Compliance Assessments

|                     | Received | Assessed | Fees Received |
|---------------------|----------|----------|---------------|
| Q1                  | 2        | 1        | \$1,210.00    |
| Q2                  | 0        | 1        | \$0.00        |
| Q3                  | 0        | 0        | \$0.00        |
| Q4                  | 0        | 0        | \$0.00        |
| Year to date total: | 2        | 2        | \$1,210.00    |

## 4. REQUESTS TO NEGOTIATE / CHANGE DEVELOPMENT PERMITS

## 4.1 Negotiate / Change Requests Received

During this quarter of 2020-2021, the following Request to Negotiate Conditions or Change Requests were received / approved:

|                     | Received | Approved | Fees Received |
|---------------------|----------|----------|---------------|
| Q1                  | 3        | 1        | \$3,270.00    |
| Q2                  | 1        | 2        | \$485.00      |
| Q3                  | 0        | 0        | \$0.00        |
| Q4                  | 0        | 0        | \$0.00        |
| Year to date total: | 4        | 3        | \$3,755.00    |

<sup>\*</sup>No fees apply for a Request to Negotiate Development Permit Conditions.

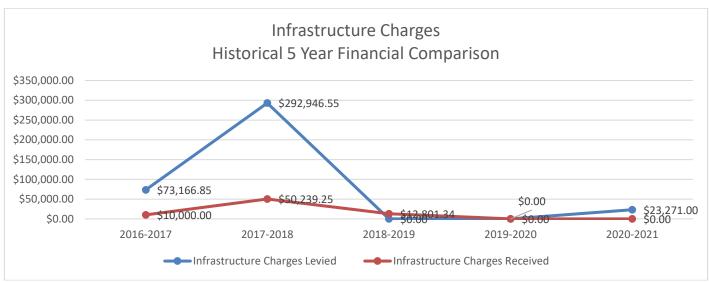




### 5. INFRASTRUCTURE CHARGES

## 5.1 Infrastructure Charges Levied

Infrastructure charges are levied as part of the development assessment process to contribute to the provision of essential trunk infrastructure. Trunk infrastructure is Council's main infrastructure networks such as water, sewer, stormwater mains and roads and community infrastructure.



Infrastructure charges generally become payable by developers at the commencement of the approved use.

Note: Infrastructure Charges were not levied between 2018 - 2020 due to the Local Government Infrastructure Plan (LGIP) had not been adopted.

#### 6. BOUNDARY CLEARANCE DISPENSATIONS

#### 6.1 Boundary Clearance Dispensations Received / Approved

Boundary relaxation applications are regulated by the City of Mount Isa Planning Scheme provisions.

Summary of Applications received, approved and fees received for 2020-2021 Financial Year:

|                     | Received | Approved | Fees Received |
|---------------------|----------|----------|---------------|
| Q1                  | 11       | 4        | \$3,815.00    |
| Q2                  | 3        | 6        | \$1,270.00    |
| Q3                  | 0        | 0        | \$0.00        |
| Q4                  | 0        | 0        | \$0.00        |
| Year to date total: | 14       | 10       | \$5,085.00    |

The structures approved during the applicable quarter consisted of the following (please note, a singular approval may include multiple structures):

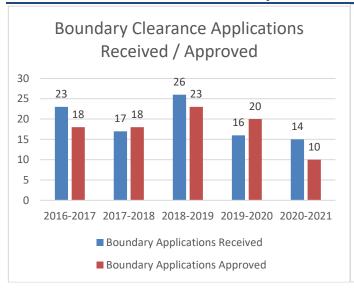
- 3 Applications approved for Sheds;
- 2 Applications approved for Carports;
- · 2 Applications approved for Decks and
- 1 Application approved for a Detached Dwelling.


## **Development & Advertising**





## 6.2 5 Financial Year - Data Comparison





## 7. ADVERTISING SIGNAGE

## 7.1 Advertising Signs Received, Approved & Fees

Advertising devices erected within the Mount Isa Local Government Area are regulated by Council's Local Laws and different advertising applications are processed by different sections throughout Council. The Development & Land Use section assess all advertising devices with the <u>exception</u> of CBD banners, sandwich boards and election signage. Therefore, only the applications assessed and processed by Development & Land Use section are recorded in this report.

Summary of Applications approved, and fees received for 2020-2021 Financial Year:

| Quarter   | Advertiser | Location             | Received | Approved | Fees       |
|-----------|------------|----------------------|----------|----------|------------|
| Q1        | McDonald's | 18-20 Simpson Street | 1        | 0        | \$1,385.00 |
| Q2        | 0          | 0                    | 0        | 0        | \$0.00     |
| Q3        | 0          | 0                    | 0        | 0        | \$0.00     |
| Q4        | 0          | 0                    | 0        | 0        | \$0.00     |
| YTD total | -          | -                    | 1        | _        | \$1.385.00 |

<sup>\*</sup>Please note – CBD banners, sandwich boards and election signage are not processed by the Development & Land Use section and therefore are not included in this report.





#### **BUILDING** 8.

#### 8.1 **Building Applications Approved**

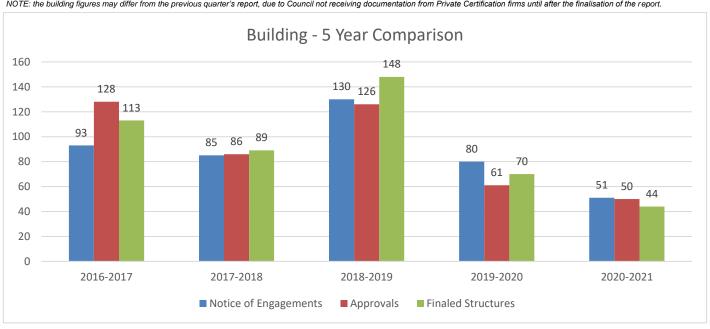
The below Class of Buildings / Structures is set out as per the Building Code of Australia. This information describes the type of building each building class represents. Note: A singular building approval may include multiple structures.

|           |    | No. of Approvals Received during the quarter   |
|-----------|----|--|
| Class 1a  | 5  | A single dwelling being a detached house, or one of a group of two or more attached dwellings, each being a building, separated by a fire resisting wall, including a row house, terrace house, town house or villa unit.  |
| Class 1b  | -  | A boarding house, guest house, hostel or the like with a total area of all floors not exceeding 300m2, and where not more than 12 people reside, and is not located above or below another dwelling or another Class of building other than a private garage.                          |
| Class 2   | -  | A building containing 2 or more sole-occupancy units each being a separate dwelling.   |
| Class 3   | -  | A residential building, other than a Class 1 or 2 building, which is a common place of long term or transient living for a number of unrelated persons. Example: boarding-house, hostel, backpacker's accommodation or residential part of a hotel, motel, school or detention centre. |
| Class 4   | 1  | A dwelling in a building that is Class 5, 6, 7, 8 or 9 if it is the only dwelling in the building.   |
| Class 5   | 2  | An office building used for professional or commercial purposes, excluding buildings of Class 6, 7, 8 or 9.  |
| Class 6   | 1  | A shop or other building for the sale of goods by retail or the supply of services direct to the public. Example: café, restaurant, kiosk, hairdressers, showroom or service station.  |
| Class 7a  | -  | A building which is a car park.  |
| Class 7b  | 1  | A building which is for storage or display of goods or produce for sale by wholesale.  |
| Class 8   | 3  | A laboratory, or a building in which a handicraft or process for the production, assembling, altering, repairing, packing, finishing or cleaning of goods or produce is carried on for trade, sale or gain.  |
| Class 9a  | -  | (A building of a public nature) A health care building, including those parts of the building set aside as a laboratory.   |
| Class 9b  | 3  | (A building of a public nature) An assembly building, including a trade workshop, laboratory or the like, in a primary or secondary school, but excluding any other parts of the building that are of another class.   |
| Class 9c  | -  | (A building of a public nature) An aged care building.   |
| Class 10a | 14 | (A non-habitable building or structure) (A private garage, carport, shed or the like.  |
| Class 10b | 7  | (A non-habitable building or structure) A structure being a fence, mast, antenna, retaining or free-standing wall, swimming pool or the like.  |
| Class 10c | -  | (A non-habitable building or structure) A private bushfire shelter.  |
| Total     | 37 |  |

## **Building Permit Summary**

The below graph indicates the past 5 financial years of the number of Notice of Engagements received, Approvals issued, and Building Permits finalised (both Council and Private Certifiers) for comparison purposes. It is important to note the current financial year only shows the number of quarter(s) to date.

NOTE: the building figures may differ from the previous quarter's report, due to Council not receiving documentation from Private Certification firms until after the finalisation of the report.

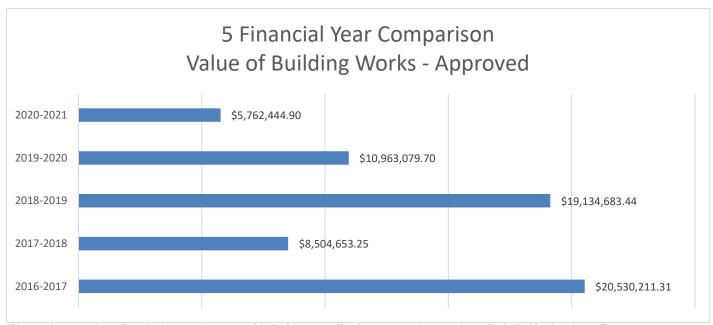






## 8.3 Value of Building Works Approved

The below graph depicts the value of building works for the current quarter and past financial years. This information is obtained from lodged building documentation provided by private building certifiers.



<sup>\*</sup>Note, where a value of works has not been provided with an application, a value has not been included in the above figures.

Additionally, please note that each month Council is required to provide building information to the Australian Bureau of Statistics.

## 8.4 Building Lodgement Fees Received

As required by legislation, private building certifiers must lodge building documentation with the local government in which the building works is being carried out and Council applies a lodgement fee payable by the private certifier.

During this quarter of 2020-2021, the following Building Lodgement fees were received:

|                     | Fees Received |
|---------------------|---------------|
| Q1                  | \$3,260.00    |
| Q2                  | \$6,170.00    |
| Q3                  | -             |
| Q4                  | -             |
| Year to date total: | \$9,430.00    |

#### 9. RESIDENTIAL SERVICES ACCREDITATION

## 9.1 Residential Services Accreditation Approvals / Refusals Issued

As per section 29 of the *Residential Services (Accreditation) Act 2002*, Council is required to review the property and ensure the premises seeking approval complies with Council's criteria, being the prescribed building requirements for the area.

The frequency each Residential Services Accredited Facility must obtain local government approval depends on the facility provider level, generally Mount Isa has Level 1 facilities which require inspection every three (3) years.

Summary of applications received, approved and fees received for this quarter of 2020-2021 Financial Year:

|                     | Received | Approved | Fees Received |
|---------------------|----------|----------|---------------|
| Q1                  | 1        | 0        | \$975.00      |
| Q2                  | 0        | 0        | \$0.00        |
| Q3                  | 0        | 0        | \$0.00        |
| Q4                  | 0        | 0        | \$0.00        |
| Year to date total: | 1        | 0        | \$975.00      |





## 10. PROPERTY SEARCH REQUESTS

## 10.1 Property Search Requests Received

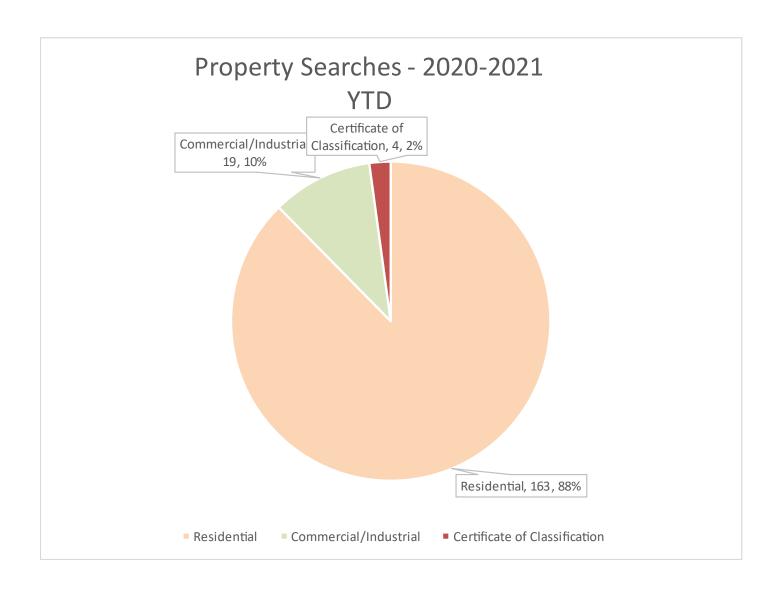
The number of property search requests may provide a general indication of the number of properties being transferred. However, it is important to note that not all property search requests are received from potential purchasers.

Summary of searches received, and fees received for 2020-2021 Financial Year:

|           | No. of Property<br>Search Requests<br>Received<br>RESIDENTIAL | No. of Property Search<br>Requests Received<br>COMMERCIAL | No. of Certificates of<br>Classification<br>Searches Received<br>(Commercial) | Fees Received |
|-----------|---|---|---|---------------|
| Q1        | 69  | 9   | 1   | \$38,278.00   |
| Q2        | 94  | 10  | 3   | \$47,265.00   |
| Q3        | 0   | 0   | 0   | \$0.00        |
| Q4        | 0   | 0   | 0   | \$0.00        |
| Total YTD | 163   | 19  | 4   | \$85,543.00   |

#### Note:


- 1. Development and Land Use section do not undertake Rates Searches.
- 2. All Property Search data is based on the application received date for the purposes of consistency (not when the search was issued).








## 10.2 5 Financial Year - Data Comparison





Note: Development & Land Use section commenced undertaking property searches in February/March 2016, therefore data is available only during this period (no prior records available).



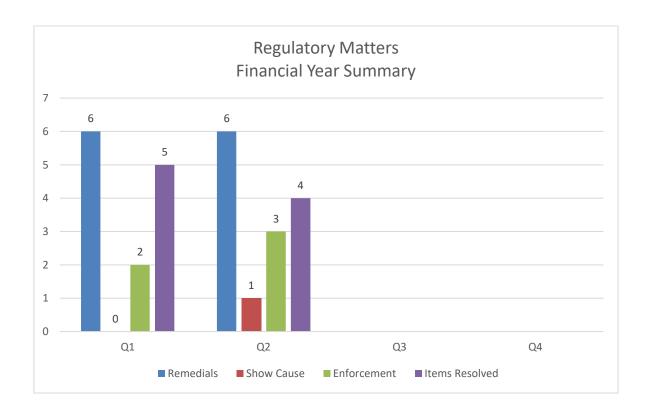


## 11. REGULATION

## 11.1 Non-Compliance Notices Issued & Resolved

Summary of Notices issued, and quantity of matters resolved for 2020-2021 Financial Year:

|                     | Remedials | Show Cause | Enforcement | Items Resolved |
|---------------------|-----------|------------|-------------|----------------|
| Q1                  | 6         | 0          | 2           | 5              |
| Q2                  | 6         | 1          | 3           | 4              |
| Q3                  | 0         | 0          | 0           | 0              |
| Q4                  | 0         | 0          | 0           | 0              |
| Year to date total: | 12        | 1          | 5           | 9              |



## 11.2 Regulatory Update

In addition to the above, Development & Land Use section has been actively arranging for final inspections to be carried out on outstanding Council issued building permits in order to finalise these building permits.



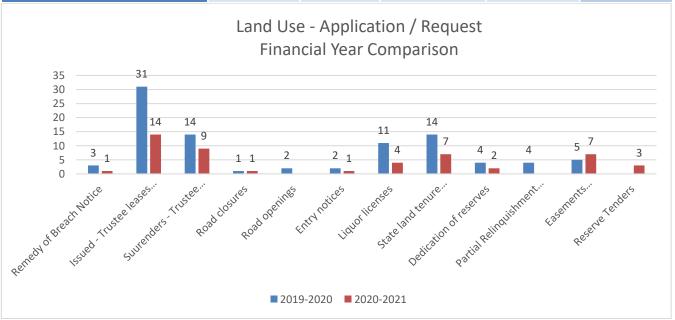


## 12. LAND USE / TENURE

## 12.1 Council Trustee Leases

Council received / finalised the following applications / requests for 2020-2021 Financial Year:

| Item  | Q1 | Q2 | Q3 | Q4 | YTD |
|---|----|----|----|----|-----|
| Remedy of Breach Notice                           | 1  | 0  |    |    | 1   |
| Trustee leases / licenses /<br>permits issued     | 5  | 9  |    |    | 14  |
| Trustee leases / licenses /<br>permits surrenders | 3  | 6  |    |    | 9   |
| Road closures                                     | 0  | 1  |    |    | 1   |
| Road openings                                     | 0  | 0  |    |    | 0   |
| Entry notices                                     | 1  | 0  |    |    | 1   |
| Liquor licenses                                   | 3  | 1  |    |    | 4   |
| State land tenure applications                    | 5  | 2  |    |    | 7   |
| Dedication of reserves                            | 0  | 2  |    |    | 2   |
| Partial Relinquishment of a<br>Reserve            | 0  | 0  |    |    | 0   |
| Easements Documents/<br>Survey Plans              | 1  | 6  |    |    | 7   |
| Reserve Tenders                                   | 0  | 3  |    |    | 3   |







#### 12.2 Council Reserve Fees

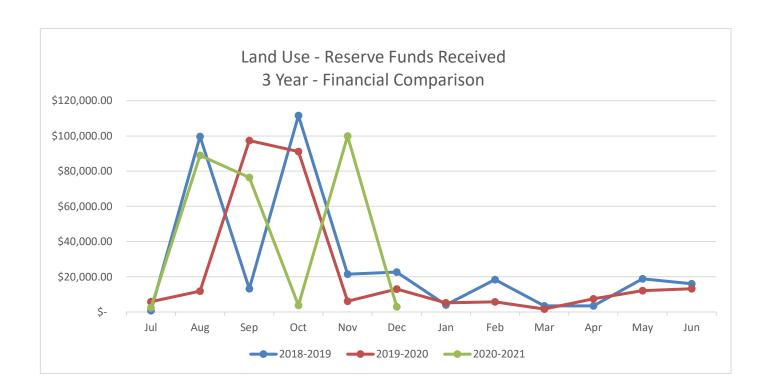
Mount Isa local government area consists of a vast variety of land tenure arrangements. Council is required to ensure that each parcel is utilised to its best potential to maximise community benefit by providing opportunities and allocate areas for people to participate in sports, recreation, cultural and community activities.

Reserve land (collectively referred to as trust land) is land owned by the State of Queensland under the control of Council as Trustee, such as community purpose, open space (park), sporting, recreation, and grazing reserves.

During this quarter of 2020-2021 Financial Year Council received \$106,618.83 of Reserve fees paid. The breakdown is as follows:

| Quarter Summary             |  |  |  |
|-----------------------------|--|--|--|
| Month Amount Paid           |  |  |  |
| October \$ 3,751.10         |  |  |  |
| November \$ 99,972.69       |  |  |  |
| <b>December</b> \$ 2,895.04 |  |  |  |
| Total \$ 106,618.83         |  |  |  |

| Financial Year Summary |               |  |  |
|------------------------|---------------|--|--|
| Quarter Amount Paid    |               |  |  |
| Q1                     | \$ 167,705.61 |  |  |
| Q2 \$ 106,618.83       |               |  |  |
| Q3                     |               |  |  |
| Q4                     |               |  |  |
| Total YTD              | \$ 274,324.44 |  |  |







## 13. CUSTOMER REQUESTS

## 13.1 Customer Requests Received and Completed

Council received / finalised the following customer requests for 2020-2021 Financial Year:

|                     | Received | Completed |
|---------------------|----------|-----------|
| Q1                  | 84       | 51        |
| Q2                  | 58       | 58        |
| Q3                  | 0        | 0         |
| Q4                  | 0        | 0         |
| Year to date total: | 142      | 109       |



## 14. PROJECTS

## 14.1 Redevelopment of 35 & 37 Miles Street, Mount Isa

| Current Status: | Town Planning officers currently preparing concept plan for 35 & 37 Miles Street (former Harvey Norman site) for Council consideration. |
|-----------------|---|
| Completion:     | 90%   |





## 15. LEGISLATIVE REVIEWS / INFORMATION

### 15.1 Legislation currently open for public comment

#### **Building Confidence Report** (BCR)

#### **Background**

In 2017, Building Ministers commissioned an independent expert examination of the compliance and enforcement problems in Australia's building and construction regulatory systems affecting the implementation of the NCC.

The resulting BCR, prepared by Professor Peter Shergold AC and Ms Bronwyn Weir, made 24 recommendations to improve the effectiveness of compliance and enforcement systems in the building and construction industry across Australia.

Building Ministers supported the report's findings, and in March 2019 agreed to an Implementation Plan. For further information on Building Ministers' decision process and meeting outcomes, please visit the Building Ministers' meeting webpage .

#### The BCR Implementation Team

The Team, which is operating under the ABCB, develops and coordinates the responses to the BCR recommendations, in consultation with industry and governments. The responses can be broadly categorised as either NCC amendments, model provisions, non-regulatory tools, educational programs or model guidance for states and territories to consider developing and drawing upon in their respective regulatory context.

In November 2020, Building Ministers acknowledged the impact of COVID-19 on the building industry and noted the importance of maintaining momentum on the BCR reforms. Building Ministers directed the Team to deliver recommendations 1, 2, 9, 11, and 13-18 by June 2021, with the remaining BCR recommendations to be finalised by December 2021. The National Framework is being updated to reflect Minister's decisions.

The recommendations of the Team are considered by the Building Ministers, while adoption of the National Framework outputs and ultimate implementation of the BCR remains the responsibility of the state and territory governments.

#### **Ongoing consultation**

The Team is consulting extensively with industry and governments to develop responses that are practicable and implementable. This is being done through both targeted and public consultation and through feedback from Building Ministers.

| Consultation  | BCR recommendation | Consultation Dates             |
|---|--------------------|--------------------------------|
| Discussion paper: Independent Third Party Review - A response to the Building Confidence Report 2 | 17                 | OPEN- 7 Dec 2020 – 28 Feb 2021 |
| Discussion paper: Mandatory Inspections - A response to the Building Confidence Report &          | 18                 | OPEN-7 Dec 2020 – 28 Feb 2021  |
| Discussion paper: Building Design Acceptance - A response to the Building Confidence Report &     | 13 - 16            | OPEN-16 Nov 2020 - 28 Feb 2021 |
| Discussion paper: Auditing and Compliance Publication Framework 🗗 🖸                               | 7                  | OPEN- 9 Nov 2020 - 31 Jan 2021 |

#### Discussion paper: Auditing and Compliance Publication Framework

 Recommendation 7: That each jurisdiction makes public its audit strategy for regulatory oversight of the construction of commercial buildings, with annual reporting on audit findings and outcomes.

Comments close on Sunday, 31 January 2021.

#### Discussion paper: Building Design Acceptance

Recommendations 13-16 of the BCR cover the process of design documentation, including the development and documentation of Performance Solutions and variations to approved documentation. The relevant recommendations specifically state:

 Recommendation 13: That each jurisdiction requires building approval documentation to be prepared by appropriate categories of registered practitioners, demonstrating that the proposed building complies with the NCC.

## **New Legislation & Projects**





o Recommendation 14: That each jurisdiction sets out the information which must be included in Performance

Solutions, specifying in occupancy permits the circumstances in which Performance

Solutions have been used and for what purpose.

o Recommendation 15: That each jurisdiction provides a transparent and robust process for the approval of

Performance Solutions for constructed building work.

Recommendation 16: That each jurisdiction provides for a building compliance process which incorporates clear

obligations for the approval of amended documentation by the appointed building surveyor

throughout a project.

Responses to questions on the discussion paper are invited until Sunday, 28 February 2021.

#### **Discussion paper: Independent Third-Party Review**

The BCR Implementation Team has developed a discussion paper outlining a draft model process for independent third party review in response to Recommendation 17 of the BCR.

o **Recommendation 17:** That each jurisdiction requires genuine independent third party review for specified components of designs and/or certain types of buildings.

This model has proportionate actions tied to building complexity (risk) and uses the definition of complex buildings, which has been redefined following an extensive consultation process and supported by Building Ministers for inclusion in the NCC2022 Public Comment Draft. This model acts as a means of improving building outcomes through greater NCC compliance.

It is expected that independent third party review would assist in ensuring designs are independently reviewed where the statutory building surveyor does not hold the necessary skills and experience for checking a component(s) of the design. The process would ensure design issues are identified and rectified earlier in the process, resulting in enhanced public confidence in the building industry.

Comments on the discussion paper are open until Sunday, 28 February 2021.

#### **Discussion paper: Mandatory Inspections**

The BCR Implementation Team has developed a discussion paper for mandatory inspections in response to BCR Recommendation 18:

 Recommendation 18: That each jurisdiction requires mandatory on-site inspections of building work at identified notification stages.

The discussion paper covers:

- The process for conducting minimum mandatory inspections;
- Scope of minimum mandatory inspections including notification stages (timing), frequency and extend (percentage) of inspections;
- Roles and responsibilities of the statutory building surveyor and the designer in the process; and
- Documentation for inspections.

Comments close on Sunday, 28 February 2021.

## **New Legislation & Projects**





## 15.2 Legislation Amendments

On 15 December 2020, the Minister for Planning further extended the COVID-19 applicable event until 30 April 2021.

## 15.3 State Government Planning Information & Updates

#### **Community Engagement**

To encourage community engagement in developing and evaluating policies, programs and services, the Queensland Government has a 'Get involved' tool on their website allowing the public to register their say on current consultations conducted by the Department of State Development, Tourism and Innovation (DSDTI) and Queensland Treasury.

Consultations can cover various topics including land use planning for regions and areas, infrastructure, developments and policy or projects led by each department.

#### **Proposed CopperString Transmission Network**

Under the *Electricity Act 1994*, the Regulator (i.e. the Director-General of the Department of Energy and Public Works) issues authorities (licences) for generation, transmission and distribution activities in Queensland's electricity industry.

When an applicant applies for a transmission authority to operate a transmission grid or connect to another transmission grid, the Regulator must invite interested persons to make submissions about the application.

## What is proposed

CuString Pty Ltd (the applicant) has applied for a transmission authority under section 188 of the *Electricity Act 1994* (the Act), with respect to a 1,100 kilometre extra high voltage (EHV) transmission network named the CopperString 2.0 project (the transmission grid). The transmission grid will connect into the state electricity grid, located near Townsville; connecting the isolated North West Power System (NWPS) through proposed transmission lines near Cloncurry and Mount Isa, Queensland.

The Regulator is seeking feedback from interested persons with regards to the application for a transmission authority for the proposed transmission network. The Regulator is interested in matters that may impact on the suitability of the applicant to be a transmission entity and the owner (also the applicant) to be the owner, as well as the other issues the Regulator must consider under section 189 of the Act.

Further details are available in the Application for Electricity Transmission Authority information paper by using the following link:

https://www.epw.qld.gov.au/\_\_data/assets/pdf\_file/0024/15675/electricity-transmission-authority-information-paper.pdf

Submissions close at **5pm on 12 February 2021**.



**ITEM 7.2** 

TO The Mayor, Deputy Mayor and Councillors

OFFICER Land Use Coordinator, Development & Land Use

AGENDA 27.01.2021 Council Ordinary Meeting

**FOLDER ID** # 129765

SUBJECT Application for Conversion to Freehold of a Non-Competitive Lease

**LOCATION** Lot 65 on Crown Plan MPH22018, Mount Isa

#### **EXECUTIVE SUMMARY**

The Department of Natural Resources, Mines and Energy has requested Council's views or requirements in relation to an application for conversion to Freehold tenure over the area described as Lot 65 on Crown Plan MPH22018, Mount Isa.

#### OFFICER'S RECOMMENDATION

<u>THAT</u> Council advise the Department of Natural Resources, Mines and Energy that Council SUPPORTS this application for conversion to Freehold tenure over the land described as Lot 65 on Crown Plan MPH22018, Mount Isa, with all costs associated with the Freehold conversion to be met by the applicant.

OR

**THAT** Council advise the Department of Natural Resources, Mines and Energy that Council DOES NOT SUPPORT this application for conversion to Freehold tenure over the land described as Lot 65 on Crown Plan MPH22018, Mount Isa.

#### **BUDGET AND RESOURCE IMPLICATIONS**

Not applicable.

#### **BACKGROUND**

In the mid 1990's the State offered the landowners of Mount Isa the opportunity to convert their land from a Miner's Homestead Perpetual Lease to Freehold Lease. The majority of landowners took up this offer, however, some opted not to convert to freehold but alternatively, lease the land in perpetuity from the State by way of a Noncompetitive Lease.

The landholder currently holds a Non-Competitive Lease and would like to convert their lease to Freehold tenure and have made application to the State for purchase.

#### LINK TO CORPORATE PLAN

Not applicable.

#### **CONSULTATION (Internal and External)**

- Engineering Services
- Compliance and Utilities Services
- Technical Services

- Water and Sewer
- Environmental Health
- Waste Management
- Local Laws
- Finance
- Town Planning

Please refer page 5 for internal Council officers' comments.

#### **LEGAL CONSIDERATIONS**

Not applicable.





#### **POLICY IMPLICATIONS**

Not applicable.

## **RISK IMPLICATIONS**

Not applicable.

#### **HUMAN RIGHTS CONSIDERATIONS**

Consideration has been given to protect human rights in accordance with Council's Human rights Policy.

#### **ATTACHMENTS**

• Attachment 1: Land Use Coordinator's Assessment

#### REFERENCE DOCUMENT

Correspondence from the Department of Natural Resources Mines & Energy, Doc ID # 129765.

| Report Prepared by:    | Report Authorised by:   |
|------------------------|-------------------------|
| Land Use Coordinator   | Chief Executive Officer |
| Development & Land Use | Executive Services      |
| 20.01.2021             | 20.01.2021              |





# ATTACHMENT 1

Land Use Coordinator's Assessment



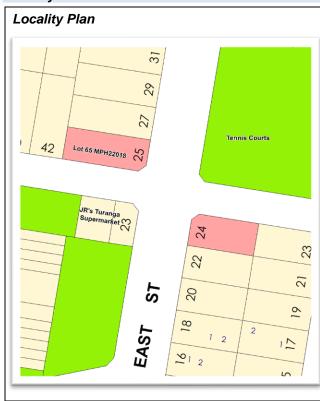


#### **SUMMARY**

#### **Proposal**

The landholder currently holds a Non-Competitive Lease and has made application to the Department of Natural Resources, Mines and Energy to convert their lease to Freehold tenure. The State have now requested Council's views or requirements on this application for conversion.

#### Locality



#### **Subject Property**



#### **Property Description**

Lot 65 on Crown Plan MPH22018

#### Site Area

1004m<sup>2</sup>

#### **Zoning**

Medium Density Residential

## **Current Use**

Residential

#### **Matters for Consideration**

Not applicable as no impact to Council.





#### **REPORT**

#### **Proposal**

In the mid 1990's the State offered the landowners of Mount Isa the opportunity to convert their land from a Miner's Homestead Perpetual Lease to Freehold Lease. The majority of landowners took up this offer, however, some opted not to convert to freehold but alternatively, lease the land in perpetuity from the State by way of a Non-competitive Lease.

The landholder currently holds a Non-Competitive Lease and would like to convert their lease to Freehold tenure and have made application to the State for purchase.

#### **Non-competitive Lease**

A Non-Competitive Lease identifies the land as being leased to the lessees in perpetuity with the rent being determined at a percentage of the current land value; effectively meaning that the leaseholder never owns the land outright but rather leases from the State and pays the applicable determined rental fee per annum.

#### **Freehold Tenure**

A Freehold tenure, also known as Estate in Fee Simple, can be granted to a person who holds a Grazing Homestead Perpetual Lease, Special Lease or a Non-competitive Lease, and who elects to pay the purchase price for their lease to be converted to Freehold land.

#### Converting from Non-Competitive Lease to Freehold

The State provides the applicant with a letter of offer containing conditions to convert the subject land. This offer generally includes (where required) addressing Native Title, undertaking a survey plan, plan registration and paying the prescribed purchase price in full within the required timeframes.

The purchase price of the lot is based on the current unimproved value of the land on the day the Minister receives the application and the State's administrative charges.

#### Internal Assessment

This application was forwarded to the following Council Departments for their views and comments:

- Engineering Services
- Compliance and Utilities Services
- Technical Services Works Depot
- Waste Management

- Water & Sewer
- Environmental Health
- Parks & Grounds
- Revenue

- Local Laws
- Finance
- Town Planning
- Building

Environmental Health and Technical Services section advised that they have no issues in regard to this application.

Planning & Building Comments (provided by Planning Officer)

#### Zoning

Under the City of Mount Isa Planning Scheme 2020, Lot 65 on plan MPH22018 is zoned Medium Density Residential.





#### **Existing Use**

Council records indicate that a residential dwelling was approved for construction in 1969 on Lot 65 on plan MPH22018 and has been used for residential purposes only since this date.

Therefore, Planning offers no objection to this application.

#### **CONCLUSION**

This application for conversion to Freehold will bring the property tenure into line with the majority of lots in the Mount Isa area. Given the applicant will be required to bear all costs associated with the conversion to Freehold, this application will have little impact on Council.

Please note, that should Council decide to not support this application, justification will be required to be included in the Council Resolution.

#### **RECOMMENDATION**

Officer's recommendation is on page 1 of this report.





**ITEM 7.3** 

TO The Mayor, Deputy Mayor and Councillors

OFFICER Planning Officer, Development and Land Use

AGENDA 28.01.2021 Council Ordinary Meeting

**FOLDER ID** # 120503

**SUBJECT** Material Change of Use for Pet Crematorium (Incinerator & Cremulator)

LOCATION 37 Old Mica Creek Road, described as Lot 1 on plan MPH8087

#### **EXECUTIVE SUMMARY**

Council has received a Development Application for a Material Change of Use to install a self-contained incinerator and cremulator unit at 37 Old Mica Creek Road. The unit will be used exclusively use for small pets (being cats, dogs and smaller).

#### OFFICER'S RECOMMENDATION

**THAT** Council APPROVE the application for a Material Change of Use for a Pet Crematorium (Incinerator and Cremulator) at 37 Old Mica Creek Road, Mount Isa, described as Lot 1 on plan MPH8087 subject to the following conditions:

| NUMBER   | CONDITION  | TIMING                          |
|----------|--|---------------------------------|
| PLANNING |  |                                 |
| General  |  |                                 |
|          | The development shall be carried out generally in accordance with the approved documents, plans and drawings attached to this approval except where conditions of this approval dictate otherwise  | At all times                    |
| 1.       | For clarity, any change to the development that is not generally in accordance with the approved plans and drawings must be approved by Council pursuant to a 'change application" under Chapter 3, Part 5, Division 2, Subdivision 2 of the Planning Act 2016 |                                 |
| 2.       | The owner/developer shall bear the cost of all alterations necessary to public utility mains, services or installations necessitated by this approval and such works shall be to Council specifications and satisfaction                                       | At all times                    |
| 3.       | Any gates situated along the road boundary must open inwards onto the property and not outwards onto Council's road reserve/verge  | At all times                    |
| 4.       | Where internal renovations/fitout are proposed to the shed, the applicant/owner shall provide Council with a floor plan for approval   | Prior to work<br>commencing     |
| 5.       | Any increase in size to the incinerator unit must be approved prior to installation  | For the life of the development |
| 6.       | No animals other than cats, dogs or similar/smaller sized animals are to be cremated without prior Council approval.   | For the life of the development |
| 7.       | Should a viewing room be proposed in the future, prior approval must be obtained from Council  | As specified                    |





|            |  | CII   |
|------------|--|---|
| Amenity    |  |   |
| 8.         | The amenity of the site is required to be improved. Improvements shall include but are not limited to:  • Full repainting or resheeting of existing Workshop • Clearing untidy overgrowth (in particular, along front fencing) • Ensure that southern portion of site is kept tidy and does not become overgrown   | Within six (6)<br>months of<br>Approval   |
| 9.         | Front fencing and front gates are to remain constructed of a fencing material that is a minimum of 50% transparent with all gates to be opened inwards and not outwards onto Council road reserve  | At all times  |
| Landscapin | g  |   |
| 10.        | A Landscaping Plan is required to be lodged for Council approval indicating a total of 10% of the site area to be allocated to soft landscaping (approx. 83m²) with the majority being visible from the street.  Where this is justifiably unachievable, Council may consider the balance being installed on the verge of Old Mica Creek Road  | Within three (3)<br>months of<br>Approval                                       |
| 11.        | Landscaping shall be in accordance with the Landscaping Code of the City of Mount Isa Planning Scheme 2020   | As specified  |
| 12.        | The applicant/owner is to install landscaping as per the Council approved landscaping plan   | Within six (6)<br>months of<br>Approval   |
| 13.        | An automatic water irrigation system for all approved landscaping shall be installed to promote sustainability and shall be maintained by the owner  | Installed within six (6) months of Approval  Maintained for life of development |
| 14.        | The owner shall provide ongoing maintenance of the landscaping to ensure it is neat and tidy and not overgrown and/or unsightly  | For the life of the development   |
| ENVIRONM   | ENTAL  |   |
|            | The operator must achieve the 'general environmental duty' to mitigate any environmental harm and/or nuisance described under the <i>Environmental Protection Act 1994</i> .   | At all times  |
| 15.        | <ul> <li>(a) there is no discharge to land or water of contaminants that may harm the environment or create a nuisance from the operation of the activity</li> <li>(b) there is no discharge to air of contaminants that may harm the environment or create a nuisance from the operation of the activity</li> <li>(c) noise nuisance is prevented or minimised at noise sensitive places</li> <li>(d) Waste production and disposal must be minimised, and waste must be managed so it does not harm the environment or create a nuisance from the operation of the activity</li> </ul> |   |





|            |  | 011  |
|------------|--|--|
| 16.        | The operator is required to have a Site Based Management Plan covering all aspects of the activities proposed on site  | At all times                                     |
| 17.        | Storage of fuels in bulk or in containers greater than 15 litres must be within a secondary containment system and releases from the containment system controlled in a manner that prevents environmental harm  | At all times                                     |
| 18.        | Noise impact from the proposed use of facility is prevented/maintained at required standard level at any nuisance sensitive or commercial place  | At all times                                     |
| 19.        | Emissions, including combustion gases, released from vents or stacks must achieve sufficient dispersion to prevent environmental harm  | At all times                                     |
| 20.        | The storage and incineration of carcases must be managed to ensure there is no adverse effects of odour impacts to surrounding aesthetic and environmental values  | At all times                                     |
| ENGINEERII | NG   |  |
| General    |  |  |
| 21.        | The owner/developer shall meet the requirements of the Queensland Fire Service for provision of fire fighting for the development  | For the life of the development                  |
| Waste      |  |  |
| 22.        | Refuse container storage areas are:  (a) located on-site; and (b) not located within any required setback or landscaping areas; and (c) not located within a <i>flood hazard area</i> ; and (d) screened from public view, by a solid fence or wall that is 1.8 metres in height, measured from ground level; and (e) provided on an imperviously sealed pad that drains to an approved waste disposal system; and (f) provided with a tap; and (g) large enough to accommodate at least one standard industrial refuse bin of a size appropriate to the nature and scale of the refuse generated by the use | Prior to commencement of use and then maintained |
| 23.        | Where refuse container(s) are to be collected kerbside, the waste container must be returned to the site as soon as practically possible   | At all times                                     |
|            |  |  |





| 24.         | Development provides for the on-site collection, treatment and disposal of liquid waste and other potential contamination sources and provides for spills to be wholly contained and retained on-site for subsequent removal and disposal by an approved means   | At all times  |
|-------------|--|---|
| Access, Gra | des, Manoeuvring, Carparks and Signs   |   |
| 25.         | The applicant/owner shall provide an amended site plan to indicate the following:  (a) Two (2) carparks designated for the use of staff  (b) One (1) Loading Bay for Delivery/Collection  (c) Location and dimensions of vehicle crossovers  (d) Safe pedestrian access from parking areas to building  (e) All sealed areas (existing and new)  (f) Ability for all vehicles to leave the site in a forward gear  | Within three (3)<br>months of this<br>Approval date   |
| 26.         | <ul> <li>The applicant/owner shall provide the following as indicated on the approved plans of layout:</li> <li>(a) A pavement (including associated drainage) to any new areas where motor vehicles will be driven or parked. Vehicle access and carpark areas are to have a durable, dust free surface</li> <li>(b) Crossovers shall be installed at all proposed accesses to the site. All crossovers shall be designed and constructed in accordance with the IPWEAQ standard drawings for commercial driveways</li> <li>(c) The internal driveways and car parks are to be designed to comply with AS/NZS 2890.1 (Off-street Car Parking)</li> <li>(d) Manoeuvring on-site for all vehicles utilising the site including service and maintenance vehicles</li> <li>(e) The internal driveways and car parks are to be delineated and signed in accordance with the Manual of Uniform Traffic Control Devices and Austroads</li> </ul> | Within six (6) months of this approval date  All works to be maintained for the life of the development |
| 27.         | Obtain a 'Works on Council Property' approval from<br>Council and construct all crossovers as indicated on<br>approved layout plans  | Prior to the commencement of use  |
| Stormwater  |  |   |
| 28.         | As part of the Amended Site Plan, the applicant is to provide details on the direction of stormwater flow from both the building and impervious areas with all stormwater discharging to a lawful point of discharge.  Stormwater runoff shall not pond or cause a nuisance to adjoining properties  | Within three (3) months of this Approval date and ongoing maintenance                                   |





| Sewerage                   |   |   |  |  |
|----------------------------|---|---|--|--|
| 20                         | A separate Plumbing and Drainage Application and Approval is required for any new on-site sewerage disposal system and/or wastewater treatment systems in accordance with the <i>Plumbing and Drainage Act 2002</i> | As specified                            |  |  |
| 29.                        | Note: Where the approved development's demand exceeds 21 Equivalent Persons, a permit for an Environmentally Relevant Activity (ERA) 63 will be required from the Department of Environment and Heritage Protection |   |  |  |
| COMPLIANCE WITH CONDITIONS |   |   |  |  |
| 30.                        | The owner/developer shall contact Council to arrange a compliance inspection of the development to assess compliance with the Assessment Manager's Conditions of Approval and the approved plans.                   | Within six (6)<br>months of<br>Approval |  |  |

## <u>OR</u>

**THAT** Council REFUSE the application for a Material Change of Use for a Pet Crematorium (Incinerator and Cremulator) at 37 Old Mica Creek Road, Mount Isa, described as Lot 1 on plan MPH8087, and provide the reasons for refusal consistent with the requirements of s63(2)(f) of the *Planning Act 2016*.

#### **BUDGET AND RESOURCE IMPLICATIONS**

Not applicable.

#### **BACKGROUND**

Council previously provided planning advice to the developer for a pet crematorium use to be added to an existing veterinary clinic which resulted in a development application being lodged. However, that application was ultimately withdrawn due to a change of direction of the site and this application was then relodged for the same use at a different location/site, being 37 Old Mica Creek Road (which is the subject of this report).

The applicant is seeking to obtain Council approval prior to the purchase of the subject property.

#### LINK TO CORPORATE PLAN

<u>Prosperous & Supportive Economy</u> – To develop a prosperous and diverse local economy which supports existing industry and encourages new and innovative business and practices.

#### **CONSULTATION (Internal and External)**

- Land Use
- Technical Services
- Environmental Services
- Plumbing
- Waste Services
- Local Laws
- Department of Transport and Main Roads

#### **LEGAL CONSIDERATIONS**

Not applicable.

#### **POLICY IMPLICATIONS**

Not applicable.





#### **RISK IMPLICATIONS**

Not applicable.

#### **HUMAN RIGHTS CONSIDERATIONS**

Consideration has been given to the protected human rights as per Council's Human Rights Policy.

#### **ATTACHMENTS**

- Attachment 1: Planning Officer's general assessment
- Attachment 2: Planning Officer's assessment against relevant provisions of the City of Mount Isa Planning Scheme 2020
- Attachment 3: Plans for Approval
- Attachment 4: Facebook comments in support of proposal

#### REFERENCE DOCUMENT

- Development Proposal prepared by Applicant, submitted on 2 October 2020
- Development Application Number: P05-20
- Assessment Number: 04327-97000-000
- SARA Response: Material Change of Use for Pet Crematorium (Incinerator) at 37 Old Mica Creek Road. Queensland Treasury, dated 16 November 2020, SARA Reference: 2010-19393 SRA

| Report Prepared by:      | Report Authorised by:   |
|--------------------------|-------------------------|
| Planning Officer         | Chief Executive Officer |
| Development and Land Use | Executive Services      |
| 13.01.2021               | 20.01.2021              |





# ATTACHMENT 1

**Planning Officer's General Assessment** 





#### **SUMMARY**

#### **Proposal**

Council has received a development application for a Material Change of Use to install a self-contained pet incinerator and cremulator used exclusively for smaller pets (eg cats, dogs, birds)

#### Locality

## Locality Plan



#### Subject Property



#### **Development Application Number**

P05-20

#### **Date Received**

02.10.2020

#### **Property Description**

Lot 1 on plan MPH8087

#### **Address**

37 Old Mica Creek Road

#### Site Area

832m<sup>2</sup>

#### Zoning

Low Impact Industry

#### **Current Use**

Low Impact Industry

## **Concurrence Agencies**

Department of Transport and Main Roads (Rail Network)

#### **Status**

Application lodged with Council

Council Issued Confirmation Notice

Referral Confirmation Notice Received from SARA

Owner Commenced Public Notification

Council Received SARA Response

2 October 2020

16 October 2020

20 October 2020

16 November 2020

16 November 2020



MOUNT ISA

Applicant revived application

Applicant Commenced Public Notification

Council received Notice of Compliance from owner

Draft report presented at Council Informal Briefing

18 November 2020 18 November 2020 23 December 2020 20 January 2021

As further detailed under Section 64, Planning Act 2016 -

Where the Assessment Manager (Council), does not decide the application within the period, or extended period, allowed under the development assessment rules, Council relinquish the ability to impose conditions for the development application. As a result, the Standard Conditions (provided by Department of State Development, Manufacturing, Infrastructure and Planning) for a deemed approval are imposed only.

Should the legislative timeframes not be met (a decision not be made), Council will not be legally able to impose any site specific conditions for the development application which could potentially be detrimental to Council and Community.

#### **Matters for Consideration**

- The applicant has not provided details for either the site or the shed which will house the incinerator and cremulator units (due to not having purchased the property at this stage). Therefore, updated plans detailing onsite carparking areas, vehicle crossovers, any internal fit outs and landscaping will be required to be lodged and approved prior to commencement of use.
- The applicant does not currently own the site and will be commencing the process of the purchase should their application be successful.
- Applicant has confirmed verbally that he only intends to operate as delivery/pickup service until they have improved the site.

#### REPORT

#### **Proposal**

Council has received an application for a Material Change of Use for a (Pet) Crematorium at 37 Old Mica Creek Road, Mount Isa described as Lot 1 on plan MPH8087.

The developer has proposed the installation of purpose-built self-contained incinerator unit to be placed within the existing shed at the site. After the animal have been incinerated, the remains and powder are placed within a Pet Cremulator unit which processes the material into a fine ash to be returned to be owner.

The incinerator and cremulator unit will be imported from United Kingdom.

Only small animals such as dogs, cats and similar sized pets will be processed at this site.

The developer has stated that this service is currently no offered in Mount Isa and if a pet owner wants to utilise a service such as this, the deceased pet must be transported to Townsville, which is considered to be a costly exercise.

#### **Site Details**

The subject site is located at 37 Old Mica Creek Road, described as Lot 1 on plan MPH8087 in the suburb of Mica Creek. Current improvements include a 19m x 8m workshop that was approved for constructed in 1970. A dwelling was all proposed to be built but was never constructed.

The subject site is located in a Low Impact Industry zone. The subject site has a total area of 835m<sup>2</sup>.





Access to the lot is obtained through two unsealed vehicle crossovers located along Old Mica Creek Road. There does appear to be sealed concrete area, directly in front of the workshop but the rest of the site is unsealed.

The subject site is serviced by a water with the line being located on the opposite side of Old Mica Creek Road

Surrounding developments include Medium Impact and Low Impact Industrial uses.

The rear of the subject site is adjacent to State Controlled Infrastructure (Great Northern Rail Network).

#### **Infrastructure Charges**

Due to 37 Old Mica Creek Road being located outside the Priority Infrastructure Area (PIA) of the Local Government Infrastructure Plan (LGIP), Council is unable to levy any infrastructure charges on this development application.

#### **Referral Agency Advice**

As 37 Old Mica Creek is located within 25m of a State Controlled Infrastructure (Rail Line) and therefore the development application is required to referred to the Department of Transport and Main Road. The department provided no comments and has no requirements for the proposed development.

#### **Public Notification**

As this development application was Impact Assessable, the developer was required to undertake a Public Notification period which involved notifying directly adjacent properties, install a sign at the front of the subject site and place an advertisement in the North West Star. Due to the North West Star not currently printed, State legislation permits the use of the digital version available on their website.

While Council received no formal submissions for the proposed development, many current and former Mount Isa residents had nothing but positive reactions to the proposed development across two (2) social media posts on Facebook (Post on *Mount Isa's Vent and Feel Good Page* on 16-17 November 2020 & Post on *ABC North West Facebook Page* 17-18 November 2020)

#### **Consultation** (internal/external)

#### Internal:

#### Land Use

Land Use Coordinator assessed the development as satisfactory for approval, subject to conditions. These are been included in the table of conditions at the start of the report.

#### Waste Management

Waste Management Team Leader assessed the development as satisfactory for approval.

#### Local Laws

Manager Compliance and Utilities Services assessed the development as satisfactory for approval.

#### **Plumbing**

Council's Plumbing Inspector assessed the development as satisfactory for approval.





#### Water and Sewerage

Manager Compliance and Utilities Services assessed the development as satisfactory for approval.

#### Environmental Health

Council's Environmental Health Officer assessed the development as satisfactory for approval, subject to conditions. These have been included in the table of conditions at the start of the report.

#### CONCLUSION

Council has received an application for a Material Change of Use for a (Pet) Crematorium at 37 Old Mica Creek Road, Mount Isa, described as Lot 1 on plan MPH8087.

The developer has proposed the installation of a purpose-built self-contained incinerator unit and cremulator to be placed within the existing shed at the site.

While the applicant did not lodge a planning report demonstrating the development can achieve key Acceptable Outcomes of the Planning Scheme, this is due to the applicant seeking Council approval prior to the purchase of the property. Council officers have held verbal conversations with the applicant who is aware of their responsibilities if the application is approved. Council has conditioned the applicant provide these missing details either prior to commencement of use or within a reasonable timeframe after the commencement of use.

#### RECOMMENDATION

It is the therefore recommended that Council approve the Material Change of Use for (Pet) Crematorium (Incinerator and Cremulator) at 37 Old Mica Creek Road, Mount Isa, described as Lot 1 on plan MPH8070.

Officer's formal recommendation is on page 1 of this report.

Should Council decide not to approve the application, a Statement of Reasons (consistent with planning requirements) as to why this decision was made is required.





# ATTACHMENT 2

Planning Officer's Assessment Against Relevant Provisions of the City of Mount Isa Planning Scheme 2020





#### **PLANNING ASSESSMENT**

#### **Defined Use**

Crematorium

#### **Level of Assessment**

Impact Assessable

### **Applicable Planning Scheme Codes**

- Medium impact industry zone code
- Industry and Infrastructure Activities Code
- Parking, access and loading code
- Landscaping code
- Excavation and filling code
- Engineering works and services code





# **Low Impact Industry Zone Code**

The proposed development is able to achieve the overall outcomes of the Low Impact Industry Zone Code

# **Industry and Infrastructure Activities Code**

| Performance<br>Outcomes | Acceptable<br>Outcomes | Proposed Development   | Council Assessment  | Statement of<br>Reasons  |
|-------------------------|------------------------|--|---|--|
| Assess                  | ment bend              | chmarks for Assessable Development   | and Requirements for Accepted Development   |  |
| Built For               | m, Characte            | r, design and scale  |   |  |
| PO 5                    | A05.3                  | Proposed incinerator and cremulator intends to be located inside existing workshop which is located within boundary setbacks | Council records indicate that the workshop was approved in its current location in 1970.  Current state of building is somewhat derelict and in need of considerable improvements.        | As the building was constructed lawfully, this is considered acceptable, however there are expectations that the existing frontage will be improved.                     |
| Fencing                 |                        |  |   | •  |
| PO 7                    | AO 7.2                 | Fence is located on property boundary.   | As the developer does not have the means to relocate the fence inside the boundary, fencing is to remain of material that is at least 50% transparency and maintained to a fair standard. | Due to the location of the existing building within the front setback, the fence is unable to be relocated into the site without reducing useable area within the block. |
| Landsca                 | ping                   |  |   |  |
| AO.10                   | AO10.1 &<br>AO10.2     | Applicant/developer has not provided any details in regards to any onsite landscaping  | Council will require the applicant/owner to install soft landscaping to the allocation of 10% of the total site. Landscaping is to be installed so that it is visible from the street.    | As the applicant has not provided any details pertaining to onsite landscaping, Council will   |



| erformance<br>Outcomes | Acceptable<br>Outcomes | Proposed Development | Council Assessment  | Statement of<br>Reasons   |
|------------------------|------------------------|----------------------|---|---|
|                        |                        |                      | Where the applicant is unable to provide the required landscaping, Council will permit the balance to be installed on the verge of Old Mica Creek Road. | require the applicant/owner to provide a landscaping plan for Council approval. |
|                        |                        |                      | Due to the surface area outside the property boundary being unsuitable for turf, the use of trees or planter boxes may be considered as an alternative. |   |
|                        |                        |                      | All landscpaing is required to be installed with a reticulated irrigation system.   |   |













| Storage | Storage and Waste Management |   |  |  |
|---------|------------------------------|---|--|--|
| PO 12   | AO 12.1                      | Applicant has not provided details on waste storage areas.  | As the predominate material process at this site will be cremated and returned to the owners, only general waste from general operations is suspected to be produced.  Applicant will be required to comply with scheme requirements for waste storage and management.  If kerbside collection is proposed on collection days, waste bins are to be removed from street as soon as   | As the applicant has not provided details on waste storage, a standard condition relating to the waste storage area shall be placed on the development approval. |
|         |                              |   | practical after the collection has occurred.   |  |
| -       | arking and Ac                |   |  |  |
| PO 14   | AO14.4                       | Parking areas to be located in front of building line   | Applicant/owner is proposing to install parking areas on the existing sealed areas that are located directly in front  | Proposal of parking areas for operator and visitor in  |
|         | AO14.5                       | Visitor Parking areas to be located in front of building line   | of the workshop. However, due to the applicant indicating the animals will be predominately picked up by the operator or on rare occasions dropped off by the owner, it is anticipated there will not be a high demand for onsite carparking. Of the carparking required to be provided, it is not believed that it will either dominate the road frontage or be visually obtrusive. | front of building line is considered the safest option.  |
|         |                              | chmarks for assessable development  | only   |  |
|         | n, Design, Ch                | aracter and Scale   |  |  |
| PO3     | PO 3.1                       | Applicant is proposing to utilise the existing workshop site in the which the incinerator and cremulator will be operated from. | A recent site inspection indicates that both the workshop<br>and front fence appear to be in a derelict state with<br>creeper vines on the fence and deteriorated external<br>paint on the workshop.   | Applicant is required to improve the existing frontage to contribute to a quality aesthetic standard of the surrounding area.                                    |





Council will require the applicant to clean the site, including but not limited to, improving the frontage of the workshop through painting or recladding.



| Traffic, Pa | Traffic, Parking and Access                |  |                              |  |
|-------------|--|--|------------------------------|--|
| PO 9        | No Traffic Impact Assessment Report lodged | d Applicant's accompanying development details indicates | Due to the limited vehicle   |  |
|             | with the application.                      | that it will be predominately pickup services and on the | movements and proposed       |  |
|             |  | rare occasion delivery by the animal owner. Council      | operations, a Traffic Impact |  |
|             |  | planning officer believes that a dropoff area and single | Assessment Report is         |  |
|             |  | carpark for operator will be sufficient for the proposed | considered not to be         |  |
|             |  | operation.   | required.                    |  |





# Parking, Access and Loading Code

| Performance<br>Outcomes | Acceptable<br>Outcomes   | Proposed Development  | Council Assessment  | Statement of<br>Reasons  |  |
|-------------------------|--|---|---|--|--|
|                         | Assessment benchmarks for Assessable Development and Requirements for Accepted Development |   |   |  |  |
| Access                  |  |   |   |  |  |
| PO 1                    | PO 1.1   | No details regarding vehicle access to the site has been provided   | It was observed that there were three (3) gates along the frontage of Old Mica Creek Road, however, only two (2) seem to be in use.  Access is gained via these gates with no formal crossovers. The applicant will be required to install sealed crossovers as per Council specifications.   | Council has required installation of crossovers to maintain safety of the road network.  |  |
| PO 1                    | PO 1.2   | No pedestrian access to the site is provided for the workshop. While there are doors on the workshop, the accompanying details indicates the workshop will not be accessible by the public. | As mentioned previously in the assessment against the Industry and Infrastructure Activities Code, there should be limited public interaction at the site with deceased animals mainly being collected from veterinary clinics. If a member of the public does deliver the deceased animal to the site, there should be no reason for them to enter the building  Additionally, the road reserve in front of 37 Old Mica Creek Road is quite narrow, therefore it is not advisable to allow the public to be permitted to park outside the property boundary. For these reasons, a pedestrian access to the site from the road is considered unnecessary. | Due to the location of the development and onstreet parking not being possible (due road reserve width),no dedicated pedestrian access will be required. |  |





|         |            |   |  | CITY COUN   |
|---------|------------|---|--|---|
| Vehicle | Parking    |   |  |   |
| PO 4    | PO 4.1     | Applicant does not believe that parking is necessary onsite as the deceased pets will predominantly be collected from veterinary clinics and ashes delivered back to the owners, however if parking spaces are required, they can be easily provided on the existing concrete area. | The Code requires a Traffic Impact Assessment Report is lodged for the Crematorium use. Council planning officer does not believe that this necessary due to the limited public visitation to the site. Its is therefore recommended that a dedicated loading space be required for the drop off of animals and two (2) carparking spaces be provided for staff. | Sufficient parking spaces to be provided for the proposed development inline with applicant's report. |
| PO 5    | PO 5.1     | Parking is proposed on the existing concrete area.  | While the applicant states that carparking can be provided on the existing concrete area, no plans have been provided detailing this. Applicant will be required to provide an amended Site Plan indicating proposed parking and loading areas. Council will require these areas to be delineated and comply with Australian Standards AS2389.1 –2004.           | Parking required to be provided that meets the scheme requirements                                    |
| Assess  | sment ber  | nchmarks for assessable development   | only   |   |
| Shade S | Structures |   |  |   |
| AO.10   |            | Applicant/developer has not proposed any shade structures over carparking areas.  | Council planning officer considers shade parking for this industrial development to be an unnecessary cost given the minimal public visiting the site.   | No shade structures required given the low number of public visiting the site.                        |

# **Landscaping Code**

As the applicant has not provided details of proposed landscaping for the proposed development, it has not been assessed against this Code. Required landscaping will however need to comply the Code and will be conditioned accordingly once a Landscaping Plan has been lodged for Council approval.





# Engineering works and services code

| Performance<br>Outcomes | Acceptable<br>Outcomes | Proposed Development  | Council Assessment  | Statement of<br>Reasons   |
|-------------------------|------------------------|---|---|---|
| Assess                  | ment bend              | chmarks for Assessable Developme                                      | ent and Requirements for Accepted Development   |   |
| Infrastru               | cture Servic           | es  |   |   |
| PO 6                    | AO 6.1                 | Applicant has not provided any details of th existing sewerage system | Applicant has not provided any details of the existing sewerage system, however a toilet and sink is located within workshop.  Applicant/owner is to provide Council with details of the existing septic system or provide details on any proposal for a new installation to be provided. | Applicant is required to provide details of the existing on site waste disposal system on site; where one is not available or is deemed insufficient for the development purpose, the applicant/owner is to provide a system that meets their level of demand |

# Landscaping code

As the applicant has not provided details of proposed landscaping for the proposed development, it has not been assessed against this Code. Required landscaping will however need to comply the Code and will be conditioned accordingly once a Landscaping Plan has been lodged for Council approval.

# **Excavation and filling code**

Assessment has determined development is generally able to achieve the requirements of the Code





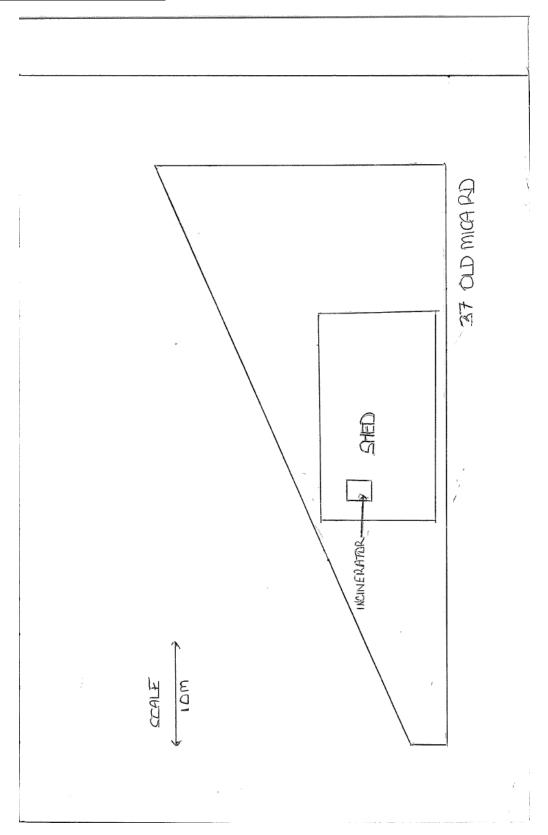
# ATTACHMENT 3

**Plans for Approval** 





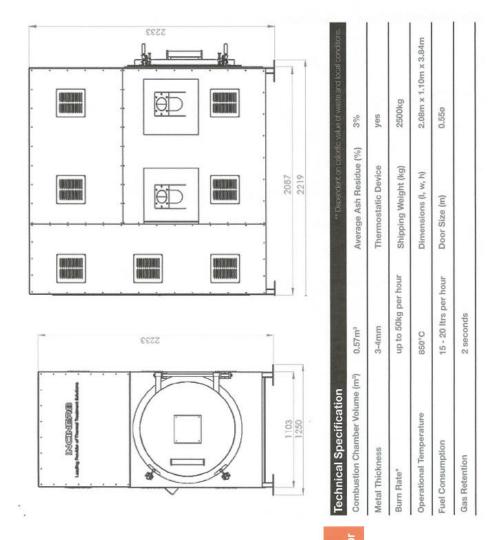
Plans for Consideration - Site Plan







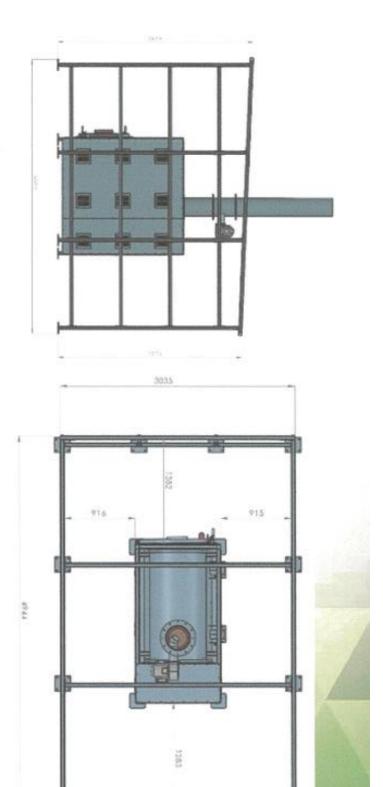
# Plans for Consideration - Incinerator Details













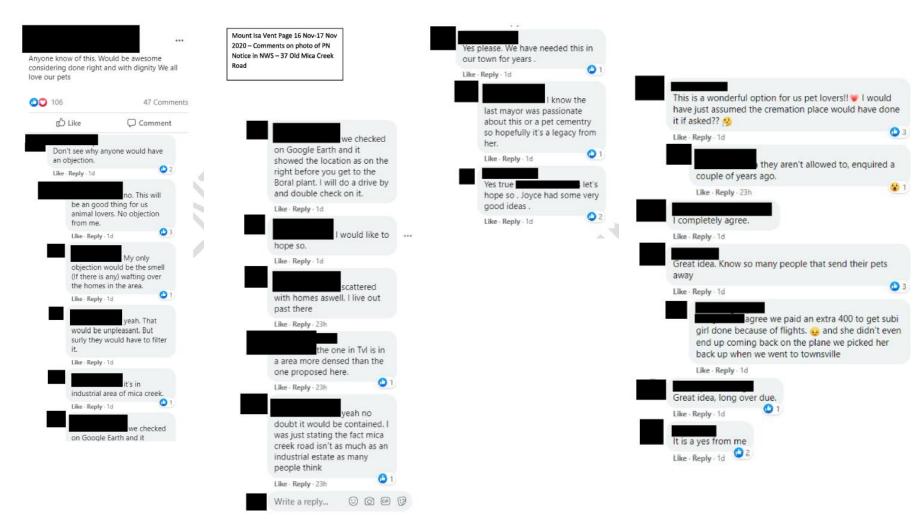


# ATTACHMENT 4

**Facebook Comments** 



















Like Reply 19h Edited

#### Post of ABC North West Facebook Page 17-18 Nov 2020





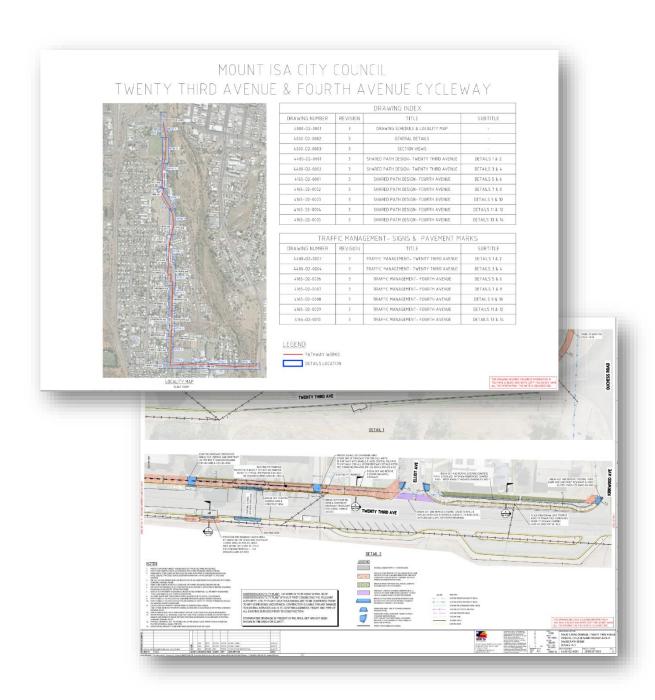




# DECEMBER 2020 MITHLY I'E POIT



# **ITEM 8.1**



# **INFRASTRUCTURE SERVICES**





### 1 PROJECTS FOR THE MONTHS OF NOVEMBER AND DECEMBER

Main project focus has been on progressing through funded projects already commenced such as:

- Markham Valley Road medium beautification
- Transfield/Brett Avenue Shared Cycle Path Design
- Barkly Highway Shared Cycle Path Design
- Outback Self-guided itinerary walking trails for bird watchers and hikers
- Waste Management Facility Transfer Station, Tip Shop and Inspection Station
- Outback at Isa Masterplan

Planning & Design is currently in progress for:

- 2020 City Christmas Tree and decorations
- Pamela/Deighton/Isa Street Intersection Redevelopment
- Pamela/Trainor Street Intersection Redevelopment
- Family Fun Precinct Redevelopment Stage 2
- Smart Water Meters
- Materials Recovery Facility
- ArcGIS implementation
- Gallipoli Park Recreation Development

RFQ/RFTs recently out to market or being assessed/awarded:

- Family Fun Precinct Redevelopment Stage 2
  - o Lifeguard fit out design
  - Skate bowl replacement design/engineering
- Gallipoli Park Recreational Development
  - Noise Assessment

### 2 FUNDING

An additional \$1,161,816 of Local Roads and Community Infrastructure funding has been allocated to be expended by December 2021. Once priority projects have been identified, they will be included in the 2021/2022 Capital Program.

In conjunction with the Walking Network Pilot Program, Council has applied for \$50,000 (total project value \$137,425) from the Department of Transport and Main Roads (Vulnerable Road User Program) to undertake a full investigation, engineering assessment and implementation of revised speed limits throughout the Mount Isa CBD area.

### 3 BUDGET

Please refer to 2.1 to 3.4 for the overall performance in the Engineering department. Please see also Corporate and Financial Services report.

# 4 TECHNICAL SERVICES

Technical Services continues to work towards implementation and continuous improvement of the Local Government Controlled Area framework, Project Management Framework, GIS and Asset Information Control processes and Funding coordination.

New project management resources have been engaged to oversee the delivery of the majority of Council's externally funded projects to ensure successful execution is completed within funding timeframes.

The Walking Network Draft Plan and priorities works were accepted by Council in December. The draft plan is now being prepared for community consultation. Priorities works to be completed from the \$150,000 of funding are as follows:

- a. Wayfinding signage (estimated \$20k)
- b. Shade trees (estimated \$30k)
- c. Pedestrian safety improvements on Isa Street (between Camooweal Street and West Street) (estimated \$100k) incorporating;





- i. Missing link in pathway (south side opposite Woolworths);
- ii. Compliant railing/barriers where required; and
- iii. Pedestrian crossing review with suggested removal of existing crossing near Miles Street, with the installation of two (2) alternative crossings at other locations.

### 5 RURAL AND URBAN – MOUNT ISA

The Jet Patcher has been patching holes around town and at Gunpowder Road. Council is in the process of implementing changes to the operation and maintenance of the Jet Patcher to improve the environmental impact of the equipment. Changes in the stone we use in the Jet Patcher has removed a lot of the dust caused when patching the streets. Sweeping has continued for the months both in the CBD and around the city streets and collecting a lot of dirt and gravel from the recent rain.

Line marking has continued for the months of November and December with the crew still remarking streets around town also remarking the streets that have been resealed.

General maintenance and replacement of signage that have faded over time or have been vandalised continued for the month. A large new signage system on anti-dumping information has been erected around the outer areas of the city, which is considered to be a hotspot for illegal dumping. This has now been completed. School signage replaced around happy valley school and new line marking.

Waste Transfer Station signs targeted for clean-up. New bollards have been erected around bores near the waste area.

Duchess road creek crossings clean up and washouts filled in.

River crossings cleaned up and sand and gravel removed.

Causeway on lake Moondarra road cleaned up and sand and gravel removed.

Cleared blocked drainage systems around town.

### 6 RURAL AND URBAN - CAMOOWEAL

Camooweal operations have continued as normal during the months of November/December with general maintenance being carried out around the town with the crew at work.

# 7 CONCRETE BATCH PLANT

Concrete production for the months of November and December remained quiet with a total of 172.6m<sup>3</sup> produced for the two (2) months. A Batch plant operator tendered his resignation and finished the 1<sup>st</sup> week in January, advertising for a replacement has commenced. We have also brought in a new Material which will improve the speed of Batching, which will ensure a more consistent product and improve contamination issues.

### 8 WORKSHOP

For the months of November and December the workshop received a steady stream of equipment for regular maintenance and servicing. Whilst carrying out preventative maintenance the team has also been working with the Interim Director of Infrastructure Services about planning fleet replacement for 2021.





#### **MOUNT ISA MEMORIAL CEMETERY** 1.1

**CURRENT STATUS** 95% Completed **START DATE** Sept 2019 **EST.COMPLETION DATE:** March 2021 **FUNDING SOURCE:** W4Q (Round 3) **BUDGET:** \$600K **EXPENDITURE TO DATE:** \$555,010 SCOPE: Reconstruct pavement to include widening for additional parking. Resurface using two coat seal. Construct islands to separate and organise traffic flow.



PROGRESS UPDATE:

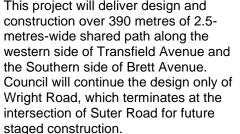
The new raised area has been completed

and the final trim is happening now.

#### TRANSFIELD / BRETT AVENUE PCNP SHARED PATH DESIGN & CONSTRUCTION 1.2

Upgrade planter beds at entrance. Upgrade hard stand area for monument.


**CURRENT STATUS:** Design – 60% Completed Feb 2020 **START DATE: EST.COMPLETION DATE:** Oct 2020 **FUNDING SOURCE:** Cycle Network LG Grants \$70,000 Council \$70,000 **BUDGET:** \$140,000 **EXPENDITURE TO DATE:** \$21,372 SCOPE: This project will deliver design and construction over 390 metres of 2.5-



**PROGRESS UPDATE:** Wright Road design completed.

Following feedback from TMR, Council designer is undertaking amended design for Transfield and Brett Avenues. Designer has identified compliance issues. Council has requested advice from TMR on how to resolve these issues. Preliminary drawings scheduled

for submission Nov 2020.









### 1.3 BARKLY HIGHWAY – PCNP SHARED PATH DESIGN

CURRENT STATUS: Design – 7% Completed

START DATE: Feb 2020

EST.COMPLETION DATE: June 2020

**FUNDING SOURCE:** Cycle Network LG Grants \$30,000

Council \$30,000

**BUDGET:** \$60,000

**EXPENDITURE TO DATE:** \$35,000

**SCOPE:** This project will deliver the detailed


design of 3.2km of 2.5-3m wide shared path along the Barkly Highway from the Isa Street/Fourth Avenue intersection to Milne Bay Road. Markham Valley Road will be used as an alternative to the Barkly

Highway where possible.

PROGRESS UPDATE: Consultant prepared high level

desktop options but did not recommend a preferred option/s for consideration by TMR. Following feedback from TMR, Council is preparing an RFQ with the aim of

achieving a viable solution.



### 1.4 MARKHAM VALLEY MEDIAN BEAUTIFICATION

**CURRENT STATUS:** Construction – 40%

START DATE: Sept 2019

EST.COMPLETION DATE: Dec 2020

FUNDING SOURCE: W4Q

**BUDGET:** \$240,000

**EXPENDITURE TO DATE:** \$68,655

**SCOPE:** Frequent pedestrian resting areas

constructed and landscaped along a proposed shared path beginning at the intersection of Markham Valley Road and Owen Stanley Road and continuing north along the left side of Markham Valley Road terminating

at Milne Bay Road.

**PROGRESS UPDATE:** Concrete pads and footpath portions

completed. Water connection to

concrete pads by Council

progressing. Quotes received for 1) refurbishment and placement of historical mining plant; and 2) concrete kerbing on Barkly Highway. Briefing note has been prepared

recommended alternative solution due to safety and budget issues.









# 1.5 GALLIPOLI PARK PUMP TRACK AND RECREATION DEVELOPMENT

CURRENT STATUS: Planning
START DATE: Dec 2019

EST.COMPLETION DATE: Sept 2021

**FUNDING SOURCE:** Active Community Infrastructure Round 1

**BUDGET:** \$895,000 **EXPENDITURE TO DATE:** \$1,400.60

**SCOPE:** Construct a custom asphalt pump track, pedal park, an exercise equipment zone,

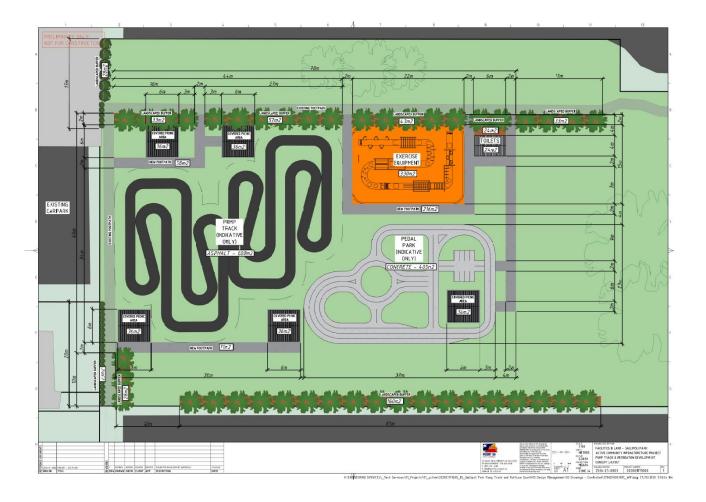
shade shelters, toilets and other associated park furniture for free community use at

Gallipoli Park Mount Isa.

PROGRESS UPDATE: • Development Approval was granted by Council Resolution (Project team awaiting

receipt of Decision Notice)

Noise assessment RFQ has closed and awaiting assessment & award







### 1.6 PAMELA/DEIGHTON/ISA STREET BLACKSPOT

CURRENT STATUS: Design
START DATE: July 2019

EST.COMPLETION DATE: June 2021

**FUNDING SOURCE:** Black Spot Program 2020-21

**BUDGET:** \$400,000 **EXPENDITURE TO DATE:** \$26,864

**SCOPE:** Installation of a dumbbell type

roundabout installation (two roundabouts side-by-side). The proposed installation will keep a fully functioning single lane around the entirety of each roundabout with a future option of closing the median between each apron should

the need arise in the future.

**PROGRESS UPDATE:** Preliminary designs being finalised,

negotiation with infrastructure

infrastructure owners underway.

owners underway.



### 1.7 PAMELA/TRAINOR STREET BLACKSPOT

| CURRENT STATUS:      | Planning  |
|----------------------|---|
| START DATE:          | July 2019   |
| EST.COMPLETION DATE: | June 2021   |
| FUNDING SOURCE:      | Black Spot Program 2020-21                            |
| BUDGET:              | \$100,000   |
| EXPENDITURE TO DATE: | \$17,883  |
| SCOPE:               | Installation of roundabout                            |
| PROGRESS UPDATE:     | Preliminary designs being finalised, negotiation with |







### 1.8 SMART WATER METER

CURRENT STATUS: Planning

START DATE: Sept 2019

EST.COMPLETION DATE: Dec 2021

FUNDING SOURCE: Local Government Grants and Subsidies Program - \$1,766,720.95

MICC - \$1,179,573.96

**BUDGET:** \$2,946,294.91

**EXPENDITURE TO DATE:** \$9558.77

SCOPE: Installation of automatic meter reading devices to all water service connections within

Mount Isa and creation of District Metered Areas (DMA's) to reduce operating costs,

non-revenue water and greater accuracy for the end user.

**PROGRESS UPDATE:** An extension to the funding deadline has been granted. Project deadline is now 31

December 2021.

Internal work has been done to gather all the meter data required for implementation as well as concept designs for the new District Metered Areas (DMA) planned. Jacobs Engineering has been engaged to review existing water network reports,

concept for DMA's and meter data, make a recommendation on the best

implementation method and incorporate this information into a functional specification

and tender documents.

### 1.9 CHRISTMAS IN THE CITY

**CURRENT STATUS:** 100% Complete

START DATE: August 2020

**EST.COMPLETION DATE**: 30 October 2020

FUNDING SOURCE: Council

**BUDGET:** To be finalised

**EXPENDITURE TO DATE:** \$19,162.16

**SCOPE:** To set up and decorate the Council

Christmas tree and decorate the Council Admin Building, Civic Centre and the Camooweal Hall with lights and Christmas décor. Operational works are set to commence early September to be up in time for Christmas carols on

November 13/14.

**PROGRESS UPDATE:** The Christmas Tree and Swags

have all been erected. With lights installed. Security patrols have picked up with 4 extra patrols a night. The weekend the tree was decorated it was vandalised with baubles being thrown around the

town.









### 1.10 SELF-GUIDED BIRD WATCHING

CURRENT STATUS: Planning

START DATE: August 2020

**EST.COMPLETION DATE:** November 2020

FUNDING SOURCE: Maturing the tourism infrastructure pipeline in North West Queensland

**BUDGET:** \$75,000

**EXPENDITURE TO DATE:** \$15,446

SCOPE: Develop self-guided drive and walking trails for visitors and bird watchers which will

support eco-tourism initiatives and enhance the type of tourism activities on offer in Mount Isa. Scope of Works covers the design and implementation of the requested

signage, visitor resources and road markers to identify sites.

**PROGRESS UPDATE:** Council's contractor have recently submitted their draft of the bird watching strategy,

including an analysis of the sites visited with recommendations. This report is still being reviewed internally and will be actioned within the coming weeks with more detailed update to follow. Due to resources and delays, an extension of funding milestones have been requested proposing to give Council until March 2021 with

acquittal due June 2021.







### 1.11 MATERIALS RECOVERY FACILITY (MRF)

CURRENT STATUS: Planning

June 2020 - Planning

START DATE: Jan 2021 – Shed Construction commence

May 2021 - MRF D&C Contract award

Nov 2021 - MRF Construction commence

**EST.COMPLETION DATE:** Nov 2022

**FUNDING SOURCE:** Building Better Regions: - \$6,060,131

**BUDGET:** Planning; - \$150,000

Design and Construct: \$8,801,508

**EXPENDITURE TO DATE:** Nil

SCOPE: Design, Construction and Project Management of a purpose built building to hold a

Material Recovery Facility (MRF), the installation of Material Recovery Equipment as well as construction of laydown areas for recycling residential resource waste

and covered storage of products.

**PROGRESS UPDATE:** Undertaking planning activities:

• Consultant is progressing with work to determine MRF operations best practice including a review of current waste data and composition.

• Consultation has begun with other Councils in the region regarding the possibility of them supplying material to the MRF.

 End market uses are being contacted for potential use/selling of products produced by the MRF.

• Storage Shed Tender is out to market, closing 27<sup>th</sup> October.

The Grant Agreement has been signed off with BBRF.







# 1.12 FAMILY FUN PRECINCT REDEVELOPMENT – STAGE 2

CURRENT STATUS: Planning

START DATE: Construction – Sept 2020

EST.COMPLETION DATE: Dec 2022

FUNDING SOURCE: Building Our Regions (BOR) \$3,756,500, MICC \$1,355,000

**BUDGET:** \$5,111,500

**EXPENDITURE TO DATE:** \$22,378

SCOPE: • I

Installation of new strategically placed shade structures throughout

Security upgrades including fit-for-purpose fencing and lighting

· Re-surfacing and irrigation upgrades in high use areas

Replacement and installation of new play equipment, free exercise

and high impact park furniture throughout.

equipment and high impact park furniture throughout

**PROGRESS UPDATE:** 

 Application for development to assessed under a 'Superseded Planning Scheme' approved

• RFQ's for Lifeguard Fitout & Skatebowl design have been assessed and about to be awarded

Additional RFQ's for Fencing and Shades in development







#### 1.13 **OUTBACK AT ISA MASTERPLAN**

**CURRENT STATUS: Planning** 

August 2020 START DATE:

**EST.COMPLETION DATE:** March 2021

**FUNDING SOURCE:** Maturing the tourism infrastructure pipeline in North West Queensland

**BUDGET:** \$75,000

**EXPENDITURE TO DATE:** \$45,705

SCOPE: Develop a Master Plan for Mount Isa's Outback at Isa facility, to support a

> sustainable future and enhance the economic viability and vibrancy. The report aims to effectively capitalise on opportunities to improve the visual and aesthetic qualities,

amenity and attractiveness of the centre.

**PROGRESS UPDATE:** Stafford Strategy have been awarded the contract, with a kick-off meeting held late

October. A stakeholder workshop is currently being arranged with Council for mid-

November whilst the consultant is conducting site visits.

Project is to be transferred to OPEX expenditure as part of half yearly capital review. Due to resources and delays, an extension of funding milestones has been requested

proposing to give Council until March 2021 with acquittal due June 2021.

#### 1.14 TIP SHOP & WASTE TRANSFER STATION

**CURRENT STATUS: Detailed Design** 

April 2020 **START DATE: EST.COMPLETION DATE:** June 2021

**FUNDING SOURCE:** Works 4 Qld Rd 3 - \$695,076.03

MICC - \$70.000

**BUDGET:** Detailed Design: \$70,000

Construction: \$695,076.03

**EXPENDITURE TO DATE:** DD: \$23.458.76

Con: NIL

SCOPE: Design and construction of new Waste Transfer Station (WTS) and conversion of

existing WTS and tunnel into a tip shop.

**PROGRESS UPDATE:** Currently undergoing detailed design for the new WTS. Safety in Design workshop

along with a 75% design review has been undertaken.

Geotechnical investigation for new WTS site has taken place and report has been

Preliminary costings indicate that only the Waste Transfer Station will be able to be built under the funding. This will require a variation to the funding body and additional

funding from Council to complete the Tip Shop in next years budget.







### 1.16 BARKLY HIGHWAY – PCNP SHARED PATH DESIGN

CURRENT STATUS: Design – 85% Completed

**START DATE:** Feb 2020

EST.COMPLETION DATE: June 2020

**FUNDING SOURCE:** Cycle Network LG Grants \$30,000

Council \$30,000

**BUDGET:** \$60,000

**EXPENDITURE TO DATE:** \$41,658.00

SCOPE: This project will deliver the detailed

design of 3.2km of 2.5-3m wide shared path along the Barkly Highway from the Isa Street/Fourth Avenue intersection to Milne Bay Road. Markham Valley Road will be used as an alternative to the Barkly Highway From Owen Stanley to

Milne Bay.

PROGRESS UPDATE: Council Designer has completed the

preliminary drawings, and has received comments from TMR, upon update and final approval, the Council will go to the market for a

construction contractor.



### 1.17 TRANSFIELD / BRETT AVENUE PCNP SHARED PATH DESIGN & CONSTRUCTION

CURRENT STATUS: Design – 80% Completed

START DATE: Feb 2020 EST.COMPLETION DATE: June 2021

**FUNDING SOURCE:** Cycle Network LG Grants \$70,000

Council \$70,000

**BUDGET:** \$140,000

**EXPENDITURE TO DATE:** \$32,795.00

SCOPE: This project will deliver design and

construction over 390 metres of 2.5-metres-wide shared path along the eastern side of Transfield Avenue and the Northern side of Brett Avenue. Council will continue the design only of Wright Road, which terminates at the intersection of Suter Road for future

staged construction.

**PROGRESS UPDATE:** Final review of the preliminary drawings is

underway after TMR advice, alignment was relocated to the East of transfield and North of Brett due to levels constraints.







### 1.18 SEWER MAIN REPLACEMENT PROGRAM

**CURRENT STATUS:** Procurement stage

START DATE: Dec 2020

EST.COMPLETION

DATE:

June 2021

FUNDING SOURCE: Council

**BUDGET:** \$850,000

EXPENDITURE TO

DATE:

\$4,000

SCOPE: This project will replace poorly performing assets in the

performing assets in the municipality's sewer mains network. The mains were laid from the 1950's and some are now nearing the end of their service life. This project will mitigate any potential risks of catastrophic

failure by renewing failing assets.

PROGRESS UPDATE:

Procurement process has started. Sections of the network will be CCTVed, concentrating on problem areas and trunk sewers, to ascertain the condition of the existing pipes. A replacement/relining program will be prepared based on the condition assessment. In addition, Council staff will be reviewing the condition of manholes, on a similar basis. It is hoped that some pipe condition information can be picked up through this assessment program.









# 1.19 SEWER MAHOLES REPLACEMENT PROGRAM

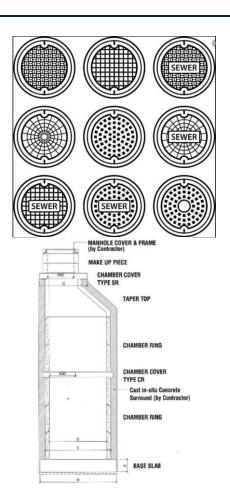
| CURRENT STATUS:      | Procurement stage  |
|----------------------|--|
| START DATE:          | Feb 2021   |
| EST.COMPLETION DATE: | June 2021  |
| FUNDING SOURCE:      | Council  |
| BUDGET:              | \$150,000  |
| EXPENDITURE TO DATE: | \$1,500  |
| SCOPE:               | Refurbish the sewer manholes to ensure continued reliable service of the network |

continued reliable service of the network across the municipality. Update the assets to current MICC Sewer network standards in an efficient and consistent manner.

PROGRESS UPDATE: Council sewer standards have been

updated in line with Industry best practices, and a roll out program has been set out. The procurement process is underway with and will be released to the

market early this new year.



### 1.20 SEWER MAINS INSPECTION PROGRAM

| CURRENT STATUS:      | Roll Out               |
|----------------------|------------------------|
| START DATE:          | Feb 2021               |
| EST.COMPLETION DATE: | June 2021 (continuous) |
| FUNDING SOURCE:      | Council \$100,000      |
|                      |                        |

**BUDGET:** \$100,000

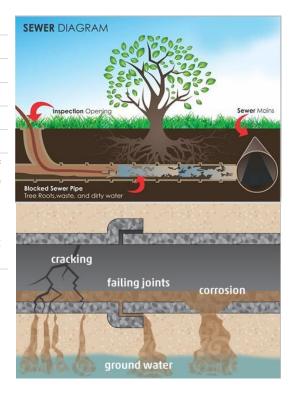
**EXPENDITURE TO DATE:** \$7,500

SCOPE: Coordinated, sequential inspection of all mains and manholes across the

network, and optimisation of assets database. Related to the Mains and manholes refurbishment programs this is the basis of an overall consistent preventive maintenance approach.

PROGRESS UPDATE: The program has been approved and

will start to be delivered under its new format from January 2021, with a dedicated team and members rotation.







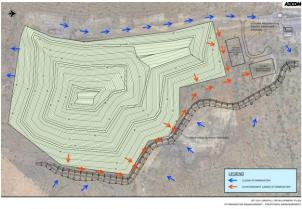
### 1.21 MOUNT ISA LANDFILL STORMWATER DIVERSION

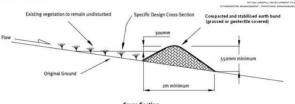
| <b>CURRENT STATUS:</b> | Detailed design                  |
|------------------------|----------------------------------|
| START DATE:            | Dec 2020                         |
| EST.COMPLETION DATE:   | June 2021                        |
| FUNDING SOURCE:        | Council                          |
| BUDGET:                | \$275,000                        |
| EXPENDITURE TO DATE:   | \$2,500                          |
| SCOPE:                 | Design and construct a diversion |

bund to manage the landfill leachate and Stormwater flow to avoid waterways and ground water contamination in compliance with Mount Isa landfill Environmental authority as described in the Mount Isa Landfill site development plan.

PROGRESS UPDATE: The designers have been engaged

and have started the design works, a local surveyor has also been engaged for the set out of the works, Council will go to market in February to award the construction works.

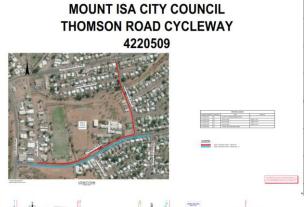


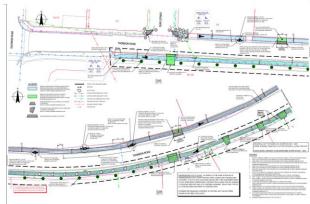


# 1.22 PCNP – THOMSON ROAD STAGE 2

| <b>CURRENT STATUS:</b> | Detailed design   |
|------------------------|---|
| START DATE:            | Dec 2019  |
| EST.COMPLETION DATE:   | June 2021   |
| FUNDING SOURCE:        | Council   |
| BUDGET:                | \$105,000   |
| EXPENDITURE TO DATE:   | \$2,500   |
| SCOPE:                 | Design and construct of the shared footpath along Thomson rd. |
| PROGRESS UPDATE:       | The construction designs have been                            |

The construction designs have been completed, TMR is reviewing the final version, council will award the works in February 2021.







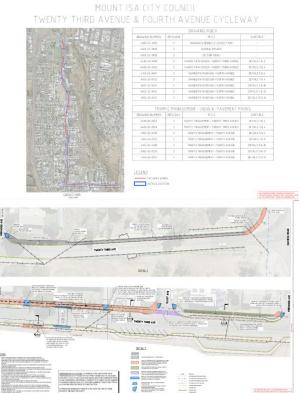


# 1.23 PCNP – TWENTY THIRD AVE

| <b>CURRENT STATUS:</b> | Detailed design  |
|------------------------|--|
| START DATE:            | Dec 2019   |
| EST.COMPLETION DATE:   | June 2021  |
| FUNDING SOURCE:        | Council  |
| BUDGET:                | \$100,000  |
| EXPENDITURE TO DATE:   | \$2,500  |
| SCOPE:                 | Design and construct of the shared footpath along 23 <sup>rd</sup> Avenue. |
| PROGRESS UPDATE:       | The construction designs have been   |

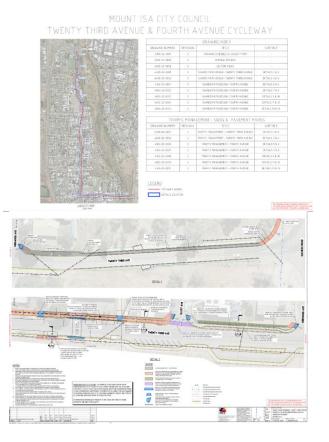
completed, TMR is reviewing the final version, council will award the

works in February 2021.



# 1.24 PCNP – BARKLY HIGHWAY (MARKHAM SECTION)

| <b>CURRENT STATUS:</b> | Detailed design  |
|------------------------|--|
| START DATE:            | July 2019  |
| EST.COMPLETION DATE:   | June 2021  |
| FUNDING SOURCE:        | Council  |
| BUDGET:                | \$100,000  |
| EXPENDITURE TO DATE:   | \$48,300   |
| SCOPE:                 | Design and construct of the shared footpath along Markham Ave and Barkly Highway.  |
| PROGRESS UPDATE:       | The construction designs have been completed, TMR is reviewing the final version, council will award the works in February 2021. |







# 2.1 FUNDING APPLICATIONS AWAITING DECISION

| Fund Name                               | Government Department   | Application Scope  |  | Fund<br>Contribution | Council<br>Contribution |
|---|---|--|--|----------------------|-------------------------|
| Blackspot 2021/22  Vulnerable Road User | Department of Transport and Main Roads  Department of Transport and | Miles Street and Mary Street Intersection Redevelopment Intersection redevelopment involving new centre-median site preparation and construction. Extension of both carriageways existing centre-refuges to clearly align traffic flow and facilitate one-lane access. Installation of a channelized left turn from West onto Mary Street to facilitate the removal of the second traffic lane entering the intersection. Installation of new Stop and Give Way signage at all entrances to intersection, located on adjacent medians. Installation of appropriate warning signs to inform of changed conditions at/within intersection. Directional line marking in all roadway areas affected by proposed changes.  Mount Isa CBD Safer Speeds Investigation | TOTAL STATE OF THE | 255,500              | 87,425                  |
| Program (VRUP)                          | Main Roads  |  |  | 33,000               | 5.,120                  |
|   |   |  | Total  | 305,500              | 87,425                  |

# 2.2 FUNDING AWARDED THIS MONTH

| Fund Name   | Government Department   | Funding<br>Round/Period | Projects                                       | Total Project<br>Budget | Fund<br>Contribution | Council<br>Contribution |
|---|---|-------------------------|--|-------------------------|----------------------|-------------------------|
| Local Roads and Community Infrastructure Program (LRCI) | Department of Infrastructure,<br>Transport Regional Development &<br>Communications | Round 2                 | TBD – Will be programmed into 2021/2022 Budget | 1,161,816               | 1,161,816            | -                       |
|   |   |                         | Total  | 1,161,816               | 1,161,816            | -                       |

# 2.3 FUNDING UNSUCCESSFUL THIS MONTH

Nil



# MOUNT ISA

# 2.4 END OF MONTH STATUS OF ACTIVE FUNDING

| Fund Name  | Government Department   | Funding<br>Round/Period | Projects   | Total Project<br>Budget | Fund<br>Contribution | Council<br>Contribution |
|--|---|-------------------------|--|-------------------------|----------------------|-------------------------|
| Active Community Infrastructure  | Department of Housing and Public Works/ Sport and Recreation                        | Round 1                 | Gallipoli Park Activate Play Space   | 895,000                 | 895,000              | -                       |
| Betterment Program – Flood<br>Damage MICC.0004.1819                          | Queensland Reconstruction<br>Authority  | 2019-2021               | Floodway Construction – Lake Julius  | 516,159                 | 492,159              | 24,000                  |
| Bridgestone Mining Solutions community involvement program                   | Bridgestone Mining Solutions<br>Australia Pty Ltd (Private Non-<br>Government)      | 2019-2020               | The construction of 2 x shade shelters and park table seating at both Sunset Oval and Captain James Cook Oval.   | 34,792                  | 34,792               | -                       |
| Building Better Regions  | Department of Infrastructure,<br>Transport, Cities and Regional<br>Development      | Round 4                 | Recycling Initiative – Materials Recovery Facility   | 8,180,485               | 6,060,131            | 2,120,354               |
| Building Our Regions   | Department of State Development,<br>Manufacturing, Infrastructure and<br>Planning   | Round 5                 | Stage 2 of the Mount Isa Family Fun Precinct Redevelopment   | 4,915,000               | 3,715,000            | 1,200,000               |
| Local Government Grants and Subsidies (LGSSP)                                | Department of Local Government Racing and Multicultural Affairs                     | 2019-21                 | Non-Revenue Water Smart Metering Initiative  | 2,943,958               | 1,766,720            | 1,177,238               |
| Local Roads and Community<br>Infrastructure Program (LRCI)                   | Department of Infrastructure,<br>Transport Regional Development &<br>Communications | Round 1                 | CCTV Implementation Program Camooweal Hall Floor Refurbishment Camooweal Facilities Refurbishment/Upgrades   | 1,009,519               | 1,009,519            | -                       |
| North West Minerals Province   | Department of Innovation and  | 2019-2020               | Development of a Master plan of Outback at Isa facility  | 75,000                  | 75,000               | -                       |
| Economic Transition Strategy   | Tourism Industry Development  |                         | Development of tourism self-guided itinerary to include bird watching  | 75,000                  | 75,000               | -                       |
| Principal Cycle Network Program (PCNP)                                       | Department of Transport and Main Roads  | Round 1, 2018-19        | Thomson Road (Construction)  | 199,900                 | 99,950               | 99,950                  |
| Principal Cycle Network Program (PCNP)                                       | Department of Transport and Main Roads  | 2019-2020               | Barkly Highway Shared Cycle Path Design  | 60,000                  | 30,000               | 30,000                  |
| Principal Cycle Network Program (PCNP)                                       | Department of Transport and Main Roads  | 2019-2020               | Transfield Ave to Wright Rd (Shared off Road Cycle Path) Stage 1   | 140,000                 | 70,000               | 70,000                  |
| Principal Cycle Network Program (PCNP)                                       | Department of Transport and Main Roads  | 2020-21                 | <u>Thomson Road Stage 2 Construction</u> Construction of 670 metres of 2.5 metre wide off road shared path on Thomson Road between Mount Isa-Duchess Road and Transfield Avenue. The project will include a crossing of Burton Street.           | 210,000                 | 105,000              | 105,000                 |
| Principal Cycle Network Program (PCNP)                                       | Department of Transport and Main<br>Roads   | 2020-21                 | Twenty Third Avenue Construction Construction of 600 metres of 2.5 metre wide off road shared path on Twenty Third Avenue between Kirkwood Avenue and Fourth Avenue. The project will include 4 intersection treatments and moving 1 power pole. | 272,727                 | 136,364              | 136,364                 |
| Queensland Black Spot Program  | Department of Transport and Main Roads  | 2020-2021               | Isa / Pamela / Deighton Street Intersection Redevelopment  | 400,000                 | 250,000              | 150,000                 |
| Queensland Black Spot Program  | Department of Transport and Main Roads  | 2020-2021               | Pamela Street and Trainor Street Intersection Redevelopment  | 100,000                 | 100,000              | -                       |
| Reconstruction of Essential<br>Public Asset – Flood Damage<br>MICC.12.18     | Queensland Reconstruction<br>Authority  | 2018-2020               | Regional Road Reconstruction – All Roads   | 4,848,631               | 4,757,900            | 90,713                  |
| Reconstruction of Essential<br>Public Asset – Flood Damage<br>MICC.0005.1819 | Queensland Reconstruction<br>Authority  | 2019-2021               | Regional Road Reconstruction – Mt Oxide, Gunpowder, Urandangi  | 3,135,124               | 3,052,499            | 82,625                  |
| Roads & Transport Alliance TIDS  | Department of Transport and Main Roads via NWQRRTG                                  | 2019-2020               | Funding for various rural roads related projects   | 930,000                 | 465,000              | 465,000                 |
| Roads to Recovery (R2R)  | Department of Infrastructure,<br>Regional Development and Cities                    | 2019-2024               | Funding for various City Streets/ Rural Roads related projects   | 5,047,594               | 5,047,594            | -                       |





| Fund Name                     | Government Department                  | Funding<br>Round/Period | Projects  | Total Project<br>Budget | Fund<br>Contribution | Council<br>Contribution |
|-------------------------------|--|-------------------------|---|-------------------------|----------------------|-------------------------|
| Walking Network Pilot Program | Department of Transport and Main Roads | 2020-2021               | <ul> <li>The program will encompass the following:</li> <li>engage relevant stakeholders</li> <li>develop a walking network plan for the nominated precinct (up to 2km radius around a nominated activity centre)</li> <li>develop a works program (including options, high level cost estimates and priorities)</li> <li>support preparation of required materials for Council approval prepare evaluation plans to assess the impact of projects once complete</li> </ul> | 150,000                 | 150,000              | -                       |
| Works for Queensland Program  | Department of Local Government,        | Round 3, 2019-21        | Medians, Parks & Open Spaces Upgrades – Landscaping and civil maintenance and upgrades  | 900,000                 | 900,000              | -                       |
| (W4Q)                         | Racing and Multicultural Affairs       |                         | Cemetery Upgrades Stage 2 – Construct access and service roads. Installation of irrigation system, landscaping and security fencing   | 600,000                 | 600,000              | -                       |
|                               |  |                         | Tip Sales Shop  | 695,076                 | 695,076              | -                       |
|                               |  |                         | Tanker Waste Receiving Facility – Construct a new facility at the Mount Isa Wastewater Treatment Plant to receive and analyse tanker waste  | 350,000                 | 350,000              | -                       |
|                               |  |                         | Environmental Evaluation of Landfill Site – Establish data required for groundwater monitoring. Construct ground water testing bores  | 250,000                 | 250,000              | -                       |
| Works for Queensland Program  | Department of Local Government         | 2020-2021               | Water main replacement program  | 500,000                 | 500,000              | -                       |
| (W4Q) COVID                   | Racing and Multicultural Affairs       |                         | Sewer main replacement program  | 850,000                 | 730,000              | 120,000                 |
|                               |  |                         | Valve Replacement Program   | 350,000                 | 350,000              | -                       |
|                               |  |                         | Upgrades to Water Reservoirs  | 990,000                 | 990,000              | -                       |
|                               |  | '                       | Total   | 39,623,965              | 33,752,704           | 5,871,244               |

# 2.4 COMPLETED FUNDING

| Fund Name  | Government Department   | Funding<br>Round/Period | Projects   | Total Project<br>Expenditure | Total Project<br>Budget | Fund<br>Contribution | Council<br>Contribution                                     |
|--|---|-------------------------|--|------------------------------|-------------------------|----------------------|---|
| Bridges Renewal Program  | Department of Infrastructure and Regional Development                             | Round 3, 2018-20        | Isa Street Bridge Replacement *Project scope increased to include the roundabout intersection  | 7,687,202                    | 5,739,000               | 3,504,500            | 4,182,702<br>(Includes<br>\$635,000 other<br>State Funding) |
| Building Better Regions Fund<br>(BBRF) – Infrastructure Projects<br>Stream | Department of Industry, Innovation and Science                                    | Round 3, 2019-20        | Captain Cook and Sunset Oval Floodlighting Installation  | 589,985.45                   | 589,859                 | 442,394              | 147,465   |
| Maturing the Infrastructure  | Department of State Development,  | Round 2, 2018-20        | GIS Datasets   | 117,610.25                   | 130,000                 | 130,000              | -   |
| Pipeline Program (MIPP)  | Manufacturing, Infrastructure and Planning  |                         | Mount Isa Transport and Logistics Centre – Feasibility study   | 344,116                      | 345,454.55              | 344,116              | -   |
| North West Minerals Province<br>Economic Transition Strategy               | Department of Innovation and Tourism Industry Development                         | 2019-2020               | Development of a virtual reality experience as part of the Riversleigh Fossil Centre – Big Bird (Dromornithid) LED wall with interactivity | 152,177.22                   | 150,000                 | 150,000              |   |
| Outback Tourism Infrastructure Fund  | Department of Innovation, Tourism Industry Development and the Commonwealth Games | Round 1                 | Riversleigh Fossil Centre Revitalisation   | 2,045,837.88                 | 2,101,213               | 1,230,000            | 815,837.88  |
| Principal Cycle Network Program (PCNP)                                     | Department of Transport and Main<br>Roads   | Round 1, 2018-19        | Thomson Road (Design Only)   | 21,812                       | 40,000                  | 10,906               | 10,906  |
| Principal Cycle Network Program (PCNP)                                     | Department of Transport and Main Roads  | Round 2, 2018-19        | Twenty-third and Fourth Avenue (Design only)   | 38,222.79                    | 45,000                  | 19,111.40            | 19,111.40   |
| Queensland Black Spot Program  | Department of Transport and Main Roads  | 2018-2019               | Camooweal Street/ Mary Street Intersection Upgrade   | 549,957.26                   | 351,000                 | 305,000              | 244,957.26  |
|  |   |                         | Tota   | I \$11,546,921               | \$9,491,527             | \$6,136,027          | \$5,420,980   |





Report date: 03/01/2021 51% of year elapsed

# 3.1 TECHNICAL SERVICES

| Cost Centre |                    | Annual          |                    | YTD           |                   |               |              | This Month    |                   |              |              |         |
|-------------|--------------------|-----------------|--------------------|---------------|-------------------|---------------|--------------|---------------|-------------------|--------------|--------------|---------|
| No.         | Description        | Budget          | Budget<br>Depleted | Budget        | Actual<br>Expense | Variance      | Status       | Budget        | Actual<br>Expense | Variance     | Status       | Comment |
| 5100-2110   | Technical Services | \$ 1,555,000.00 | 33%                | \$ 796,671.23 | \$ 516,387.00     | \$ 280,284.23 | Under Budget | \$ 157,630.14 | \$ 117,621.00     | \$ 40,009.14 | Under Budget |         |
|             | Total              | \$1,555,000.00  | 17%                | \$ 502,712.33 | \$ 268,629.00     | \$ 234,083.33 | Under Budget | \$ 110,767.12 | \$ 62,649.00      | \$ 48,118.12 | Under Budget |         |

# 3.2 RURAL & URBAN – MOUNT ISA OPERATIONS

| Cost Centre |                                | Annual YTD This Month |                    |                |                   |              |              |               |                   |              |              |         |
|-------------|--------------------------------|-----------------------|--------------------|----------------|-------------------|--------------|--------------|---------------|-------------------|--------------|--------------|---------|
| No.         | Description                    | Budget                | Budget<br>Depleted | Budget         | Actual<br>Expense | Variance     | Status       | Budget        | Actual<br>Expense | Variance     | Status       | Comment |
| 5500-2311   | Urban Pavement & Drainage Main | \$ 1,611,000.00       | 47%                | \$ 825,361.64  | \$ 752,647.00     | \$ 72,714.64 | Under Budget | \$ 163,306.85 | \$ 137,601.00     | \$ 25,705.85 | Under Budget |         |
| 5516-2715   | Street Cleaning Mount Isa      | \$ 489,000.00         | 48%                | \$ 250,528.77  | \$ 233,960.00     | \$ 16,568.77 | Under Budget | \$ 49,569.86  | \$ 39,628.00      | \$ 9,941.86  | Under Budget |         |
|             | Total                          | \$2,100,000.00        | 47%                | \$1,075,890.41 | \$ 986,607.00     | \$ 89,283.41 | Under Budget | \$ 212,876.71 | \$ 177,229.00     | \$ 35,647.71 | Under Budget |         |

# 3.3 RURAL & URBAN – CAMOOWEAL OPERATIONS

| Cost Centre | Cost Centre Ar               |             | Annual             |               | YTD               |              |              |              |                   |              |              |         |
|-------------|------------------------------|-------------|--------------------|---------------|-------------------|--------------|--------------|--------------|-------------------|--------------|--------------|---------|
| No.         | Description                  | Budget      | Budget<br>Depleted | Budget        | Actual<br>Expense | Variance     | Status       | Budget       | Actual<br>Expense | Variance     | Status       | Comment |
| 9500-2301   | Camooweal Aerodrome          | \$ 54,000.0 | 0 48%              | \$ 27,665.75  | \$ 25,880.00      | \$ 1,785.75  | Under Budget | \$ 5,473.97  | \$ 1,435.00       | \$ 4,038.97  | Under Budget |         |
| 9500-2302   | Camooweal Cemetery           | \$ 14,000.0 | 0 50%              | \$ 7,172.60   | \$ 6,954.00       | \$ 218.60    | Under Budget | \$ 1,419.18  | \$ 1,919.00       | -\$ 499.82   | Over Budget  |         |
| 9500-2303   | Camooweal Garbage Collection | \$ 92,224.0 | 0 29%              | \$ 47,249.01  | \$ 26,519.00      | \$ 20,730.01 | Under Budget | \$ 9,348.73  | \$ 5,551.00       | \$ 3,797.73  | Under Budget |         |
| 9500-2304   | Camooweal Parks/Trees        | \$ 97,000.0 | 0 59%              | \$ 49,695.89  | \$ 57,679.00      | -\$ 7,983.11 | Over Budget  | \$ 9,832.88  | \$ 12,372.00      | -\$ 2,539.12 | Over Budget  |         |
| 9500-2305   | Camooweal Refuse Tip         | \$ 80,248.0 | 0 3%               | \$ 41,113.36  | \$ 2,576.00       | \$ 38,537.36 | Under Budget | \$ 8,134.73  | \$ 1,707.00       | \$ 6,427.73  | Under Budget |         |
| 9500-2306   | Camooweal Street Cleaning    | \$ 43,000.0 | 0 67%              | \$ 22,030.14  | \$ 29,015.00      | -\$ 6,984.86 | Over Budget  | \$ 4,358.90  | \$ 3,598.00       | \$ 760.90    | Under Budget |         |
| 9500-2307   | Camooweal Local Laws         | \$ 6,000.0  | 0 24%              | \$ 3,073.97   | \$ 1,431.00       | \$ 1,642.97  | Under Budget | \$ 608.22    | \$ 20.00          | \$ 588.22    | Under Budget |         |
|             | Total                        | \$386,472.0 | 39%                | \$ 198,000.72 | \$ 150,054.00     | \$ 47,946.72 | Under Budget | \$ 39,176.61 | \$ 26,602.00      | \$ 12,574.61 | Under Budget |         |



## MOUNT ISA

#### 3.4 WORKSHOP – PLANT AND EQUIPMENT MAINTENANCE

| Cost Centre |                              | Annual                      |                    | YTD            |                   |                | This Month   |               |                   |               |              |         |
|-------------|------------------------------|-----------------------------|--------------------|----------------|-------------------|----------------|--------------|---------------|-------------------|---------------|--------------|---------|
| No.         | Description                  | Budget<br>(To be finalised) | Budget<br>Depleted | Budget         | Actual<br>Expense | Variance       | Status       | Budget        | Actual<br>Expense | Variance      | Status       | Comment |
| 2310-2331   | Wages for Council Equipment  | \$ 979,307.00               | 32%                | \$ 501,727.15  | \$ 311,941.00     | \$ 189,786.15  | Under Budget | \$ 99,272.22  | \$ 46,257.00      | \$ 53,015.22  | Under Budget |         |
| 2310-2332   | Fuel Expenses                | \$ 630,000.00               | 43%                | \$ 322,767.12  | \$ 270,601.00     | \$ 52,166.12   | Under Budget | \$ 63,863.01  | \$ 31,019.00      | \$ 32,844.01  | Under Budget |         |
| 2310-2333   | Vehicle Damages              | \$ 40,000.00                | 21%                | \$ 20,493.15   | \$ 8,315.00       | \$ 12,178.15   | Under Budget | \$ 4,054.79   | \$ 438.00         | \$ 3,616.79   | Under Budget |         |
| 2310-2334   | Vehicle Parts                | \$ 430,000.00               | 37%                | \$ 220,301.37  | \$ 158,618.00     | \$ 61,683.37   | Under Budget | \$ 43,589.04  | \$ 37,883.00      | \$ 5,706.04   | Under Budget |         |
| 2310-2335   | Tyres and Batteries          | \$ 125,000.00               | 37%                | \$ 64,041.10   | \$ 46,512.00      | \$ 17,529.10   | Under Budget | \$ 12,671.23  | \$ 7,642.00       | \$ 5,029.23   | Under Budget |         |
| 2310-2336   | External Labour & Parts      | \$ 110,000.00               | 204%               | \$ 56,356.16   | \$ 224,156.00     | -\$ 167,799.84 | Over Budget  | \$ 11,150.68  | \$ 37,109.00      | -\$ 25,958.32 | Over Budget  |         |
| 2310-2337   | Rego & Insurance             | \$ 195,000.00               | 3%                 | \$ 99,904.11   | \$ 5,579.00       | \$ 94,325.11   | Under Budget | \$ 19,767.12  | \$ 5,476.00       | \$ 14,291.12  | Under Budget |         |
| 2310-2401   | Floating Plant & Loose Tools | \$ 30,000.00                | 81%                | \$ 15,369.86   | \$ 24,446.00      | -\$ 9,076.14   | Over Budget  | \$ 3,041.10   | \$ 12,283.00      | -\$ 9,241.90  | Over Budget  |         |
|             | Total                        | \$2,539,307.00              | 41%                | \$1,300,960.02 | \$1,050,168.00    | \$ 250,792.02  | Under Budget | \$ 257,409.20 | \$ 178,107.00     | \$ 79,302.20  | Under Budget |         |

FOLDER ID: 4650 Page | 22

## technical services





#### 4.1 CUSTOMER APPLICATIONS RECEIVED THIS MONTH

| Classification category                        | Awaiting outcome | Approved | Rejected | Total |
|--|------------------|----------|----------|-------|
| Dial Before You Dig                            | 0                | 29       | 0        | 29    |
| Build Over Sewer                               | 1                | 0        | 0        | 1     |
| Heavy Vehicle Permits (NHVR)                   | 11               | 19       | 7        | 37    |
| Works on Council Property                      | 2                | 0        | 0        | 2     |
| Temporary Road Closure/<br>Special Event       | 0                | 0        | 0        | 0     |
| LAAN (Request to Waive<br>Notification Period) | 1                | 0        | 0        | 1     |
| Total  | 15               | 48       | 7        | 69    |

#### 4.2 CUSTOMER ENQUIRIES RECEIVED THIS MONTH

| Classification category | Answered |
|-------------------------|----------|
| General                 | 3        |
| Total                   | 5        |

#### 4.3 CUSTOMER SERVICE REQUESTS RECEIVED THIS MONTH

| Classification category | Actioned |
|-------------------------|----------|
| Asset Information       | 7        |
| Signage                 | 1        |
| Project request         | 1        |
| Total                   | 9        |

#### 4.4 COMPLAINTS PROCESSED THIS MONTH

NIL

FOLDER ID: 4650 Page | 23



#### **URBAN PAVEMENT & DRAINAGE MAINTENANCE 5.1**

|                           | Item                  | Quantity           | Units          | Notes   |
|---------------------------|-----------------------|--------------------|----------------|---|
|                           | No. of Potholes       | 334                | Item           | Jet patcher has been out of operation for 4weeks in the months of November and December.  |
| Patching                  | Litres Emulsion       | 2844.12            | Litres         |   |
| Pat                       | Aggregate (7mm)       | 17.69              | m <sup>3</sup> |   |
|                           | Plant Mix(cold mix)   | 2462.9             | kg             |   |
| 5                         | White Paint           | 620                | Litres         | Line marking has picked up in the months of November and December   |
| Line                      | Yellow Paint          | 80                 | Litres         | to get ready for the wet season to make sure the lines are visible.   |
| Z L                       | Black Paint           | 0                  | Litres         |   |
|                           | Glass Beads           | 360                | kg             |   |
|                           | Repaired Signs        | 7                  | Item           | Signs have been knocked down or damaged by the elements such as wind loosening bolts etc.   |
| Signs                     | Replacement<br>Signs  | 6                  | Item           | Signs have been either damaged beyond repairs or have become obsolete due to changing standards.  |
|                           | Vandalized Signs      | 6                  | Item           |   |
|                           | New signs             | 32                 | Item           | New school and anti-dumping signs   |
| Watering/D<br>ust Control | Dust Suppression      | 6 loads<br>per day | -              | Dust suppression continues as normal for the month of November and December due to the dry conditions. The back road to Healy Estate is being watered daily. Also carting water to the Gunpowder Road and Old May Downs Road. |
| 5                         | Rosmech               | 1899               | Km             | Street sweeping has continued for the month of November and   |
| Street                    | Sweeper (Unit<br>345) | 91.3               | Tonnes         | December with one sweeper has been down. Sweeping has been carried out in both the CBD and outer city streets. We have cleaned up   |
| S. S.                     | Schwarze A4           | 198                | Km             | areas affected by storms. Unit 343 has been off the road for 6weeks   |
| 0,                        | Storm (Unit 343)      | 9                  | Tonnes         | Offic 343 flas been on the road for oweeks  |
|                           | Reseal<br>Footpaths   |                    |                | Reseal program completed around town Repairs to sections of footpaths completed   |



Dirt removed from Twenty Third Avenue Crossing



Dirt removed from Alma Street Crossing

FOLDER ID: 4650 Page | 24

# CAMOOWEAL STATISTICS



#### **5.2** COUNTRY ROAD MAINTENANCE/RURAL CONSTRUCTION

| Road                                 | Total<br>Length of<br>Road | Effected<br>Length | Notes  |  |
|--------------------------------------|----------------------------|--------------------|--|--|
| Camooweal end of<br>Urandangi Road   | 123 kms                    | 27 kms             | Bush crew have resheeting the Camooweal end of Urandangi road. This has been completed.              |  |
| Urandangi Road                       | 123 kms                    | 15klm              | Brush crews have graded a 15km section of bull dust and topping with gravel. This has been completed |  |
| Old May Downs<br>Rd.<br>Gunpowder Rd |                            |                    | Completed seal section   |  |

FOLDER ID: 4650 Page | 25

#### CAMOOWEAL STATISTICS



#### 6.1 CAMOOWEAL AERODROME

Maintenance grade have been implemented on the road around the airport fence line in preparation for the wet season.

#### 6.2 CAMOOWEAL CEMETERY

There have been no changes to the general maintenance of the cemetery for the period of November/December 2020.

#### 6.3 CAMOOWEAL GARBAGE COLLECTIONS

Garbage collection continues as usual for the period of November and December 2020. We have removed 30 loads of excess rubbish from the bin area.

#### 6.4 CAMOOWEAL PARKS / TREES / HALL

General maintenance and servicing of the public areas continued for the month. Irrigation has been fixed around the cricket pitch and grass has started to grow. Waiting for the NRL posts to turn and be erected on the site.

#### 6.5 CAMOOWEAL REFUSE TIP

Monthly maintenance of clearing overgrown grass and shrubs continue as normal.

#### 6.6 CAMOOWEAL STREET CLEANING

Street cleaning operations were ongoing with tourists travelling by caravans starting to move again.

#### 6.7 Other Works

November/December period assisted Police to recover two vehicles who had become stuck in the mud and repaired some washouts on the road caused by the recent storms.





FOLDER ID: 4650 Page | 26

### SECTION STATISTICS



#### 7.1 SIGNAGE AND SAFETY

#### 7.1.1 Safety Incidents

Zero safety incidents for the months of November and December

#### 7.1.2 Safety/Maintenance

- Regular discussions have taken place regarding COVID-19 and health and safety.
- Material sales area have been restructured to improve dust and contamination.

#### 7.2 LABORATORY OPERATIONS

#### 7.2.1 Concrete Testing

Concrete testing will begin on new product

#### 7.2.2 Material Testing

Compression testing

#### Sieve Analysis testing

Zero sieve testing completed

#### Organics Testing

Zero Organics testing has been recorded however we have had brought in a new product which will reduce contamination issues

#### 7.3 MATERIAL HANDLING AND RECENT WORKS

| Materials/ Equipment                       |       | This Month (m³) | YTD (m³) | Notes |
|--|-------|-----------------|----------|-------|
| Sands and C/Dust                           |       | 153.85          | 758.15   |       |
| 20mm and 10mm Rundown and Cover Aggregates |       | 110.95          | 1354.54  |       |
| Ballast and Over Size Rock                 |       | 0               | 639.7    |       |
| General Fill and Road base                 |       | 18              | 338.71   |       |
| Topsoils                                   |       | 310.38          | 630.23   |       |
| Concrete Blends and Ready Mix              |       | 15.3            | 815.24   |       |
|  | Total | 608.48          | 4536.57  |       |

FOLDER ID: 4650 Page | 27





#### **ACTIVITY SUMMARY** 8.1

Towards the end of the year the Workshop department received a steady stream of scheduled maintenance and a decreased amount of repair jobs. This gave the team a chance to schedule in routine maintenance for rural fleet and ensures that plant equipment is functional throughout the wet season. Preparations for the wet season include regular upkeep of the Parks and Gardens tools to ensure the smooth carry out of maintenance of high growth areas during the

wetter months. Below is a summary of the major focuses during the

months of November and December:

The team are continuing to be mindful of segregating waste and they are continuing to work on reducing environmental impact through proper disposal practises.

- Toolbox meetings of the past months have focused on improving visitor safety and awareness of workshop operations.
- As temperatures peak during the hotter months the team has been focusing hydrating sufficiently and working safely in a hot environment.

The Workshop continue to regularly service and maintain council fleet. The most notable repairs conducted in the months of November and December include the repair and modification of an OZ Road Bitumen Patching Machine.



A plate lifter was fitted to the Oz Road Bitumen Patching Machine to reduce the risk of injury to the operator and allow for smother operation of the vehicle. This was an important task as the Bitumen patching machine is a valuable piece of equipment in maintaining public roads.

Parks and Gardens Lawn Mowers and equipment have spent ample time in the Workshop for maintenance and repairs in the build up to the Wet Season.

The workshop Electronics Technician is continuing to improve technology used in the council fleet. Two- Way Radio communication systems are regularly checked and maintained. Radio communications set up in council vehicles are widely used in day-to -day operations. Reverse cameras are also continuing to be modified for vehicles with limited rear view and blind spots caused by mounted equipment. This action aims to improve safety while operating vehicles and reduce the risk of damages occurring.

|                  | Materials/ Equipment                                | Responsible Officer | Quantity | Notes   |
|------------------|---|---------------------|----------|---|
|                  | Scheduled Services (includes routine safety checks) | T/L Maintenance     | 80       | Routine services and check overs.   |
| rvices           | Trucks Repairs                                      | T/L Maintenance     | 48       | Repairs to trucks such as refuse, tippers, sweepers, etc.                 |
| Se               | Car Repairs   | T/L Maintenance     | 22       | Repairs to light fleet vehicles.  |
| General Services | Earthmoving Equipment<br>Repairs                    | T/L Maintenance     | 11       | Repairs to graders, loaders, etc.   |
| <b>.</b>         | Small Plant Repairs                                 | T/L Maintenance     | 28       | Repairs on mowers, chainsaws, generators, etc.                            |
|                  | Electrical Faults                                   | T/L Maintenance     | 34       | Includes light fixtures, radio installs, etc.                             |
| nts              | Tyres   | T/L Maintenance     | 9        | Tyre replacements and puncture repairs.                                   |
| one              | Engines / Transmission                              | T/L Maintenance     | 3        |   |
| Components       | Bodywork  | T/L Maintenance     | 3        | Includes work conducted on body or adjustments made to vehicle/equipment. |
|                  | Leaks   | T/L Maintenance     | 5        | Any liquid, air, hydraulic or oil leaks.                                  |
|                  | -   | Total               | 189      | Total repairs and services.   |

FOLDER ID: 4650 Page | 28



Figure 2: Works conducted on the Oz Road Bitumen Patching Machine to retrofit a plate lifter, improving safe operation for the operator.





Figure 1: Oz Road Bitumen Patching Machine for modification.

FOLDER ID: 4650 Page | 29



TO The Mayor, Deputy Mayor and Councillors
OFFICER Interim Director, Infrastructure Services
AGENDA 27.01.2021 Council Ordinary Meeting

FOLDER ID 4704

**SUBJECT** Civic Centre Remedial Works Update

**LOCATION** Civic Centre

#### EXECUTIVE SUMMARY

Urgent remediation works to the Civic Centre were identified in March 2020 to ensure the safety of staff and the public. The Civic Centre was closed in early April 2020. Remedial projects were scoped, approved and budgeted in June 2020. Works are now well underway and expected to complete by April 2021. Management will be able to re-open parts of the centre in a limited capacity from early January 2021, if required.

#### OFFICER'S RECOMMENDATION

**THAT** Council receive and note the Civic Centre Remedial Works update.

Or

THAT Council does not receive and note the Civic Centre Remedial Works update.

#### **BUDGET AND RESOURCE IMPLICATIONS**

There is an approved 2020/2021 Capital Works Budget of \$700k for this program of work. There is low risk of exceeding budget or timeframe. All works except for the toilet refurbishment have now been contracted and terms include financial penalties for late delivery.

#### **BACKGROUND**

Investigations in March 2020 identified significant safety and maintenance issues with the Civic Centre including:

- External soffit collapsed in areas & high risk of the remainder collapsing.
- Non-compliance of fire services.
- Internal operable walls in disrepair and at risk of collapsing.
- Auditorium floorboards broken and unsafe.
- External shade sails deteriorated and collapsing.
- External entrance copper doors deteriorated and inoperable.
- Toilets in disrepair and requiring upgrading of hardware fittings.

The building was approved to be closed by the then Chief Executive Officer in early April 2020 due to safety risks and a capital works project was approved for the 2020-2021 year.

There were significant delays caused by finding soffit materials that met Heritage requirements. Initial attempts to engage the market as a single bundle of works resulted in a poor pricing outcome. On 8 September 2020, Council was briefed on progress and on 14 October 2020, a report was put to Council and resolved a procurement process that ensured value for money was achieved. This resulted in Council procuring the soffit materials direct from the supplier and issuing separate works contracts for the various trade components.

Council is currently proposing a reopening date of 15 March 2021.

An update on works in progress is as follows:





| Copper Doors                          | Completed on 15.12.2020       |
|---------------------------------------|-------------------------------|
| Electrical Fire Compliance            | Completed on 23.12.2020       |
| Fire Detection                        | Completed on 15.12.2020       |
| Replace Auditorium broken floorboards | Completed on 13.12.2020       |
| Auditorium floor sanding and polish   | Completed on 11.01.2021       |
| New electrical soffit fittings        | To be completed by 12.03.2021 |
| New soffit CCTV                       | To be completed by 12.03.2021 |
| Shade Sail Replacement                | To be completed by 12.03.2021 |
| Soffit Replacement                    | To be completed by 12.03.2021 |
| Toilets upgrade                       | To be completed by 12.03.2021 |
| Final Clean                           | To be completed by 14.03.2021 |
| Fire Hydrant Hydraulics Compliance    | To be advised                 |

Furthermore, Management intend to install temporary overhead hoarding protection to all fire entries and exits for a budget cost of \$8,000. This will allow ground levels of the building to be re-opened for limited use from 11/01/2021. No access will be possible to level 1 until completion of Soffit repairs.

#### **LINK TO CORPORATE PLAN**

*People and Community* – To establish safe and healthy communities with a strong sense of identity which supports the people and groups who work, live, play and visit here.

Services and Infrastructure – To establish innovative and efficient infrastructure networks that services the local communities and industries.

#### **CONSULTATION (Internal and External)**

Extensive consultation has taken place between Executive Management, Council's procurement team, MICCOE as well as internal and external contractors.

#### **LEGAL CONSIDERATIONS**

All contractors agreements have clauses outlining deadline requirements and liquidated damages of \$500 per day, should these deadlines not be met. Here are not legal obligations between MICCOE and external parties.

#### **POLICY IMPLICATIONS**

There are no policy implications with this remedial works.

#### **RISK IMPLICATIONS**

There was Health and Safety risks to the public which were identified, therefore, the building has been closed to the public.

#### **HUMAN RIGHTS CONSIDERATIONS**

Consideration has been given to all human rights relevant as per Council's Human Rights Policy.

#### **ATTACHMENTS**

Nil

| Report Prepared by:                       | Report Authorised by:                     |  |
|---|---|--|
| Interim Director, Infrastructure Services | Interim Director, Infrastructure Services |  |
| 15.01.2021                                | 15.01.2021                                |  |





TO The Mayor, Deputy Mayor and Councillors
OFFICER Interim Director, Infrastructure Services
AGENDA 27.01.2020 Council Ordinary Meeting

**FOLDER ID** 119022

**SUBJECT** Procurement of Waste Collection Trucks

**LOCATION** Not Applicable

#### **EXECUTIVE SUMMARY**

Council operates three (3) garbage trucks to undertake its domestic collection, two (2) of the trucks are seven (7) years old and at the point where they need to be replaced. It is proposed to replace the third truck, next financial year. Seven (7) years is acknowledged as around the optimum time that garbage trucks in full time operational use should be replaced, typically trucks beyond this age are used as backup units.

Waste collection is one of Council's most critical services and having plant that is reliable and efficient is vital.

#### OFFICER'S RECOMMENDATION

**THAT** Council in compliance with the *Local Government Act 2009*, chapter 1, section 4 (2) *The Local Government Principles (b)* 'sustainable development and management of assets and infrastructure and <u>delivery of effective services'</u>, awards the procurement of two (2) Waste Collection Trucks to Tony Ireland Isuzu, Garbutt, Queensland, 4814 in the amount of \$657,985.12 (excluding GST).

Or

THAT Council does not proceed with the procurement of the two (2) Waste Collection trucks.

#### **BUDGET AND RESOURCE IMPLICATIONS**

Council forecast an expenditure in the 2020/2021 capital works budget of \$726,000. The actual cost of the two (2) new units under the recommended tender is \$657,985.12 (excluding GST), noting that this cost does not take into account the trade in offered of a total of \$94,000 for the two (2) old units.

#### **BACKGROUND**

Council's procurement team tendered through the Local Buy Vendor Panel categories – Specialist Trucks and Bodies NPN1.15, and Trucks NPN04-13.

The tender was opened on 28 July 2020 and closed on 11 August 2020.

Due to staff changes and shortages, the evaluation was delayed but was concluded in December 2020.

Staff from the procurement team requested that the submission validity date to be extended until 31 January 2021 to allow consideration for award of the contract at the ordinary meeting of Council on 27 January 2021. This was agreed to by all respondents.

There were three (3) responses submitted to procurement via the Local Buy Vendor Panel:

- Bucher Municipal Pty Ltd via Trucks Specialised Bodies and Trailers NPN 1.15
- Superior Pak Pty Ltd via Trucks Specialised Bodies and Trailers NPN 1.15
- Tony Ireland Isuzu via Trucks (Cab Chassis)





The Isuzu vehicles met all the key criteria that have been outlined in the brief. The strength of the Isuzu submission was:

Tony Ireland Isuzu (Quote: 8935/2)

- GST Exclusive price \$328,992.566 each
- Trade in \$94,000
- Isuzu FVD 165-300 7.8L 6 speed auto
- Superior Pak
- Estimated 5-6 months
- Warranty 24 month 5000hour

2 x units = \$657,985.12 (excluding GST)

Bucher Municipal Pty Ltd (Quote: SL18)

- Excluding GST price \$335,043.44 each
- Trade in \$55,000
- 20-24 weeks delivery from Melbourne
- Warranty 12 month 2500hour

2 x units = \$670,086.88 (excluding GST)

The Superior Pak Pty Ltd tender was for the compaction unit only and the preferred tenderer will be utilising an Superior Pak Pty Ltd unit.

The submission by Tony Ireland Isuzu met the specification, is the most cost effective and did offer a better warranty period and trade in.

#### **Evaluation Criteria**

Quantitative:

| Criteria | Weight |
|----------|--------|
| Price    | 60%    |

#### Qualitative:

| Criteria                          | Weight |
|-----------------------------------|--------|
| Understanding of the requirements | 35%    |
| Local Business Content            | 5%     |

All quotations received were within the Australian Standards for these vehicles.

#### **LINK TO CORPORATE PLAN**

The work referred to in this report supports Priority 3.1 "Ensure well maintained and reliable infrastructure networks" – Services and Infrastructure of the Corporate Plan.

#### **CONSULTATION (Internal and External)**

Internal consultation was held with the Acting Director of Engineering Services, Interim Manager of Waste Management, Team Leader of Waste Management, Team Leader of Workshop and the Procurement team.

#### **LEGAL CONSIDERATIONS**

Local Government is charged with the responsibility to provide effective services as per the Local Government Act 2009 – Local Government Principles - *delivery of effective services*.





#### **POLICY IMPLICATIONS**

Council's procurement policy has been adhered to.

#### **RISK IMPLICATIONS**

Delays in delivery and diminished service to community.

#### **HUMAN RIGHTS CONSIDERATIONS**

Proper consideration has been given to all human rights relevant as per Council's Human Rights Policy.

#### **ATTACHMENTS**

Nil

| Report Prepared by:     | Report Authorised by:   |
|-------------------------|-------------------------|
| Interim Director        | Interim Director        |
| Infrastructure Services | Infrastructure Services |
| 14.01.2021              | 14.01.2021              |





TO The Mayor, Deputy Mayor and Councillors
OFFICER Interim Director, Infrastructure Services
AGENDA 27.01.2021 Council Ordinary Meeting

FOLDER ID 4696

**SUBJECT** Camooweal Town Hall Civil and Restumping Works

**LOCATION** Camooweal

#### **EXECUTIVE SUMMARY**

The work to replace the stump footings of the Camooweal Town Hall is a matter of priority as the existing footings have become dilapidated and are structurally inadequate. The proposal to restump the hall meets with the conditions for an Exemption Certificate application to the Queensland Department of Environment and Science (DES), Heritage Branch.

#### OFFICER'S RECOMMENDATION

**THAT** Council in compliance with the *Local Government Act 2009 Chapter 1 section 4 (2) The Local Government Principles (b) 'sustainable development and management of assets* and infrastructure and delivery of effective services', awards the contract for rectification works at the Camooweal Hall to Auzscot Constructions in accordance with their tender submission of \$546,619.00.

Or

THAT Council does not award the contract for rectification works at the Camooweal Hall to Auzscot Constructions.

#### **BUDGET AND RESOURCE IMPLICATIONS**

The works are to be funded as depicted in the table below.

| TOTAL     | COUNCIL   | STATE     | ACTUAL SPEND |  |  |
|-----------|-----------|-----------|--------------|--|--|
| \$562,561 | \$112,561 | \$450,000 | \$562,561    |  |  |

#### **BACKGROUND**

Having recognised the need for the replacement of the stump footings of the Camooweal Town Hall was a priority requirement due to structural inadequacy and dilapidation, the Councils Manager for Building, Construction, Facilities, and Infrastructure raised a request for tender for the restumping works. The scope of work was compiled by Extent Heritage Advisors.

The tender was advertised, released on 31 October 2020, and closed on 24 November 2020.

There were two submissions as follows: Auzscot Constuctions-\$546,619 Clancy Corporation-\$690,538 Amounts are GST exclusive.

Council has a total budget provision of \$909,519 for the Camooweal Hall noting that a contingency provision for this project needs to be allowed for and further works on the hall are proposed once this project is complete.

Auzscot Constructions has an office in Cloncurry and has previously undertaken work in Camooweal for the State Government





#### **EVALUATION CRITERIA**

Quantitative:

| Criteria | Weight |
|----------|--------|
| Price    | 30%    |

#### Qualitative.

| Criteria                                | Weight |
|---|--------|
| Compliance to Specification/Capability  | 40%    |
| OH&S management & Environmental Systems | 20%    |
| Local Business Content                  | 10%    |

#### LINK TO CORPORATE PLAN

The work referred to in this report supports Priority 3.1 "Ensure well maintained and reliable infrastructure networks" – Services and Infrastructure of the Corporate Plan.

#### **CONSULTATION (Internal and External)**

Internal consultation was held with the Manager – Building, Construction, Facilities, Insurances, Executive Director, and the A/Director – Engineering.

#### **LEGAL CONSIDERATIONS**

Local Government is charged with the responsibility to provide effective services as per the Local Government Act 2009 – Local Government Principles – *Sustainable development and management of assets and infrastructure, and delivery of effective services.* 

#### **POLICY IMPLICATIONS**

Council's procurement policies have been adhered to throughout this tendering process.

#### **RISK IMPLICATIONS**

There was Health and Safety risks to the public which were identified, therefore, the building has been closed to the public.

#### **HUMAN RIGHTS CONSIDERATIONS**

Consideration has been given to all human rights relevant as per Council's Human Rights Policy.

#### **ATTACHMENTS**

Nil

| Report Prepared by:     | Report Authorised by:   |
|-------------------------|-------------------------|
| Interim Director        | Interim Director        |
| Infrastructure Services | Infrastructure Services |
| 05.01.2021              | 05.01.2021              |





TO The Mayor, Deputy Mayor and Councillors
OFFICER Interim Director, Infrastructure Services
AGENDA 27.01.2021 Council Ordinary Meeting

**FOLDER ID** 117797

SUBJECT Recycling Storage Shed
LOCATION Waste Management Facility

#### **EXECUTIVE SUMMARY**

Mount Isa City Council invited tenders for design, supply and installation of a shed to storage recycled material that will be sorted through the Materials Recovery Facility (MRF). The tender was released on the 3 October 2020, closing at 10am on the 28 October 2020. A thorough evaluation process has been undertaken and we now wish to award the successful contractor a contract to proceed.

#### OFFICER'S RECOMMENDATION

<u>THAT</u> Council award the Design, Supply and Install Recycling Storage Shed RFT / 2020-5 ES to Richardson Building Service for the amount of \$308,450.00 excl. GST with approval to negotiate any relevant variations within the project's approved budget.

Or

<u>THAT</u> Council does not proceed with awarding the Design, Supply and Install Recycling Storage Shed RFT / 2020-5 ES to Richardson Building Service.

#### **BUDGET AND RESOURCE IMPLICATIONS**

The design, supply and install of the recycling storage shed is part of the Mount Isa City Council Recycling Initiative Project (Reference #77) which includes the Materials Recovery Facility. Seventy Five Percent (75%) External Funding (\$6.06M) has been secured from the Commonwealth Government Department of Infrastructure, Transport, Regional Development and Communications, managed by the Department of Industry, Science, Energy and Resources, as part of the Building Better Regions Fund (BBRF) Infrastructure Stream Round 4 with the aim of driving economic growth and building stronger regional communities into the future. Council have approved the project budget in the Council's 2020/21 FY Capital Works Program.

#### **BACKGROUND**

Mount Isa City Council (MICC) oversees the operation of the waste management facility on Lot 73 Jessop Drive, comprising a waste transfer station, resource recovery and landfill.

MICC has recently applied for and been granted government funding for a recycling initiative at the waste management facility.

The aim of the recycling initiative is to facilitate a recycling process within the Mount Isa region with the intention of diverting waste from landfill and creating more sustainable jobs for the future.

#### REQUEST FOR TENDER

Mount Isa City Council invited submissions from qualified and experienced Contractors to Design, Supply and Install the recycling storage shed. The purpose of the shed is to store recycled material that is sorted through the MRF to keep them from being contaminated or damaged by the elements. General description of the Scope of Work involves:

 Preparation of all design drawings, calculations, and reports necessary to properly detail the fabrication, installation and construction of the shed and associated slab and electrical works.





- Preparation of all earthworks for installation of footings, slab, shed, underground cabling, and other minor items.
- Fabrication of shed structural steel, cladding and associated components.
- Installation of shed.
- Installation of electrical works.
- Site clean-up, removal of rubbish and spoil and restoration of existing landscape as required;
   and
- Coordination of subcontractors.

Table 1 - Tender evaluation criteria

| CRITERIA   | WEIGHTING (%) |
|--|---------------|
| Understanding of Requirements and SOW                | 15%           |
| Works program  | 10%           |
| Plans and Policies                                   | 10%           |
| Demonstrated Experience, qualifications and Licences | 15%           |
| Local content  | 5%            |
| Financial - Value for Money                          | 45%           |

#### **EVALUATION**

At the closing time of tender submissions, Council's procurement team received a total of five (5) submissions through the LG Tender Box portal. An evaluation team comprising of the Acting Director Engineering Services, the Building, Construction, Facilities, Insurance Manager and the Project Manager undertook a group workshop to review and score each of the submissions on an individual scoring sheet. During this process one (1) submission was deemed not compliant due to not having the appropriate builder's licence required to undertake the works and was removed from the evaluation process. The scores for the remaining four (4) submissions were submitted by each evaluator to the procurement team for final group scoring and ranking.

Richardson Building Services presented a better understand of the scope and capabilities necessary to design and construct the shed, providing Council with the best value for money and reduced risk exposure. Richardson Building Services has over 28 years' experience and the building and construction industry. They have demonstrated experience in construction of similar sized sheds and also have recent construction experience in Mount Isa. They have proposed a works program that is in line with the requirements of the project plan and funding body milestones.

#### LINK TO CORPORATE PLAN

<u>PRIORITY 3.1 Ensure well maintained and reliable infrastructure networks.</u> Strategy:

 Develop and improve the removal, recycling and processing of waste whilst maintaining compliance with the regulations.

#### **CONSULTATION (Internal and External)**

Prior to advertising of the RFT opportunity to the open market, the requirements of the shed were discussed with the Interim Manager Waste Services and Waste Management Team Leader. The scope of works package was reviewed internally by the Project Manager, Acting Director Engineering Services and the Building, Construction, Facilities, Insurance Manager. All collating and evaluations were conducted in-house with Council's Engineering Services section using the set evaluation criteria (table 1 above).





#### **LEGAL CONSIDERATIONS**

Council will be ensuring compliance with all design and safety standards in relation to the infrastructure. The project team will be ensuring all design, development, and building compliance is undertaken throughout the project.

#### **POLICY IMPLICATIONS**

All procurement shall be undertaken in accordance with Mount Isa City Council's current Financial Year Procurement Policy, such as entering into a large sized contractual arrangement for projects with a value greater than \$200,000:

- Local Government Regulations 2012 Chapter 6, Part 3, Division 2 (Entering into Particular Contracts)
  - Sections 226 "Large-sized contractual arrangement tenders needed first"
- Council's 2019/20 Financial Year Procurement Policy
  - o Purchasing Arrangements Table 1 "Purchasing Thresholds equal to \$200,000 or more".

#### **RISK IMPLICATIONS**

The following risk implications in accepting this contract have been identified below:

 Project delivery timeframe must align with agreed funding milestone deliveries. Mitigation of this risk will be achieved through a number of means, including open and transparent communication with the contractor and funding body.

#### **HUMAN RIGHTS CONSIDERATIONS**

As part of this recommendation consideration has been given to all 23 protected human rights and believe that it does not unreasonably infringe on these human rights.

#### **ATTACHMENTS**

• Appendix 1: - Concept Plan showing proposed Shed location.

| Report | Prepared | by: |
|--------|----------|-----|
|--------|----------|-----|

Interim Director Infrastructure Services 15.01.2021

#### Report Authorised by:

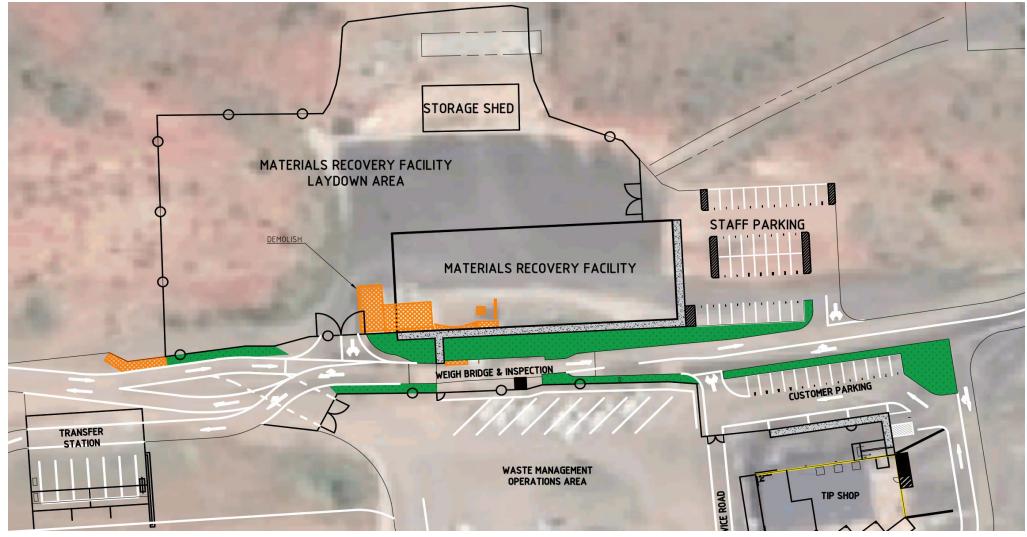
Interim Director
Infrastructure Services

15.01.2021












# DECEMBER 2020 ONTHIS I'M PORT



## **ITEM 9.1**



**PARKS AND GARDENS** 



| <b>OPER</b> | ATIONS  | 3 |
|-------------|---|---|
| 1.          | OPERATIONAL OVERVIEW                                      | 3 |
| 2.          | CEMETERY MAINTENANCE – MOUNT ISA                          | 3 |
| 3.          | CEMETERY BURIALS – MOUNT ISA                              | 3 |
| 4.          | FAMILY PARK OPERATIONS                                    | 3 |
| 5.          | MOUNT ISA SPORTING OVALS AND PASSIVE PARKS                |   |
| 6.          | C.B.D. MAINTENANCE  | 4 |
| 7.          | RESERVES AND EASEMENTS                                    | 4 |
| 8.          | NURSERY   | 4 |
| 9.          | LOOKOUT/BOARDWALK   | 4 |
| 10.         | MEDIAN STRIPS   | 5 |
| 12.         | VANDALISM - PARKS & MEDIANS                               | 5 |
| 13.         | FLYING FOX ROOSTING AREA MAINTENANCE AND MITIGATION WORKS | 5 |
| 14.         | OTHER WORKS   | 5 |
| RUDG        | NFT   | 6 |





#### 1. OPERATIONAL OVERVIEW

- November and December Crews have continued with the beautification works throughout the medians and CBD areas.
- The Park and Gardens crew have been busy slashing, mowing and whipper snippering with the overgrowth after the rain in December; this will continue in January.

#### 2. CEMETERY MAINTENANCE - MOUNT ISA

- Cemetery crew have been going around and replacing and screwing in, any loose or missing screws on plaques.
- Another security camera has been placed at cemetery and are being monitored weekly, vandalism has become more of a problem with two graves angel ornaments having their heads removed.
- Topping up of sunken graves throughout cemetery is ongoing especially with the wet weather.



#### 3. CEMETERY BURIALS - MOUNT ISA

- In November there have been thirteen (13) burials for the month.
- In December there have been five (5) burials for the month.

#### 4. FAMILY PARK OPERATIONS

- Cleaning and maintenance are carried out daily basis.
- Park closes on Wednesdays for thorough cleaning and reopens in the afternoon before crew finishes for the day.
- Playground and park equipment regularly checked for vandalism.
- Vandalism at the fun park is now a daily recurrence, Colourbond fence panels are kicked in everyday
  making it harder to reuse.
- Softfall is pulled up regularly.
- Plumbers maintain water play area daily.

#### **PARK USAGE RECORD**

| Organisations               | 2019 | December           | 2020 | Organisations             |
|-----------------------------|------|--------------------|------|---------------------------|
| Playgroup Qld               | 4    | Selwyn Park        | 4    | Playgroup Qld             |
|                             | 0    | Sunset Oval        | 5    | Christian Outreach Centre |
| Playgroup Qld               | 3    | Bob Gardner Park   | 3    | Playgroup Qld             |
| St Joseph's Catholic School | 1    | Captain James Cook | 0    |                           |



#### 5. MOUNT ISA SPORTING OVALS AND PASSIVE PARKS

- Mowing has picked up due to warmer weather and rainfall.
- Trees have fallen due to wind and rain.
- Irrigation is up and running in Charlie Steen Park.



#### 6. C.B.D. MAINTENANCE

- Clean and set up for Remembrance Day.
- Preparations for the Christmas period being carried out.
- Irrigation maintenance throughout the town and CBD is ongoing.
- Hedges in the CBD were trimmed and tidied ready for the Christmas break.
- Spraying of weeds and weeding continue in the CBD on Tuesdays and Thursdays.
- The Governor General visited Mount Isa and a plaque and tree was planted in honour of the Mount Isa Miners, a tree opening ceremony was held.
- Trees lifted for signage and traffic visibility.

#### 7. RESERVES AND EASEMENTS

- The clearing of grass, weeds and trees from easements, reserves and around drains remains an ongoing task for the crews.
- Spraying of bindies and weeds will continue as the rain has encouraged their growth
- Damaged trees are being removed along fence lines and gateways.
- All trees cut down and removed from McNamara Street drain and Ann Street, completed by contractor.
- Removal of rubbish and leveling of Markham Valley being carried out, ready for installing irrigation and planting in the new year.

#### 8. NURSERY

- The nursery crew continue to distribute new plants throughout the city and replace plants that have died.
- · Propagating cuttings continues this month.
- Older plants are being sorted for Markham Valley project
- Shade sails has been upgraded in the native tree section to protect the young plants from the heat.
- Fencing has been replaced to tidy the nursery area.

#### 9. LOOKOUT/BOARDWALK

- Crews continue with weekly cleaning and maintenance of the lookout area which includes removal of rubbish, mowing and snipping, replacing plants, removing graffiti, repairing and maintaining irrigation system when in service and addressing any vandalism.
- Watering of the lookout still done by water truck.




#### 10. MEDIAN STRIPS

- T Termite mounds on medians removed and sprayed ongoing.
- Fallen trees cut down or removed due to wet and windy weather.
- Weeding on Sunset Drive and Camooweal St.
- Weeding and removal of dead plants on Barkly Highway median.
- Crews went around town and weeded and sprayed all concrete footpaths, round-abouts and islands.
- Spray unit started to spray medians.

#### 11. VANDALISM - PARKS & MEDIANS

- Parks and Garden crew monitor on the Illegal dumping of rubbish in parks, reserves, and easements; cleaning up any broken glass, rubbish or graffiti is ongoing.
- Sprinklers are being been checked and replaced for any vandalism and from cars that drive along medians or parks and damage these irrigation systems.
- The crew are careful when cleaning in areas that may have used syringes laying around.
- Vandalism in the Fun Park is now become a daily thing.
- All lights under centre parking shelters on Rodeo Drive, from West Street to Simpson Street were smashes by vandals as well as some of the roofs.
- Fire extinguishers are being stolen from other companies work vehicles (that are parked at Hotels overnight) and sprayed throughout parts of the CBD.



#### 12. FLYING FOX ROOSTING AREA MAINTENANCE AND MITIGATION WORKS

Flying foxes that normally arrive in the cemetery this time have relocated elsewhere. This is due to the fig
trees not fully recovering from the damages caused by roosting.

#### 13. OTHER WORKS

- Repairing fences around the city continues.
- Public requests are being investigated and acted upon.
- Replace seasonal plants in high beds in the CBD.
- Mulching to refresh gardens and eliminate weeds to be carried out in the CBD and medians Strip gardens.
- Irrigation and planting to be done at Markham Valley for the new year.
- Skate Park bowl filled up from rain and plumbers had to be called to pump water out a few times.





| Cost Centre |                                   | Annual         |                    |                | YTD               |                |              | This Month    |                |               |              |         |
|-------------|-----------------------------------|----------------|--------------------|----------------|-------------------|----------------|--------------|---------------|----------------|---------------|--------------|---------|
| No.         | Description                       | Budget         | Budget<br>Depleted | Budget         | Actual<br>Expense | Variance       | Status       | Budget        | Actual Expense | Variance      | Status       | Comment |
| 3250-2015   | Cemetery Maintenance (Mount Isa)  | \$296,000      | 48%                | \$ 151,649.32  | \$ 142,493.00     | \$ 9,156.32    | Under Budget | \$ 30,005.48  | \$ 16,741.00   | \$ 13,264.48  | Under Budget |         |
| 3250-2016   | Cemetery Burials (Mount Isa)      | \$41,000       | 67%                | \$ 21,005.48   | \$ 27,627.00      | -\$ 6,621.52   | Over Budget  | \$ 4,156.16   | \$ 7,174.00    | -\$ 3,017.84  | Over Budget  |         |
| 3700-2120   | Family Park Operations/Skate Park | \$262,000      | 48%                | \$ 134,230.14  | \$ 126,920.00     | \$ 7,310.14    | Under Budget | \$ 26,558.90  | \$ 27,408.00   | -\$ 849.10    | Over Budget  |         |
| 3700-2178   | Mount Isa Sporting Ovals          | \$175,000      | 17%                | \$ 89,657.53   | \$ 30,026.00      | \$ 59,631.53   | Under Budget | \$ 17,739.73  | \$ 1,832.00    | \$ 15,907.73  | Under Budget |         |
| 3700-2240   | CBD Maintenance                   | \$351,000      | 9%                 | \$ 179,827.40  | \$ 30,026.00      | \$ 149,801.40  | Under Budget | \$ 35,580.82  | -\$ 121,402.00 | \$ 156,982.82 | Under Budget |         |
| 3700-2241   | Reserves & Easements              | \$410,000      | 34%                | \$ 210,054.79  | \$ 138,710.00     | \$ 71,344.79   | Under Budget | \$ 41,561.64  | \$ 23,918.00   | \$ 17,643.64  | Under Budget |         |
| 3700-2293   | Nursery                           | \$121,000      | 38%                | \$ 61,991.78   | \$ 46,358.00      | \$ 15,633.78   | Under Budget | \$ 12,265.75  | \$ 10,535.00   | \$ 1,730.75   | Under Budget |         |
| 3700-2294   | Mount Isa Passive Parks           | \$1,043,000    | 63%                | \$ 534,358.90  | \$ 660,179.00     | -\$ 125,820.10 | Over Budget  | \$ 105,728.77 | \$ 141,361.00  | -\$ 35,632.23 | Over Budget  |         |
| 3700-2296   | Lookout Boardwalk Maintenance     | \$16,000       | 4%                 | \$ 8,197.26    | \$ 585.00         | \$ 7,612.26    | Under Budget | \$ 1,621.92   | \$ -           | \$ 1,621.92   | Under Budget |         |
| 3700-2297   | Mount Isa Median Strips           | \$511,000      | 56%                | \$ 261,800.00  | \$ 284,956.00     | -\$ 23,156.00  | Over Budget  | \$ 51,800.00  | \$ 87,815.00   | -\$ 36,015.00 | Over Budget  |         |
| 3700-2301   | Hazardous Plant Removal           | \$64,000       | 82%                | \$ 32,789.04   | \$ 52,272.00      | -\$ 19,482.96  | Over Budget  | \$ 6,487.67   | \$ 18,313.00   | -\$ 11,825.33 | Over Budget  |         |
| 3700-2302   | Public Conveniences-Mount Isa     | \$32,000       | 41%                | \$ 16,394.52   | \$ 13,033.00      | \$ 3,361.52    | Under Budget | \$ 3,243.84   | \$ 420.00      | \$ 2,823.84   | Under Budget |         |
| 3700-2650   | Vandalism Parks & Medians         | \$187,000      | 23%                | \$ 95,805.48   | \$ 42,428.00      | \$ 53,377.48   | Under Budget | \$ 18,956.16  | \$ 11,417.00   | \$ 7,539.16   | Under Budget |         |
| 3700-2660   | Flying Fox Mitigation             | \$28,000       | 0%                 | \$ 14,345.21   | \$ -              | \$ 14,345.21   | Under Budget | \$ 2,838.36   | \$ -           | \$ 2,838.36   | Under Budget |         |
|             | Total                             | \$3,537,000.00 | 49%                | \$1,812,106.85 | \$1,744,281.00    | \$ 67,825.85   | Under Budget | \$ 358,545.21 | \$ 374,200.00  | -\$ 15,654.79 | Over Budget  |         |



## LIBRARY ITEM 10.1

## **MONTHLY REPORT NOVEMBER - DECEMBER 2020**

#### **EXECUTIVE SUMMARY**

Over the months of November and December:

- The library master plan has begun, with a site visit by the architects and community consultation.
- 179 children sent letters to Santa Claus, using the library North Pole letter box.
- School holiday activities were fully subscribed.
- With library hours returning to normal, including Saturday openings, visitor numbers have increased. Whilst numbers are still not at pre-Covid levels, that will continue to improve as more programming is re-introduced.

## **Library Master Plan**

The library master plan has begun, with architects flying in from Brisbane for a site visit and to start the community consultation. Currently an online survey is live, after which the architects will prepare a report for presentation to council. The plan is estimated to take 20 weeks in total.





Pictured above: Online public consultation

Pictured left: architects from Fulton Trotter Associates, together with Library Services Coordinator

Folder ID: 22154 1

#### **Letters to Santa**

This year, 179 children sent a letter to Santa through the special library North Post letterbox. The annual promotion is beloved by Mount Isa children. Library staff worked hard to send individual letters back to each child, ensuring a happy Christmas.





## **School Holiday activities**

School holiday activities are always very popular in Mount Isa City Library. Due to Covid-19 restrictions, we are still only able to have limited numbers in the sessions, but all activities have been 'sold out', some within 2 hours of being posted on Facebook. We currently have 2 vacant positions, but casual staff have stepped up to the mark and are enthusiastically supporting the Christmas-New Year programming.





Folder ID: 22154 2

#### **STATISTICS**

(from 1 November 2020 - 31 December 2020)



#### **VISITORS**

- September 2020 22 days open with 1935 visitors
- October 2020 21 days open with 1530 visitors
- Nov-Dec 2020 42 days open with 3243 visitors



#### TRANSACTIONS (issues, returns, reservations, renewals)

- September 2020 8888 transactions
- October 2020 4774 transactions
- Nov-Dec 2020 **8965** transactions



#### **COMPUTER USAGE**

- September 2020 **529** customers for a total time of **207.44** hours
- October 2020 454 customers for a total time of 190.21 hours
- Nov-Dec 2020 **796** customers for a total time of **386.22** hours



#### **NEW MEMBERS**

- September 2020 231 new members
- October 2020 162 new members
- Nov-Dec 2020 **240** new members

## **E-book and E-audiobook statistics**

(from 1 November 2020 - 31 December 2020)

### eAudiobooks by Title

442 Loans

104 Reserves/Renewals

906 eAudiobooks (904 Titles and 2 Concurrent Copies)

23 Newly Added

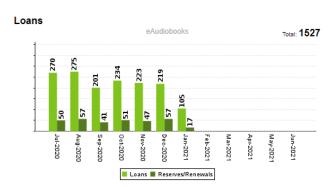
## eBooks by Title

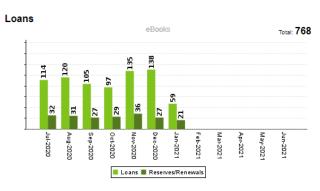
273 Loans

63 Reserves/Renewals

1160 eBooks (1132 Titles and 28 Concurrent Copies)

55 Newly Added





E-Book and E-Audiobook statistics for this financial year.

Folder ID: 22154 3

Submitted by Promotions & Development Team



## Promotion & Development Report ITEM 10.2 November and December 2020

#### **Tourism & Events Portfolio**

#### **Events & Promotions:**

Due to COVID-19 Restrictions, Council events have been delayed/cancelled.

**CIVIC EVENTS** (Mayoral)

#### Postponed:

- Welcoming Babies Day May 2021 TBC
- Seniors Morning Tea March or June TBC

#### **COMMUNITY EVENTS** (Cr MacRae)

Christmas Tree Lighting – November 18

Facebook Live event was held on Civic Centre front lawn for Mayor to switch on Christmas Tree Lights. Lighting was delayed due to issues with the lights and powerbox. Lights had issues during the Christmas period, recommend they be reviewed October 2021 in preparation for lighting after Remembrance Day 2021.

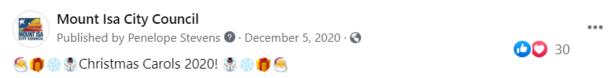


Submitted by Promotions & Development Team



#### Christmas Carols – December 4

Planning Christmas Carols in 2020 was challenging due to COVID and the constant changing restrictions. The heatwave that week and on event day did contribute to lower numbers in attendance, however bookings were high.



A MASSIVE Thank You to our Christmas Carols Talent: Mount Isa School of Dance, The Crackup Sisters, The Rolling Tones, David Whitehead, Louis Johnson, David Kidd, Lenita Woodsbey, Peta Laffin, Khovy Inthavong and MC Chris Pocock. You provided a show full of Christmas Joy and we were all inspired by your amazing talent and generosity in rehearsing and performing in heat wave conditions.

If you have a great video of the Show or photo in front of the Christmas Tree, please post in the comments below.

Thank you also to all our Stall Holders, we appreciated you braving the afternoon heat to bring us great food and gifts for this event. It was a challenge to get stalls on board due to COVID, so we really appreciated your involvement.

We had 1,300 tickets booked by the community for this event, sadly only around 600 of you could attend on the night and I'm sure the heat had a lot to do with that. It was a struggle as the event organiser to see those empty seats in front of the stage and (because of COVID requirements to provide designated seating) not be able to invite those of you seated in the outer areas to move in closer.

A MASSIVE Thank You to everyone who helped set up for this event during a heat wave, the Stage and Green Hill looked great!

Thank you also for the continued support of Glencore Queensland Metals who helped sponsor Christmas Carols again this year.

Finally a BIG Thank You to the MICCOE Team who helped prepare the venue, man the entry gates and provide the technical support for the Show.

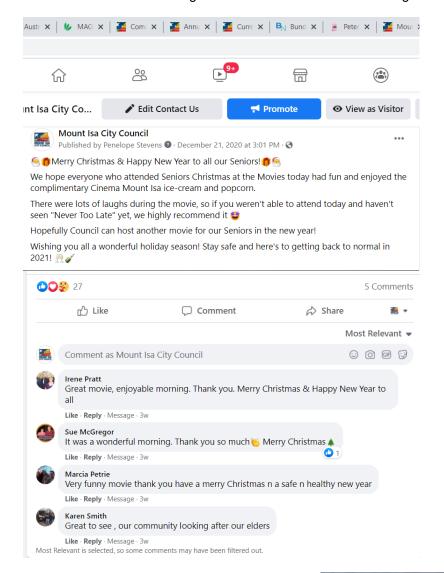


Submitted by Promotions & Development Team



#### Seniors Christmas at the Movies – December 11

A free movie, popcorn, icecream and drink were provided to Seniors for Christmas. Promotion was short as we initially planned no event for Seniors due to COVID. This affected attendance numbers. Those that did attend had a great time and there were lost of laughs.







Submitted by Promotions & Development Team



NYE Fireworks – December 31
 Fireworks were held at 9 pm and 12 midnight.



Submitted by Promotions & Development Team



#### **100 YEARS CELEBRATIONS**

100 Years Celebrations 2023
 Expression of Interest for the Advisory Committee are now open for application.

#### **NON-COUNCIL EVENTS PARTICIPATION**

 RSL Events – November 11 – Remembrance Day Commemoration was held on Remembrance Day.



- RSL Events April 2021
  - Commemorations will be held on the Civic Centre Cenotaph on ANZAC Day.
  - Council supports this event with promotion, event booking with MICCOE and set up and pack down of event.
  - Event will comply with Queensland Government COVID Safe requirements.

#### **SPORT & RECREATION:**

#### Move It NQ:

Move It NQ is a program designed to assist the community to get out and get active with the provision of free activities, funded by the North Queensland Sports Foundation.

The first activity from the free program kicked off with Aqua Aerobics at Splashez running on Mondays and Tuesdays, commencing on 30 November 2020. 26 participants attended the first event.

The Aqua Aerobics continued during December with a 2 week break for Christmas and new year and saw 83 participants take part in the free bi-weekly activity for the month.

Submitted by Promotions & Development Team



The Aqua Aerobics will continue through until March 2021.

Tai Chi is the second activity under the Move It NQ program and is scheduled to commence early February 2021.

#### **TOURISM STRATEGY:**

#### Strategic Priority One: Getting the Foundations Right

 Local Tourism Organisation Transition Group: First group meeting was held on September 11 2020. A four hour discussion involving roles, staff and mission statements was held as well as designating tasks and business case development, funding models etc was divvied up between the group to reconvene in November. Currently working on a business case and funding model for the LTO group to consider and form a basis for funding.

#### Strategic Priority Two: Make it Easy

- Customer Journey: Website for MICCOE is live nominated staff will maintain website content now that the media officer has resigned from MICCOE.
- Arrival Signage on way to City Centre: \$114K has been awarded to MICC to commence signage proposal.

#### **Strategic Priority Three: Meet Mount Isa**

Let visitors live the Mount Isa story: As above - State Development signage grant.

#### **Strategic Priority Four: Stay One More Night**

- Create Eco Glamping Accommodation Product at Lake Moondarra: Lake Moondarra glamping working group and feasibility group are yet to meet post-election for an update on project area, topographical information etc.
- Itineraries, experiences and connections: Joined the project committee for Motorsports Complex.
- Develop Mount Isa trails network: Bird Watching self-guided trails have commenced with Stakeholder engagement held in August with a draft project submitted by consultants to be reviewed by Maddi and Stacey shortly.
- Product and Experience packages: Early stages of forming a committee for the 100year celebrations for Mount Isa 2023. Survey is still out to the public with committee members being selected shortly.

#### Strategic Priority Five: Targeted approach to travel industry and key influencers

Target social media influencers and grow engagement:
Sean Scott Photography visited Mount Isa in late August and produced high quality imagery and video footage. Footage has been used by QLD Airports to promote a Mount Isa – Brisbane sale with virgin airlines as well as multiple social media posts and shared partners.



### WATER AND SEWER MONTHLY REPORT TEM 11.1

Submitted by Adam Kleier – Acting Water and Sewer Team Leader MagiQ Folder ID: 6168



## **November and December 2020**

#### **EXECUTIVE SUMMARY**

The Valve Replacement Project has seen a total of 20 water sluice valves replaced in the system during November and December 2020, specifically the suburb of Sunset, and will continue into the

Renewal of road crossing water services has been undertaken at three (3) locations being Miles and Wewak Streets and Carbine Avenue. This will continue in 2021 as part of the Capital Works

The crossover of property's water services on Old Mica Creek Road to the new water supply was completed in December 2020, the properties remain on boil water notice.

#### MOUNT ISA OPERATIONS

#### 1.1 Water and Sewer Vandalism

No reports of vandalism to water and sewer infrastructure have been reported.

#### 1.2 Water Meter Readings and Repairs

The water meter reading schedule for all residential and non-residential water meters is due to commence in January 2021, as per amended timeframes, specified by Council's Revenue Department. Following multiple dog attack incidents during the last water meter reading period. additional contracted staff will be engaged. Magnetic Council logo signs have been sourced for unmarked vehicles. Social media posts were also arranged to ensure the public have been notified of the water meter reading period.

#### **Flushing Mains**

A total of four (4) water quality service requests were received during November and December 2020. Two (2) of these requests were for the same commercial property on Barkly Highway, which were due to a leak in the water main, air was entering the water supply and causing it to appear cloudy. This was rectified temporarily through hydrant flushing until the water main could be repaired. The remaining requests were concentrated at single properties where the water meters had collected large volumes of debris, and this was promptly flushed and cleared. Water mains flushing has been undertaken at the end of water main lines in various streets across the city.

#### **Hvdrant Markings**

No further work has been undertaken in this area during November and December.

#### 1.5 **Mains and Services**

During November and December 2020, there were a total of 12 water main breaks in the system. Breaks in the water mains were caused by weaknesses in ageing infrastructure and often require emergency water shutdowns to conduct urgent repairs. One (1) of these breaks was located on the trunk water main in West Street and required our on-call crews to attend and work throughout the night. A leaking water main on Northridge Road was identified due to a rusted fitting and the repairs were scheduled in accordance with the Mount Isa Airport flight schedule to minimise disruption. There was a total of 15 instances of unplanned water main interruptions to repair water main breaks, sluice valves and ferrules. Water pressure monitoring in the Soldiers Hill area continued throughout November and December 2020.

#### Reservoirs

As part of the Reservoir Capital Works project, Reservoir 3A was drained in November and the new Grenof Pulsair Tank Mixing System was installed. Therefore, Reservoir 3A, Reservoir 2 and Reservoir 6 now have fully operational with automated dosing systems installed. Manual dosing at Reservoir 3 and Reservoir 5 has and will continue until an appropriate automatic dosing system is fitted to all Reservoirs.

Reservoir 1 and Reservoir 4 are currently offline. A report by GHD has identified required works to remediate. Tenders for these works are being prepared with Council staff qualified to inspect work engaged for this purpose.

#### 1.7 Trade Waste / Backflow Prevention

Annual testing of Council's backflow prevention devices was undertaken internally in September 2020.

#### 1.8 Sluice Valve Servicing

Replacement of known faulty sluice valves through the Capital Works budget has been prioritised over testing of valves. This operational budget may also be repurposed to conduct replacements of valves that have already been identified as faulty through unsuccessful isolations during water main works.

#### 1.9 Pump Stations

Pump Station maintenance has continued during November and December 2020 in line with interdepartmental Pump Stations meetings. Odour control measures at Pump Station 1 are ongoing. As a result of the meetings, IT will now stock two (2) spare SCADA packs and telemetry routers to accommodate urgent failure replacements.

A catch basket has been installed at Pump Station 12, to capture large debris and rags as a preventative measure. Trailer mounted generators have been stationed at the most at risk Pump Stations in preparation for the wet season.

At Pump Station 1, pump No.2 is being serviced externally and the team plan to extract pump No.1 for inspection upon its reinstallation.

During November, a notifiable overflow event occurred at Pump Station 13, due to failure of the batteries of the Uninterrupted Power Supply (UPS) leading to failure of the float and alarm system, causing switchboard and SCADA alarm failures. An electrical contractor was promptly engaged to rectify the switchboard issues and heat resistant paint has also been applied. This overflow event has undergone investigation in accordance with the Department of Environment and Science (DES) requirements.

Following storms prior to Christmas, a high well alert at Pump Station 12 was traced to a failed power supply, which was promptly replaced, and additional stock ordered. Following this investigation, Water and Sewer have engaged an electrical contractor to perform 6 monthly inspections at all Pump Stations switchboards, lighting, UPS' and battery life.

A proposal for a backup pump to be installed at the overflow tank at Pump Station 2 to increase retention times has been accepted and the appropriate contractors and suppliers have been engaged for 2021.

A Procurement Initiation Form has been submitted for switchboard upgrades at Pump Station 3, 8 and 17 using capital expenditure.

#### 1.10 Sewer Mains

There were five (5) sewer main blockages during November and December 2020, and no reported sewer main breaks in the infrastructure. Sewer blockages are often attributed to a build up of fat and rags, but on occasion foreign objects enter the sewer system. In December, a children's bike causing a blockage was removed from the sewer main.

#### 1.11 Treatment Plant

Routine operations have continued as usual. The Treatment Plant Operator has been monitoring the Inlet Structure grit channels following concerns they are not operating optimally. Quotes are being sourced for new augers and wear plates for the Inlet Structure.

An electrical contractor has been engaged to replace the non-compliant switchboard in the Night Soil Building. Minor repairs were conducted externally to the track on the Primary Filter. A quote has been requested for regular electrical maintenance of the switchboards, UPS' and batteries at the Treatment Plant.

#### 1.12 Effluent Irrigation

The department continues to receive reports of low water pressure at the Horse Paddocks. As the pressure output at Council's pumps is consistent, often the issues are identified within the Paddocks themselves with regards to sprinkler heads, where Water and Sewer cannot act. In November there was a pump failure due to a faulty air conditioner causing the pumps to overheat

and stop, interrupting the supply of effluent water. This air conditioner has now been replaced with a new split system unit. Discussions have begun regarding use of the actuator valves across the whole effluent system to alter the watering times into smaller groups, to better distribute water pressure.

#### **CAMOOWEAL OPERATIONS**

#### 2.1 Pumping

DNRME called for an immediate isolation of the Chlorine Gas Facility in Camooweal until compliance measures were enacted. The residents of Camooweal were put on a boil water notice effective 30 October 2020. A new chlorine gas storage and facility has been installed, along with hardwired chlorine gas detection devices and new scales to weigh gas bottles. The facility is awaiting safety signage.

#### 2.2 Mains and Services

The Water and Sewer Team attended Camooweal to repair various water leaks across the town, including three (3) water main leaks.

#### 2.3 Reservoirs

New poly water tanks were installed in September 2020, to replace the existing leaking header tanks.

#### 2.4 Water Meter Install

No water meters have required replacement/installation in November or December 2020.

#### 2.5 Water Meter Reading

All Water Meters will be read in January 2021, as part of the Water Meter Reading Schedule.

#### 2.6 Sewerage

The Water and Sewer Team travelled to Camooweal to replace a collapsed sewer manhole lid.

# **OPERATIONAL BUDGET NOVEMBER 2020**

|       |             |   | Budget Performance |                        |                        |                          | % of                         |            |
|-------|-------------|---|--------------------|------------------------|------------------------|--------------------------|------------------------------|------------|
| Items | Cost Centre | Cost Description                            | Annual Budget      | Year To Date<br>Budget | Year To Date<br>Actual | Year To Date<br>Variance | Depleted<br>Annual<br>Budget | Under/Over |
| 1.1   | 6200-2171   | Water & Sewer Vandalism                     | \$21,000           | \$8,820                | \$2,000                | \$6,820                  | 10%                          | -32%       |
| 1.2   | 6200-2807   | Meter Readings & Repairs                    | \$238,000          | \$99,960               | \$48,806               | \$51,154                 | 21%                          | -21%       |
| 1.3   | 6200-2816   | Maintenance Flushing Mains                  | \$34,000           | \$14,280               | \$12,951               | \$1,329                  | 38%                          | -4%        |
| 1.4   | 6200-2817   | Maintenance - Hydrant Markings              | \$45,000           | \$18,900               | \$9,866                | \$9,034                  | 22%                          | -20%       |
| 1.5   | 6200-2818   | Maintenance Mains & Services (Mount Isa)    | \$1,096,000        | \$460,320              | \$575,541              | -\$115,221               | 53%                          | 11%        |
| 1.6   | 6200-2819   | Maintenance Reservoirs (Mount Isa)          | \$150,000          | \$63,000               | \$163,742              | -\$100,742               | 109%                         | 67%        |
| 1.7   | 6200-2821   | Trade Waste/Backflow Prevention             | \$102,000          | \$42,840               | \$3,757                | \$39,083                 | 4%                           | -38%       |
| 1.8   | 6200-2822   | Sluice Valve Servicing                      | \$83,000           | \$34,860               | \$3,936                | \$30,924                 | 5%                           | -37%       |
| 1.9   | 7100-2305   | Pump Station (Sewer) Operation              | \$550,000          | \$231,000              | \$290,004              | -\$59,004                | 53%                          | 11%        |
| 1.10  | 7100-2332   | Maintenance Sewer Mains                     | \$143,000          | \$60,060               | \$40,207               | \$19,853                 | 28%                          | -14%       |
| 1.11  | 7110-2301   | Operations Treatment Plant                  | \$722,988          | \$303,655              | \$252,143              | \$51,512                 | 35%                          | -7%        |
| 1.12  | 7110-2334   | Maintenance Effluent Irrigation             | \$224,000          | \$94,080               | \$71,709               | \$22,371                 | 32%                          | -10%       |
| 2.1   | 6300-2331   | Maintenance Pumping Camooweal               | \$50,000           | \$21,000               | \$11,137               | \$9,863                  | 22%                          | -20%       |
| 2.2   | 6300-2332   | Maintenance Mains & Services Camooweal      | \$64,000           | \$26,880               | \$39,800               | -\$12,920                | 62%                          | 20%        |
| 2.3   | 6300-2333   | Camooweal Maintenance - Reservoirs          | \$73,000           | \$30,660               | \$19,230               | \$11,430                 | 26%                          | -16%       |
| 2.4   | 6300-2334   | Camooweal Water Meter Install               | \$9,000            | \$3,780                | \$0                    | \$3,780                  | 0%                           | -42%       |
| 2.5   | 6300-2335   | Camooweal Water Meter Reading & Maintenance | \$4,000            | \$1,680                | \$967                  | \$713                    | 24%                          | -18%       |
| 2.6   | 7200-2020   | Camooweal Sewerage Maintenance              | \$95,000           | \$39,900               | \$1,924                | \$37,976                 | 2%                           | -40%       |
|       |             | Totals                                      | \$3,703,988        | \$1,555,675            | \$1,547,720            | \$7,955                  | 42%                          |            |

# **OPERATIONAL BUDGET DECEMBER 2020**

|       |             |   |               | Budget Pe              | % of                   |                          |                              |            |
|-------|-------------|---|---------------|------------------------|------------------------|--------------------------|------------------------------|------------|
| Items | Cost Centre | Cost Description                            | Annual Budget | Year To Date<br>Budget | Year To Date<br>Actual | Year To Date<br>Variance | Depleted<br>Annual<br>Budget | Under/Over |
| 1.1   | 6200-2171   | Water & Sewer Vandalism                     | \$21,000      | \$10,920               | \$2,000                | \$8,920                  | 10%                          | -42%       |
| 1.2   | 6200-2807   | Meter Readings & Repairs                    | \$238,000     | \$123,760              | \$59,511               | \$64,249                 | 25%                          | -27%       |
| 1.3   | 6200-2816   | Maintenance Flushing Mains                  | \$16,000      | \$8,320                | \$15,383               | -\$7,063                 | 96%                          | 44%        |
| 1.4   | 6200-2817   | Maintenance - Hydrant Markings              | \$34,000      | \$17,680               | \$10,141               | \$7,539                  | 30%                          | -22%       |
| 1.5   | 6200-2818   | Maintenance Mains & Services (Mount Isa)    | \$1,096,000   | \$569,920              | \$696,565              | -\$126,645               | 64%                          | 12%        |
| 1.6   | 6200-2819   | Maintenance Reservoirs (Mount Isa)          | \$150,000     | \$78,000               | \$187,333              | -\$109,333               | 125%                         | 73%        |
| 1.7   | 6200-2821   | Trade Waste/Backflow Prevention             | \$102,000     | \$53,040               | \$3,881                | \$49,159                 | 4%                           | -48%       |
| 1.8   | 6200-2822   | Sluice Valve Servicing                      | \$83,000      | \$43,160               | \$4,516                | \$38,644                 | 5%                           | -47%       |
| 1.9   | 7100-2305   | Pump Station (Sewer) Operation              | \$450,000     | \$234,000              | \$353,065              | -\$119,065               | 78%                          | 26%        |
| 1.10  | 7100-2332   | Maintenance Sewer Mains                     | \$157,000     | \$81,640               | \$59,809               | \$21,831                 | 38%                          | -14%       |
| 1.11  | 7110-2301   | Operations Treatment Plant                  | \$622,990     | \$323,955              | \$316,719              | \$7,236                  | 51%                          | -1%        |
| 1.12  | 7110-2334   | Maintenance Effluent Irrigation             | \$224,000     | \$116,480              | \$84,331               | \$32,149                 | 38%                          | -14%       |
| 2.1   | 6300-2331   | Maintenance Pumping Camooweal               | \$50,000      | \$26,000               | \$12,511               | \$13,489                 | 25%                          | -27%       |
| 2.2   | 6300-2332   | Maintenance Mains & Services Camooweal      | \$64,000      | \$33,280               | \$42,318               | -\$9,038                 | 66%                          | 14%        |
| 2.3   | 6300-2333   | Camooweal Maintenance - Reservoirs          | \$73,000      | \$37,960               | \$20,954               | \$17,006                 | 29%                          | -23%       |
| 2.4   | 6300-2334   | Camooweal Water Meter Install               | \$9,000       | \$4,680                | \$0                    | \$4,680                  | 0%                           | -52%       |
| 2.5   | 6300-2335   | Camooweal Water Meter Reading & Maintenance | \$2,000       | \$1,040                | \$967                  | \$73                     | 48%                          | -4%        |
| 2.6   | 7200-2020   | Camooweal Sewerage Maintenance              | \$59,000      | \$30,680               | \$6,600                | \$24,080                 | 11%                          | -41%       |
|       |             | Totals                                      | \$3,450,990   | \$1,794,515            | \$1,876,604            | -\$82,089                | 54%                          |            |

## **KEY PERFORMANCE INDICATORS - NOVEMBER & DECEMBER 2020 COMBINED**

| Indicator Code | Indicator Title   | Mount Isa | Camooweal | Monthly Total | Cumulative<br>Total for<br>Financial Year |
|----------------|---|-----------|-----------|---------------|---|
| QG 4.5 / AS14  | Number of Water Main Breaks / Bursts / Leaks  | 12        | 3         | 15            | 32  |
| QG 4.6 / AS38  | Total Sewer Main Breaks   | 0         | 0         | 0             | 0   |
| QG 4.6 / AS38  | Total Sewer Main Blockages / Chokes   | 5         | 0         | 5             | 16  |
| IQG 4.7 / CS61 | Number of Connections affected by Unplanned Interruptions:  - When the customer has a total loss of water supply and has not received 24 hours notification (or as otherwise prescribed by regulatory requirements) of the interruption.  - Where the duration of a planned interruption exceeds that which was originally notified.  Excludes:  - Property services interruptions, unless the burst or leak require the wter main to be shut down for repair and therefore affects multiple customers.  - Interruptions that cause some reduction to the level of service, but where notmal activities are still possible. | 278       | 9         | 414           | 1202                                      |

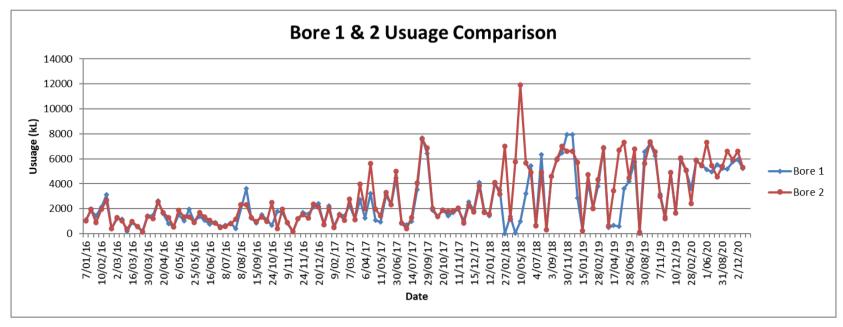
A complaint is a written or verbal dissatisfaction about an action, proposed action or failure to act by the water utility, its employees or contractors. This excludes customer queries or notifications that are informing the service provider of an issue that needs attention but is not an 'expression of dissatification'.

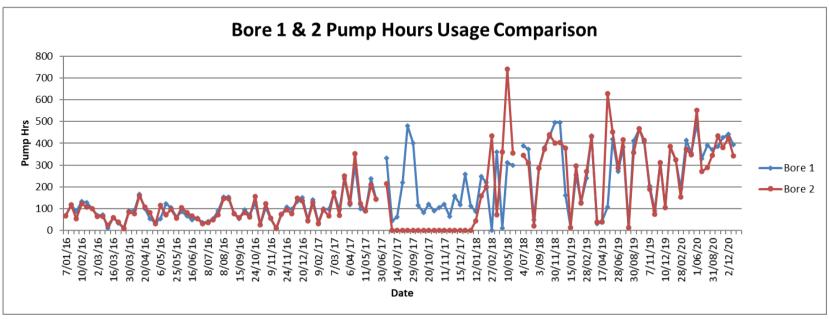
| QG 4.10 / CS20 Number of Water Complaints: Water Quality                      | 0 | 0 | 0 | 1 |
|---|---|---|---|---|
| IQG 4.11 / CS23 Number of Water and Sewerage Complaints: Billing and Accounts | 0 | 0 | 0 | 0 |
| IQG 4.12 / CS22 Number of Water Complaints: Service                           | 0 | 0 | 0 | 0 |
| IQG 4.13 / CS21 Number of Sewerage Complaints: Service                        | 0 | 0 | 0 | 0 |

For the months of November and December a total of 272 Customer cases were received by the Water and Sewer department through iCasework.

This <u>includes</u> service requests, enquiries, applications, complaints and all customer service requests submitted directly to the on-call plumber after office hours.

## **BORE WATER STATISTICS - CAMOOWEAL**





#### WASTE MANAGEMENT MONTHLY REPORT

Submitted by Sam Wylie – Waste Management Team Leader MagiQ Folder ID: 8510



# December 2020

**ITEM 11.2** 

#### **EXECUTIVE SUMMARY**

Waste management operations were affected by the wet weather in December with delays to waste services due to vehicle breakdowns as well as adjustments to disposal areas on site to accommodate hazardous vehicle access conditions.

Recycling options for waste product stockpiles in the Resource Recovery are being explored by the Waste Management Team Leader including concrete crushing and timber mulching. Concurrently, steel product baling is underway, the completion of which is anticipated in January.

The Camooweal waste services are under review by the Waste Management Team Leader to ascertain improved local waste transfer solutions to curb the issue of illegal dumping in the area.

#### **MOUNT ISA OPERATIONS**

#### 1.1 Waste Management Facility Operations

Due to wet weather conditions in December, there were accessibility issues to the active landfill cell. Resultantly, an alternative disposal cell was established closer to the sealed bitumen road (Fig. 1).



Fig. 1

#### 1.2 Domestic Garbage Collection

Domestic waste collection services were executed to schedule though November, However, were affected by vehicle breakdown and electrical faults throughout December. This resulted in contingency collections services being coordinated on Wednesdays to accommodate missed routes.

## 1.3 Commercial Garbage Collection

Commercial waste collection services were executed to schedule though November and December with minor delays due to route redirection to accommodate flooded bridges.

#### 1.4 Bulk Garbage Collection

Bulk waste collection services in Mount Isa were executed to schedule though November and December, however, the Camooweal Bulk service was delayed for one week due to flood conditions. The standard Camooweal route recommenced once the wet weather subsided.

#### 1.5 Sanitation Depot Maintenance

The Waste Management Facility (WMF) landfill road litter fence-line was sprayed with defoliant by the Rural Lands Officer for the purpose of windblown litter clearance access. (Fig. 2)



Fig. 2

## **RECYCLING OPERATIONS**

#### 2.1 Recycling

A local metal recycler has commenced steel baling and shipment from the WMF in November. While there were mechanical defects to their machinery throughout December, the processing is anticipated to recommence and be completed by the end of January (Fig. 3, Fig. 4).





Fig. 3

Fig. 4

Organisations offering mobile concrete crushing services have been approached for quotation by the Waste Management Team Leader to engage the issue of Construction and Demolition waste stockpiling. It is anticipated that concrete processing will commence in the upcoming quarter.

## **CAMOOWEAL OPERATIONS**

#### 3.1 Domestic Garbage Collection

Camooweal domestic waste collection services were executed to schedule though November and December despite wet weather conditions.

## 3.2 Refuse Tip

Camooweal resident are reported to be using the Camooweal Council Depot as a refuse tip once the six allocated 3m3 Bulk bins are full (Fig. 5). Alternative waste transfer solutions are being investigated by the Waste Management Team Leader.

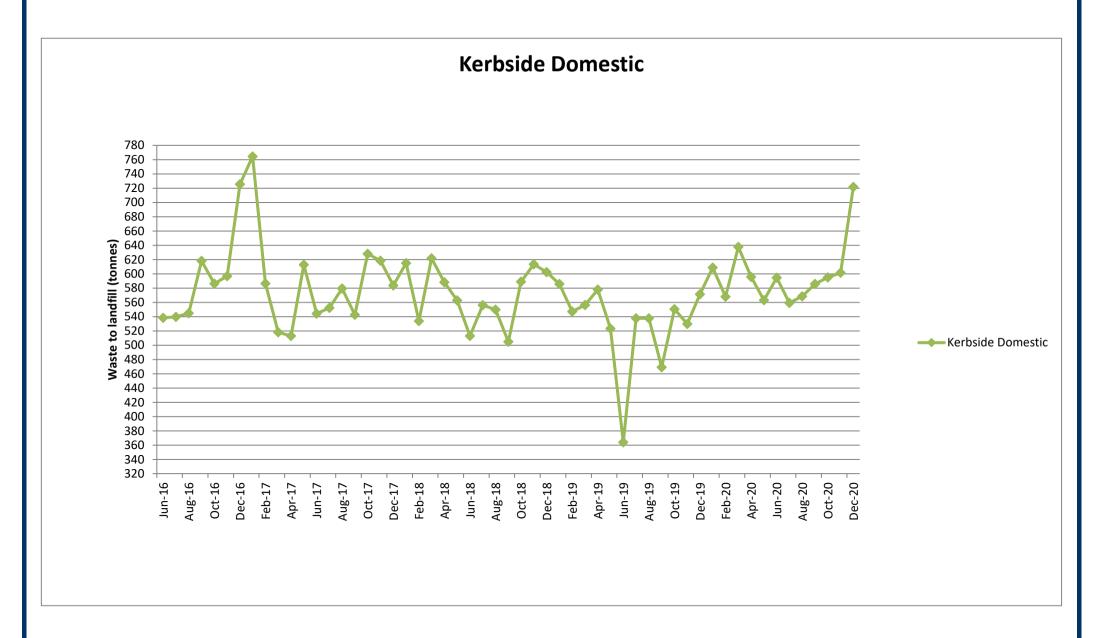


Fig. 5

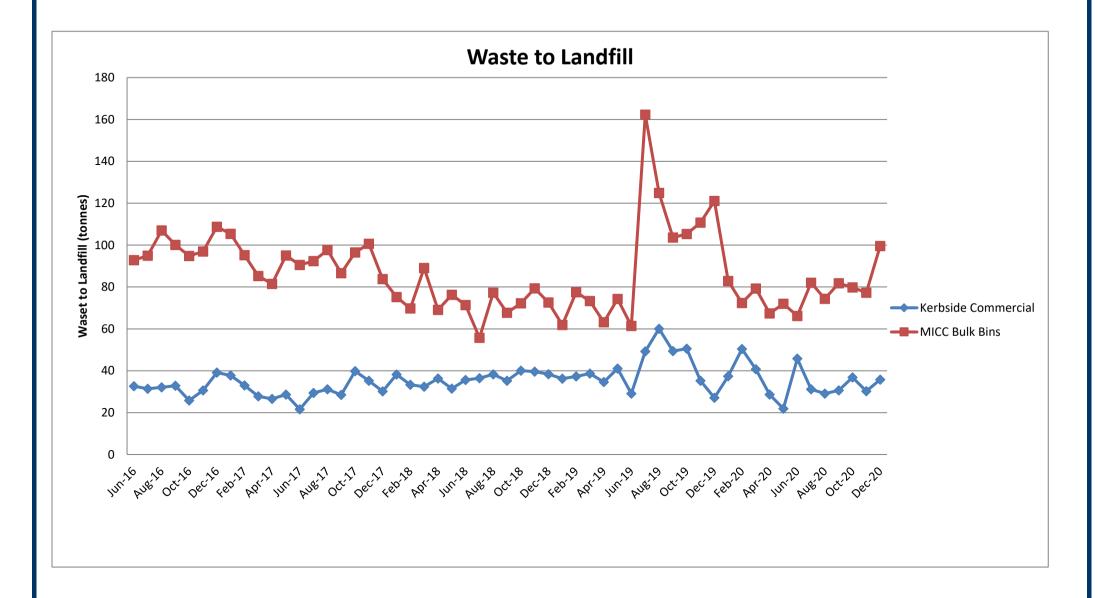
# **OPERATIONAL BUDGET**

| Item | Cost Centre | Cost Description                   | Budget<br>Performance |                        |                        |                          | % of Depleted |
|------|-------------|------------------------------------|-----------------------|------------------------|------------------------|--------------------------|---------------|
| #    | Cosi Cenne  | Cosi Descripiion                   | Annual Budget         | Year To Date<br>Budget | Year To Date<br>Actual | Year To Date<br>Variance | Annual Budget |
| 1.1  | 8500-2002   | Pest Control/Mosquito              | \$205,000             | \$110,700              | \$31,893               | \$78,807                 | 16%           |
| 1.2  | 8500-2501   | Noxious Plants                     | \$212,000             | \$114,480              | \$86,142               | \$28,338                 | 41%           |
| 1.3  | 9100-2300   | Refuse Tip Operation-Mt<br>Isa     | \$1,283,840           | \$693,274              | \$816,783              | \$123,509                | 64%           |
| 1.4  | 9200-2002   | Garbage Collection<br>Domestic     | \$491,000             | \$265,140              | \$286,458              | \$21,318                 | 58%           |
| 1.5  | 9200-2005   | Sanitation Depot<br>Maintenance    | \$196,000             | \$105,840              | \$50,775               | \$55,065                 | 26%           |
| 1.6  | 9250-2007   | Garbage Collection -<br>Bulk       | \$271,000             | \$146,340              | \$158,838              | \$12,498                 | 59%           |
| 1.7  | 9250-2008   | Garbage Collection –<br>Commercial | \$226,586             | \$122,356              | \$27,596               | \$94,760                 | 10%           |
| 1.8  | 9260-2003   | Recycling                          | \$662,987             | \$358,013              | \$113,470              | \$244,543                | 17%           |
| 2.2  | 9500-2303   | Camooweal Garbage                  | \$92,224              | \$49,801               | \$27,013               | \$22,788                 | 29%           |
| 2.3  | 9500-2305   | Camooweal Refuse Tip               | \$80,248              | \$43,334               | \$2,576                | \$40,758                 | 3%            |
|      |             | TOTAL                              | \$3,720,885           | \$2,009,278            | \$1,601,544            | \$407,734                | 43%           |

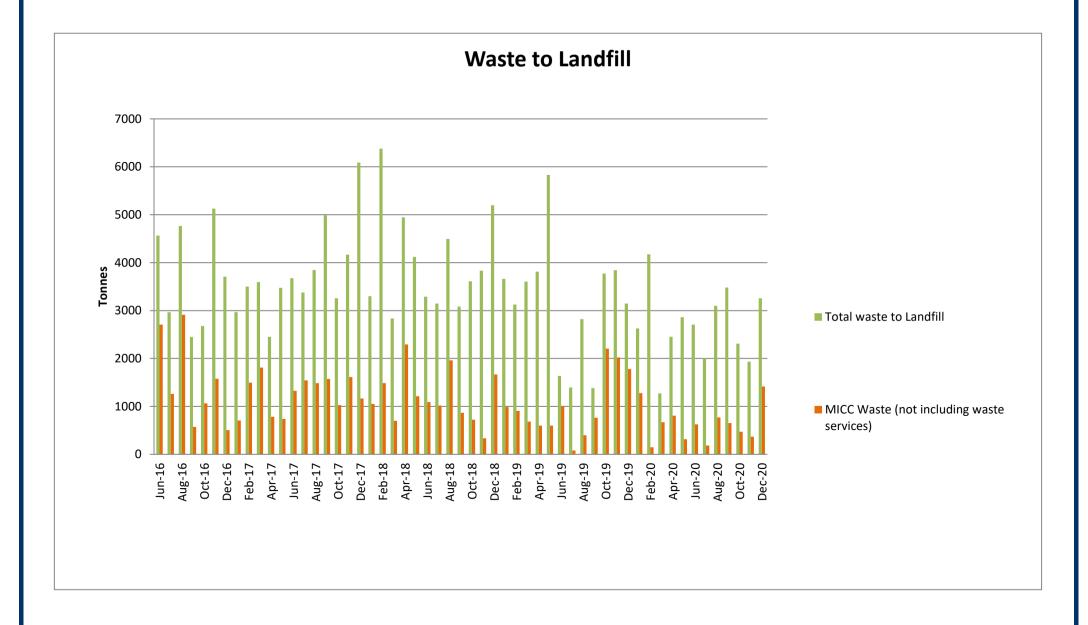
# **DOMESTIC GARBAGE COLLECTION**



# **COMMERCIAL/ BULK GARBAGE COLLECTION**



# **WASTE TO LANDFILL DATA ANALYSIS**







# **ITEM 11.3**

# Compliance & Utilities Services

# **Environmental Services**

# Monthly Report

November & December 2020













# **Table of Contents**

|    | Table of Contents   | 2  |
|----|---|----|
| 1  | EXECUTIVE SUMMARY   | 3  |
| 2  | Environmental Services Monthly Summary – November and December 2020 | 4  |
| 3  | Environmental Services assistance within Council                    | 4  |
|    | 3.1 Property Searches and Environmental Advice for November:        | 4  |
|    | 3.2 Property Searches and Environmental Advice for December:        | 4  |
| 4  | . Trainings/Forums  | 4  |
| 4  | Health Inspections/Administration                                   | 5  |
| 5  | Food Safety/ Administration   | 6  |
|    | 5.1 Food Safety Assessment  | 6  |
|    | 5.2 Food Safety Program   | 6  |
|    | 5.3 Illegal Food Business Investigation                             | 6  |
|    | 5.4 Food safety   | 6  |
|    | 5.5 Temporary Food Stall  | 6  |
| 6  | . Personal Appearance Services (PAS)                                | 7  |
|    | 6.1 Administration – PAS  | 7  |
| 7  | Environmental Protection  | 7  |
|    | 7.1 Environmental Investigation                                     | 7  |
|    | 7.2 Pump Station 13 Overflows                                       | 8  |
| 8  | Public Health   | 8  |
|    | 8.1 Mosquito Complaint  | 8  |
|    | 8.2 Asbestos Removal  | 8  |
|    | 8.3 Sharps disposal   | 8  |
| 9  | . ES Project Updates  | 8  |
|    | 9.1 Environmental Evaluation  | 8  |
|    | 9.2 Environmental Charge  | 9  |
|    | 9.3 Environmental Audit   |    |
|    | 9.4 Little Red Flying-Fox Alternative Roost                         | 9  |
|    | 9.5 Flying Fox Survey   |    |
| 1  | 0.Waste Reduction and Recycling                                     | 10 |
|    | 10.1 Illegal Dumping Investigation                                  | 10 |
|    | 10.2 Illegal Dumping Hotspot Grant Program                          | 10 |
| 1  | 1. Biosecurity and Vector Control                                   | 10 |
| 1  | 2. Objectives for December 2020 and January 2021                    | 11 |
|    | 12.1 December 2020 Objectives:                                      | 11 |
|    | 12.2 January 2021 Objectives:                                       | 11 |
| 1: | 3. Operational Budget Performance                                   | 12 |





#### 1. EXECUTIVE SUMMARY

The Environmental Services (ES) department responded to various complaints regarding environmental nuisances, public health, illegal dumping etc. (Refer to table 1 below).

Table 1: Number of complaints Environmental Services responded in November and December 2020.

| Environmental Services Complaints | November 2020 | December 2020 |
|-----------------------------------|---------------|---------------|
| Environmental Nuisance            | 7             | 0             |
| Public Health                     | 2             | 2             |
| Food Safety                       | 0             | 1             |
| Illegal Dumping                   | 13            | 3             |
| Asbestos                          | 1             | 0             |

The ES officers conducted inspections of 14 food premises, 18 non-high risk personal appearance services (PAS) and three (3) high risk PAS and investigated three (3) illegal food businesses in November 2020; and inspected one (1) food premises, two (2) non-high-risk PAS and investigated one (1) illegal food businesses in December 2020.

The ES department assessed and issued three (3) temporary food stall licence in November 2020 and three (3) temporary food stall licences in December 2020.

The ES officers attended two (2) forums in November 2020: Local Government Illegal Dumping Partnership Program Surveillance Camera Forum and Flying Fox Forum

The ES department undertook monthly (November 2020) and quarterly ground water monitoring (December 2020) at Council's landfill site. Five (5) new bores were installed in and around landfill in November 2020 to assist in further assessing impact from landfill activities.

The ES department participated in the flying-fox survey coordinated by the Australian Government Department of Environment and Science in November 2020. An estimate of 4000 bats were counted at the Sunset Suburb.

The ES department organised a Community Consultation Session to inform the community of Council's plans to establish the Alternative Flying Fox Roost Site in November 2020.

The ES department organised installation of illegal dumping signage for the Hotspot Grant Program at seven (7) new locations in December 2020.

#### In summary - November 2020:



2 Environmental complaints and 13 illegal dumping cases were investigated



Investigated 3 Illegal operation of food businesses



Conducted community consultation session regarding flying fox alternative roost site



Inspected 14 fixed food premises;18 non-high-risk PAS; and 3 high-risk PAS



5 new bores and were installed at the landfill

#### In summary – December 2020:



2 Public Health concerns were investigated



Investigated 1 Illegal operation of food businesses and 1 food safety concern



3 Illegal Dumping Investigations undertaken



Inspected 1 fixed food premises and 2 non-high-risk PAS



Undertook quarterly landfill groundwater monitoring





## 2. Environmental Services Monthly Summary - November and December 2020

The ES team responded to customer service requests and investigated complaints received in relation to various issues as described in the table below.

Table 2: Overview of Environmental Services Request for Service/Complaints

|                         | onmental Services Requests for Service /        | November | November | December | December |
|-------------------------|---|----------|----------|----------|----------|
| Complaints              |   | 2019     | 2020     | 2019     | 2020     |
| Customer service -      | initiated requests                              | 7        | 18       | unknown  | 5        |
| Food safety and lice    | ensing - Enquiries / Clarification / Complaints | 9        | 8        | 4        | 11       |
| Public health risk      | Enquiries                                       | 1        | 6        | 0        | 0        |
|                         | Service Requests                                | 4        | 0        | 3        | 3        |
| Environment             | Enquiries                                       | 3        | 7        | 1        | 1        |
|                         | Service Requests                                | 1        | 9        | 2        | 2        |
| Littering or illegal do | umping - Notifications / Complaints             | 1        | 5        | 6        | 6        |
| Discharge of prescr     | ibed contaminant - Notifications / Complaints   | 0        | 1        | 0        | 0        |
| Vector risk - Diseas    | e transmitted by animal or insect               | 0        | 6        | 0        | 0        |
| Environmentally Re      | 0   | 0        | 0        | 0        |          |
| Asbestos related er     | 1   | 2        | 0        | 0        |          |
|                         |   | 27       | 62       | 16       | 34       |
| Totals                  |   |          |          |          |          |

#### 3. Environmental Services assistance within Council

#### 3.1 Property Searches and Environmental Advice for November:

The ES department assessed 29 property search requests for health licences/registrations and environmental conditions: and two (2) environmental assessments for development application from the Development and Land Use Department.

#### 3.2 Property Searches and Environmental Advice for December:

The ES department assessed 22 property search requests for health licences/registrations and environmental conditions.

# 4. Trainings/Forums

The ES officers attended two (2) online forums in November 2020– 'Local Government Illegal Dumping Partnership Program (LGIDPP) Surveillance Camera Forum' and the 'National Flying Fox Forum'. The LGIDPP Surveillance Camera Forum was organised by Waste Partnerships Team (DES) to provide opportunity for Councils to share experiences and learnings from the use of surveillance cameras for illegal dumping compliance work.

The National Flying Fox Forum went over a two-day period and included presentations from environmental consultancies, researchers, wildlife volunteer groups, and all levels of government from across Australia. The forum provided an opportunity for the officers to gain a deeper understanding of flying fox protection and management options.







# 5. Health Inspections/Administration

Budget - the expenditure was at 37% in November and 47% in December

Table 3 outlines an overview of the registered businesses for each category in Mount Isa and the number of inspections conducted.

Table 3: Registered Businesses and Inspections Conducted

| ES licenced premises / activities                  | Registered B | usinesses | Inspections |           |           |  |
|--|--------------|-----------|-------------|-----------|-----------|--|
|  |              |           |             | Conducted |           |  |
|  | November     | December  | November    | December  | 2020/2021 |  |
|  | 2020         | 2020      | 2020        | 2020      |           |  |
| Food Premises Business (fixed, mobile and footpath | 102          | 102       | 14          | 15        | 98        |  |
| dining)  |              |           |             |           |           |  |
| Registered Businesses with Environmental Authority | 3            | 3         | 0           | 0         | 0         |  |
| Permits  |              |           |             |           |           |  |
| Registered Caravan Parks / Camping Grounds with    | 9            | 9         | 0           | 0         | 0         |  |
| Permits  |              |           |             |           |           |  |
| Higher Risk Personal Appearance Services (PAS)     | 3            | 3         | 3           | 3         | 4         |  |
| with Licences                                      |              |           |             |           |           |  |
| Non-higher Risk Personal Appearance Services with  | 21           | 21        | 18          | 20        | 22        |  |
| Notifications                                      |              |           |             |           |           |  |
| Licenced Swimming Pools                            | 2            | 2         | 0           | 0         | 0         |  |
| Totals   | 140          | 140       | 22          | 22        | 124       |  |

# **Registered Businesses / Activities**

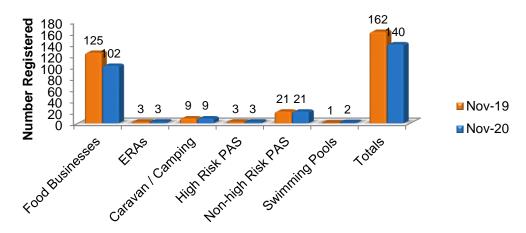


Figure 1. Comparison of Registered Businesses (November 2019 / November 2020)





# **Registered Businesses / Activities**

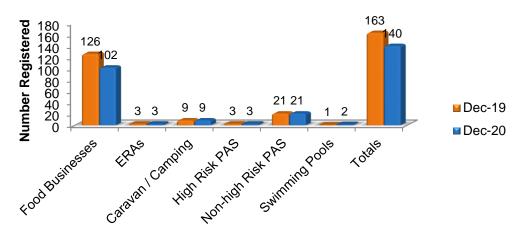


Figure 2. Comparison of Registered Businesses (December 2019 / December 2020)

## 6. Food Safety/Administration

Budget – expenditure was at 47% in November 2020 and 56% in December 2020.

#### **6.1 Food Safety Assessment**

Environmental Health Officer conducted food safety inspection of nine (9) home-based food businesses including a new business in November 2020 and inspected one (1) fixed food premises in December 2020. The businesses were assessed against the requirements of the *Food Act 2006* and *Food Standard Code*. All the businesses were issued with a report outlining non-compliances observed during the inspection.

#### **6.2 Food Safety Program**

A Food Safety Program (FSP) is a written document indicating how a food business will control the food safety hazards associated with the food handling activities of the business particularly for catering events. In accordance with the *Food Act 2006*, all accredited FSP are required to have their compliance audit conducted at a determined frequency by an approved auditor for the food business. In November 2020, the ES department sent out food safety programme audit reminder notices to six (6) food businesses that require audit of their FSP by an approved auditor.

The ES department received eight (8) compliance audit report in December 2020 for the FSP that provided onsite/off site catering. Corrective actions for the non-compliances outlined in the audit report will be addressed with the individual businesses during scheduled food safety inspections.

#### 6.3 Illegal Food Business Investigation

The ES department investigated three (3) complaints relating to illegal operation of licensable food businesses in November 2020. One of the investigations was finalised and the business was issued with a Warning Notice advising to cease operation immediately and obtain the relevant licence from Council should they intend to continue their operation. The ES department investigated one (1) illegal food business in December i.e., operating without a licence. The business was issued with a Warning Notice and was advised of the requirements for a food licence under the *Food Act 2006* to sell food to the public.

#### 6.4 Food safety

The EHO attended a complaint in relation to an unhygienic food premises and unsafe food handling practices in December 2020. The manager of the food business was made aware of the complaint and was given verbal directions to maintain the cleanliness of the premises as per the *Food Standard Code* and to comply with the licence conditions.

#### 6.5 Temporary Food Stall

ES department issued: three (3) temporary food stall licences in November 2020 to conduct food stall at the community markets and netball courts; and (3) temporary food stall licences in December 2020 to conduct food stalls for the event - Christmas in the City.







Figure 3. Temporary Food Stall Operation

# 7. Personal Appearance Services (PAS)

Budget – expenditure was at 58% in November 2020 and 69% in December 2020.

#### 7.1 Administration - PAS

The ES department undertook inspections of businesses providing personal appearance services (higher and non-higher risk) in the town. A total of 17 non-higher risk PAS (hair salon and other beauty treatment) and three (3) higher risk PAS (tattoo and other beauty services involving skin penetration) were inspected in November 2020; and two (2) non-higher risk PAS were in December 2020. The non-higher risk PAS businesses were inspected for compliance with the industry guideline – "Infection Control Guidelines for Personal Appearance Services 2012"; and the higher risk PAS businesses were inspected for compliance against their licence conditions. All the businesses were issued with inspection report based on findings during the assessment.



#### 8.Environmental Protection

Budget - expenditure was at 45% in November 2020 and 48% in December 2020.

#### 8.1 Environmental Investigation

The ES department received seven (7) service requests in relation to environmental nuisance/harm such as noise, prescribed water contaminants etc in November 2020. One of the requests was to trim roost trees following the departure of flying foxes, which is being actioned. The second request was suspected release of prescribed water contaminants (wastewater and oil) onto the stormwater drain from a food business. All the other service requests are still under investigation.

# Report

# **Environmental Services**



#### 8.2 Pump Station 13 Overflows

Council's Sewage Pump Station 13 overflowed twice, on 16.11.2020 and 23.11.2020, into a small creek adjacent to the pump station. No environmental impacts were observed, and the overflows did not reach the Leichardt River. Both overflows were reported to the Department of Environment and Science.

#### 9. Public Health

#### 9.1 Mosquito Complaint

The ES department received two (2) service requests relating to mosquito invasion in residential properties in November 2020. One of the complaints was finalised by identifying the source, i.e. water ponding from a leaking tap that

Figure 5. Discharge point of pump station 13 overflow

serves as mosquito breeding site. The responsible party was asked to fix the issue immediately. The second complaint is currently under investigation to identify the source; Vector control officer has been engaged to assess the area and treat the nearby water bodies with stagnate water to address the issue. Department also finalised an ongoing case of mosquito nuisance resulted from an abandoned swimming pool at a residential property by engaging the responsible party to undertake the clean-up of the pool.

#### 9.2 Asbestos Removal

In November 2020, the ES department responded to a service request forwarded by Council's Waste Management Team regarding inappropriate disposal of asbestos containing materials (ACM). The responsible person was identified and advised of Council's requirements for accepting regulated waste such as ACM as follows:

- Removal of asbestos containing materials that is more than 10m<sup>2</sup> must be undertaken by a business with a current Class A or class B asbestos removal licence or hold a certificate obtained under arrangements established by QLD Health.
- All debris/material that has or is likely to have asbestos must be double wrapped in plastic bags or sheeting that is at least 200 micron thick, sealed with adhesive tape, and appropriately labelled before disposing at the landfill.

#### 9.3 Sharps disposal

In December 2020, the ES department responded to a service request in relation to disposal of used syringe along the nature strip in residential area. The ES officers collected the syringe from the site for correct disposal.

# 10. ES Project Updates

#### 10.1 Environmental Evaluation

In November 2020, a routine monthly landfill groundwater monitoring at Council's landfill site was undertaken, prior to the drilling of the new bores. A contractor drilled five (5) additional groundwater bores in and around the Landfill area, which will assist in further assessment of the impacts from landfill activities. A consultant was contracted to assist the ES team with installing pumps in the new bores.

In December 2020, quarterly groundwater monitoring was undertaken at the 15 bores located in and around the Landfill site, including the five (5) new bores that were drilled last month. This sampling event included tests for an extended suite of parameters, as requested by the consultants assisting Council with the Environmental Evaluation.









#### **10.2 Environmental Charge**

The ten (10) projects that were approved by Council to be implemented in the 2020/2021 financial year are currently in the planning stages. Once these projects have been scoped and planned, works will begin next month to ensure the execution of these projects by the end of the financial year.

#### 10.3 Environmental Audit

The objective of the audit was to identify and address gaps and potential non-compliances at Council facilities to improve overall environmental performance. The environmental audit reports identified actions and recommendations to be

implemented at each site. The ES team is working with representatives from each Council site to assist with implementing these improvements.

## 10.4 Little Red Flying-Fox Alternative Roost

A Community Consultation Session was undertaken in November 2020 with the assistance of a flying-fox expert consultant to inform the community of Council's plans to establish the Alternative Roost Site and educate the community about the Little Red Flying-Foxes. Development of the Alternative Roost site with the clearing of vegetation and weeds from the site began in November and continued to December 2020. Concrete pads and other structures located on the site have also been removed. Once the site has been completely cleared, the next stages will include planting trees and grass.



Figure 8. Photo taken during community consultation survey

#### **10.5 Flying Fox Survey**

In November 2020, the ES department undertook surveillance of the flying fox colony that are currently roosting on residential properties at Sunset Suburb. The survey was focused on gathering information on the population size, distribution, feeding habit and movements. The survey result was sent to the Department of Environment and Science which will be beneficial in developing management plans/strategies to reduce conflict between the community and the flying-foxes, without negatively impacting the species persistence. Approximately 4000 bats were counted during the survey roosting on 16 trees in the area.







## 11. Waste Reduction and Recycling

#### 11.1 Illegal Dumping Investigation

In November 2020, the ES department finalised investigation of eight (8) ongoing cases of illegal dumping and investigated five (5) new cases. The waste dumped at all eight (8) sights were cleaned by Council, Mount Isa Water Board and or the offenders themselves. The new cases are currently under investigation with one possible suspect issued with a Show Cause Notice under the Waste Reduction and Recycling Act 2011. A total of 240kg of illegally dumped waste was disposed at the landfill.

The ES Department issued a Penalty Infringement Notice under the Waste Reduction and Recycling Act 2011 for dangerous littering offence in November 2020.

In December 2020, the ES department finalised investigation of two (2) new and one (1) ongoing case of illegal dumping along the Old Mica Creek Road, and nature strip. The wastes dumped at two (2) sites were cleaned by Council's waste management team and the other site was cleaned by the complainant.





residential area.

# 11.2 Illegal Dumping Hotspot Grant Program

The ES department organised installation of illegal dumping signs with the help of Council's Works Depot team in December 2020. Seven (7) new signs were installed on key locations including Moondarra Drive, R48 Reserve, dump road and Old Mica Creek Road. The next stage of the project involves installation of surveillance cameras to monitor hotspots and undertake the investigation of illegal dumping cases when required.



# 12. Biosecurity and Vector Control

In November 2020, The Rural Land Officer (RLO) continued spraying weed killer in borrow pits on the Yelvertof/Gregory Downs road and behind a residential property. RLO submitted the 1080 bait stock control sheets and deed poll sheets to the Biosecurity officer in Charters Towers. The officer attended 92 Mile Stock Route bore facility to take photos of the old steel and concrete tanks and the old water through that need removal.

In December 2020, the RLO conducted a Stock Route Water Facility inspection for the Department of Natural Resources, Mines and Energy. Photos of each asset were taken including the GPS of each facility as part of the inspection that is carried out every three (3) years. Wooroona Helicopters Pty Ltd was contacted to fly the Rural Land Officer to two (2) of the facilities that were hard to reach due to rough road conditions. All the Stock Route Water Facilities were identified to be in a good working order. The officer continued spraying along the river down behind Curry Road and downstream where the Noogoora Burr as the seeds are coming up after the rain. The seeds include Thorn apple and castor oil bush

# Report

# **Environmental Services**



seeds. The officer completed 1080 Baiting Participation Data Sheet for Queensland Wild Dog which involved 940kg meat baits and 400 manufactured baits being sold in December 2020. The RLO responded to an enquiry on planting of native plants from out bush into residential backyard and advised the customer to verify the photos on Council's web page to ensure the plants are native.

## 13. Objectives for December 2020 and January 2021

#### 13.1 December 2020 Objectives:

- · Quarterly landfill groundwater monitoring
- Continue development of Alternative Roost Site
- · Continue spraying of noxious plants before wet season arrives
- Develop food safety newsletter edition 5
- Undertake three (3) personal appearance service inspection
- Installation of seven (7) illegal dumping signs

#### 13.2 January 2021 Objectives:

- Food safety inspection of 25 fixed food businesses
- Develop content and publish Food safety newsletter Edition 5
- Monthly landfill groundwater monitoring
- Continue development of Alternative Roost Site
- Begin works on Environmental Charge projects

# Report

# **Environmental Services**



# 14. Operational Budget Performance

Percentage of expenditure benchmark for budget performance evaluation this report is: 42% (November 2020) and 49% (December 2020) through the Financial Year.

**Table 4 - Operational Budget Performance** 

| Items | Cost Centre    | Cost Description                    |                  | Novemb                          | er 2020                     |                             | December 2020    |                                 |                             |                             |
|-------|----------------|-------------------------------------|------------------|---------------------------------|-----------------------------|-----------------------------|------------------|---------------------------------|-----------------------------|-----------------------------|
|       |                |                                     | Annual<br>Budget | Year to Date Actual Expenditure | Year to<br>Date<br>Variance | % of Depleted Annual Budget | Annual<br>Budget | Year to Date Actual Expenditure | Year to<br>Date<br>Variance | % of Depleted Annual Budget |
| 1.    | 8200-2000-0000 | Health Inspections / Administration | \$207,000        | \$77,435                        | \$129,565                   | 37%                         | \$207,000        | \$98,306                        | \$108,694                   | 47%                         |
| 2.    | 8200-2221-0000 | Health Promotion                    | \$27,000         | \$99                            | \$26,901                    | 0%                          | \$27,000         | \$2,732                         | \$24,268                    | 10%                         |
| 3.    | 8200-2500-0000 | Environmental Protection            | \$285,400        | \$128,002                       | \$157,398                   | 45%                         | \$285,400        | \$137,109                       | \$148,291                   | 48%                         |
| 4.    | 8200-2520-0000 | Food Safety Audits & Administration | \$106,600        | \$50,455                        | \$56,145                    | 47%                         | \$106,600        | \$59,840                        | \$46,760                    | 56%                         |
| 5.    | 8200-3000-0001 | Environmental Administration        | \$90,000         | \$34,856                        | \$55,144                    | 39%                         | \$90,000         | \$40,952                        | \$49,048                    | 46%                         |
| 6.    | 8200-8230-0000 | Personal Appearance Services        | \$80,000         | \$46,007                        | \$33,993                    | 58%                         | \$80,000         | \$55,251                        | \$24,749                    | 69%                         |
| 7.    | 8520-2000-0000 | Environmental Charge Costs1         | \$0              | \$45,732                        | \$45,732                    | 0%                          | \$0              | \$45,732                        | \$45,732                    | 0%                          |
|       | 1              | Totals                              | \$796,000        | \$384,759                       | \$534,716                   | 48%                         | \$796,000        | \$442,095                       | \$353,905                   | 56%                         |

# LOCAL LAWS MONTHLY REPORT

Submitted by Lani Vincent Local Laws Coordinator MagiQ Folder: 5394



# November/December 2020 ITEM 11.4

## **EXECUTIVE SUMMARY**

Animal Management Facility (AMF)

The Pound is now microchipping animals at the facility, Members of the public now have access to bring their animals to the facility to microchip their animals on the same day once a booking has been confirmed.

#### **ANIMAL MANAGEMENT**

**Animal Management Facility (AMF)** 

| November             |    |
|----------------------|----|
| Animals Impounded    | 94 |
| Cats adopted/rescued | 26 |
| Dogs adopted/rescued | 21 |
| Feral Cats           | 49 |
| December             |    |
| Animals Impounded    | 78 |
| Cats adopted/rescued | 8  |
| Dogs adopted/rescued | 5  |
| Feral Cats           | 18 |

#### **Animals Local Laws statistics**

| November           |    |
|--------------------|----|
| Wandering at large | 11 |
| Noise nuisance     | 3  |
| Excess approvals   | 2  |
| Dog attacks        | 2  |
| Impounds           | 6  |
| December           |    |
| Wandering at large | 13 |
| Noise nuisance     | 3  |
| Excess approvals   | 1  |
| Dog attacks        | 5  |
| Impounds           | 7  |

#### **General Local Laws statistics**

| November                        |   |
|---------------------------------|---|
| Abandoned vehicles              | 7 |
| Parking                         | 2 |
| Overgrown/accumulated materials | 1 |
| Approvals park hire             | 1 |
| Footpath usage                  | 4 |
| December                        |   |
| Abandoned vehicles              | 6 |
| Parking                         | 2 |
| Overgrown/accumulated materials | 1 |
| Approval park hire              | 4 |
| Footpath usage                  | 1 |

#### **FACILITY MAINTENANCE**

A misting system arrived for the dog kennels and holding cages however, they are required to be assembled and installed.

The pound has obtained cooling mats and are currently being used for puppies and kittens, to keep out animals cool and prevents heat exhaustion.

Frozen bottles of water are put into the water buckets to keep water cool and homemade popsicles with dog treats are given to the animals on hot days.







Roller blinds at the holding pens have been installed this assist keeping animals cool for animals impounded by members of the public at the holding cages. The AMF staff and caretaker regularly inspect the cages for animals impounded during with week and on weekends.



## **PARKING MANAGEMENT**

- Currently working on auctioning of abandoned vehicles.
- Eight (8) Penalty Infringement notice (PINS) issued in November.

## FINANCIALS - as at November 2020

**Animal Management:** 

| Annia management.                     | \$      | \$      | \$               | \$               |
|---------------------------------------|---------|---------|------------------|------------------|
| Description                           | Nov     | YTD     | <b>Full Year</b> | Variance         |
|                                       | Actual  | Actual  | Budget           | <b>Full Year</b> |
| Animal Control Fees                   |         |         |                  |                  |
| Dog Registrations                     | 102,907 | 175,185 | 245,000          | 69,815           |
| Dog Permits                           | 8,915   | 16,203  | 11,000           | -5,203           |
| Horse Stable Registration             | 3,570   | 7,140   | 6,000            | -1,140           |
| Goat / Piggery Registration           | -       | -       | -                | -                |
| Dog Cats Livestocks Imounding Fees    | 8,337   | 10,625  | 20,000           | 9,375            |
| Dog Breading Permits                  | -       | -       | -                | -                |
| Cat Registrations                     | 3,908   | 6,414   | 8,000            | 1,587            |
| Cats Permits                          | 640     | 1,280   | 2,000            | 720              |
| Cat Trap / K9 Collar Hire Fee         | -       | -       | 3,000            | 3,000            |
| Permits for Regulated Dogs            | 2,035   | 3,925   | 7,000            | 3,075            |
| Sale of Animals                       | -       | -       | -                | -                |
| Pick Injured Animal & Transfer to Vet | -       | -       | -                | -                |
| Collection of Cat Trap with Animal    | -       | -       | 2,000            | 2,000            |
| Sale of Animals Dog or Puppy          | 16,357  | 17,307  | 34,000           | 16,693           |
| Sale of Animals Cat or Kitten         | 8,318   | 10,221  | 13,000           | 2,779            |
| Sale of Animals Livestock             | -       | -       | -                | -                |
| Sale of Animals - Over and Under      | -       | -       | -                | -                |
| TOTAL REVENUE                         | 154,987 | 248,300 | 351,000          | 102,700          |
| Pound Employess Costs                 | 64,599  | 36,642  | 208,000          | 171,358          |
| Pound Materials and Services          | 82,162  | 60,251  | 73,700           | 13,449           |
| Pound Transport                       | 2,848   | 1,778   | -                | -1,778           |
| TOTAL EXPENSES                        | 149,609 | 98,671  | 149,609          | 183,029          |
| PROFIT (LOSS)                         | 5,378   | 149,629 | 201,391          | (80,329)         |

#### Local Laws:

|                                     | \$        | \$        | \$        | \$        |
|-------------------------------------|-----------|-----------|-----------|-----------|
| Description                         | Nov       | YTD       | Full Year | Variance  |
|                                     | Actual    | Actual    | Budget    | Full Year |
| <b>Local Laws Infringement Fees</b> |           |           |           |           |
| Abandoned Vehicle Sales             | -         | -         | 13,000    | 13,000    |
| Overgrown Allotment Fines           | -         | -         | 8,000     | 8,000     |
| Water Infringments                  | 1,731     | 1,893     | 36,000    | 34,107    |
| Regulated Parking Fines             | -         | -         | 130,000   | 130,000   |
| Animals at Large                    | 15,133    | 19,973    | 104,000   | 84,027    |
| Footpath Obstruction                | 498       | 498       | 2,000     | 1,502     |
| Non-Compliance Regulated Dogs       | -         | -         | 9,000     | 9,000     |
| Election Signage Application Fee    | 75        | 75        | -         | (75)      |
| TOTAL REVENUE                       | 17,437    | 22,439    | 302,000   | 279,561   |
| Employess Costs                     | 299,010   | 352,382   | 736,000   | 383,618   |
| Materials and Services              | 48,517    | 61,285    | 205,550   | 144,265   |
| Transport                           | 5,231     | 6,303     | 108,000   | 101,697   |
| TOTAL EXPENSES                      | 352,758   | 419,970   | 1,049,550 | 629,580   |
| PROFIT (LOSS)                       | (335,321) | (397,531) | (747,550) | (350,019) |

# FINANCIALS - as at December 2020

Animal Management:

|                                       | \$       | \$      | \$        | \$               |
|---------------------------------------|----------|---------|-----------|------------------|
| Description                           | Dec      | YTD     | Full Year | Variance         |
|                                       | Actual   | Actual  | Budget    | <b>Full Year</b> |
| Animal Control Fees                   |          |         |           |                  |
| Dog Registrations                     | 107,468  | 179,746 | 245,000   | 65,254           |
| Dog Permits                           | 9,115    | 16,403  | 11,000    | -5,403           |
| Horse Stable Registration             | 3,570    | 7,140   | 6,000     | -1,140           |
| Goat / Piggery Registration           | -        | -       | -         | -                |
| Dog Cats Livestocks Imounding Fees    | 11,106   | 13,394  | 20,000    | 6,606            |
| Dog Breading Permits                  | -        | -       | -         | -                |
| Cat Registrations                     | 4,246    | 6,752   | 8,000     | 1,249            |
| Cats Permits                          | 640      | 1,280   | 2,000     | 720              |
| Cat Trap / K9 Collar Hire Fee         | -        | -       | 3,000     | 3,000            |
| Permits for Regulated Dogs            | 1,900    | 3,790   | 7,000     | 3,210            |
| Sale of Animals                       | -        | -       | -         | -                |
| Pick Injured Animal & Transfer to Vet | -        | -       | -         | -                |
| Collection of Cat Trap with Animal    | -        | -       | 2,000     | 2,000            |
| Sale of Animals Dog or Puppy          | 17,296   | 18,246  | 34,000    | 15,754           |
| Sale of Animals Cat or Kitten         | 9,206    | 11,109  | 13,000    | 1,891            |
| Sale of Animals Livestock             | -        | -       | -         | -                |
| Sale of Animals - Over and Under      | -        | -       | -         | -                |
| TOTAL REVENUE                         | 164,547  | 257,860 | 351,000   | 93,140           |
| Pound Employess Costs                 | 83,355   | 36,642  | 208,000   | 171,358          |
| Pound Materials and Services          | 90,751   | 60,251  | 73,700    | 13,449           |
| Pound Transport                       | 3,588    | 1,778   | -         | -1,778           |
| TOTAL EXPENSES                        | 177,694  | 98,671  | 177,694   | 183,029          |
| PROFIT (LOSS)                         | (13,147) | 159,189 | 173,306   | (89,889)         |

**Local Laws:** 

| Description                         | \$<br>Dec<br>Actual | \$<br>YTD<br>Actual | \$<br>Full Year<br>Budget | \$<br>Variance<br>Full Year |
|-------------------------------------|---------------------|---------------------|---------------------------|-----------------------------|
| <b>Local Laws Infringement Fees</b> |                     |                     |                           |                             |
| Abandoned Vehicle Sales             | 273                 | 273                 | 13,000                    | 12,727                      |
| Overgrown Allotment Fines           | -                   | -                   | 8,000                     | 8,000                       |
| Water Infringments                  | 1,961               | 2,123               | 36,000                    | 33,877                      |
| Regulated Parking Fines             | 1,306               | 1,306               | 130,000                   | 128,694                     |
| Animals at Large                    | 17,878              | 22,718              | 104,000                   | 81,282                      |
| Footpath Obstruction                | 498                 | 498                 | 2,000                     | 1,502                       |
| Non-Compliance Regulated Dogs       | -                   | -                   | 9,000                     | 9,000                       |
| Election Signage Application Fee    | 75                  | 75                  | -                         | (75)                        |
| TOTAL REVENUE                       | 21,991              | 26,993              | 302,000                   | 275,007                     |
| Employess Costs                     | 346,176             | 399,548             | 736,000                   | 336,452                     |
| Materials and Services              | 59,969              | 72,737              | 205,550                   | 132,813                     |
| Transport                           | 5,648               | 6,720               | 108,000                   | 101,280                     |
| TOTAL EXPENSES                      | 411,793             | 479,005             | 1,049,550                 | 570,545                     |
| PROFIT (LOSS)                       | (389,802)           | (452,012)           | (747,550)                 | (295,538)                   |

| Report Prepared by:     | Report Authorised by:                   |
|-------------------------|---|
| Lani Vincent            | Priviledge Mapiye                       |
| Coordinator, Local Laws | Acting Manager Environmental/Local Laws |
| 12.01.2021              | 13.11.2020                              |

Submitted by: Customer Services Department Coordinator Donna Olivero Magiq Folder ID: 4755



# **November / December 2020**

**ITEM 12.1** 

# **Executive Summary**

A total of 2,111 Telephone Calls were answered in November and 1,498 in December at Mount Isa City Council Customer Service Call Centre, with a majority of calls referring to containers for change reopening date, animal management matters, water leak and missed bin/broken wheelie bin issues and requests for information relating to building approvals.

Customer telephone calls averaged 100 per day during November and 83 per day during December.

In November there were 446 and 393 in December customer requests recorded in iCasework across all Council Departments. The top 3 being Local Laws – animal management matters - 107, Water and Sewerage issues – 206 and property transfers and concealed water leak issues to the Revenue Department - 133. Of the 839 cases in November and December there are currently 749 closed leaving 90 remaining open as of 31 December, with further action required.

There are 11,338 year-to-date (YTD commenced 19 November 2019) customer requests recorded in iCasework with 502 currently open.

#### **COVID-19 Action Items**

- Installation of sneeze guards on the customer service counters 31 August
- Installation of floor stickers detailing spacing to encourage social distancing
- Social distancing staff workstations and customer waiting area, sanitising counters and EFT machines, visitor self-assessment questionnaire (updated 4 August) – form use ongoing and installation of updated Covid-19 public signage 7 August
- Covid-19 Social Distancing training session for Customer service staff completed 15 July 2020

#### **Camooweal Agent**

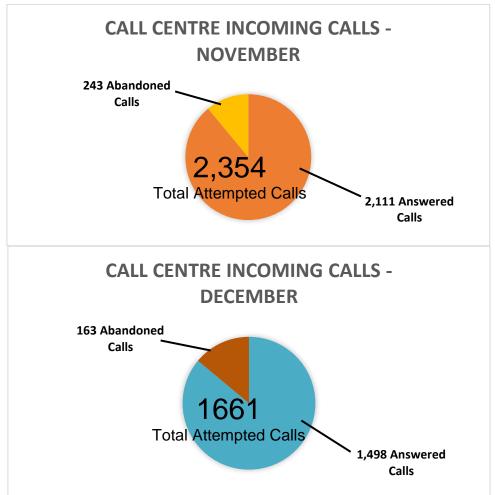
Camooweal Items for Council consideration:

- Rubbish collecting at the skip bins iCase #502981
- Boiled water notice issued 2020 does it still apply iCase #502982
- Follow up on requested sign to Camooweal Caves iCase #502983

Submitted by: Customer Services Department Coordinator Donna Olivero Magiq Folder ID: 4755



# **November / December 2020 Telephone Activity- Total Incoming Calls**



Note: Abandoned calls refer to calls that have ended before any conversation occurs, e.g. public have either dialled the wrong number, called during a busier period or have not wanted to be placed into the queue, or calls were made outside customer service trading hours.

#### Telephone Call Response Time - December 2020 Only

Of 1,498 calls 85.7% were answered within 60 seconds, with 498 transferred internally and 1,000 calls responded to in the first instance or entered into iCasework to be handled by various departments of Council. Customer telephone calls averaged 83 per day during December.

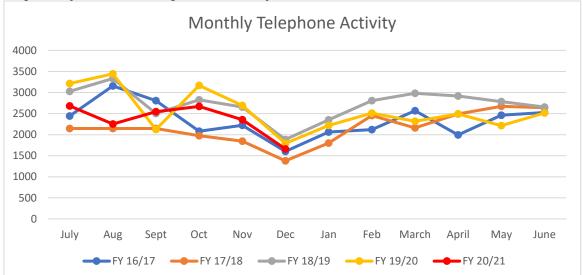
\*\*Calls not answered in the 60 second time frame, refer to either calls placed into the queue during high call traffic where all available staff are already engaged in phone calls and / or customer service.

Submitted by: Customer Services Department Coordinator Donna Olivero

Magiq Folder ID: 4755



#### Monthly Telephone Activity - FYE Comparison 2016 - 2020



<sup>\*</sup> Telephone calls received during November and December were predominantly relating to containers for change reopening date, animal management matters, water leak issues, missed bin and damaged wheelie bins.

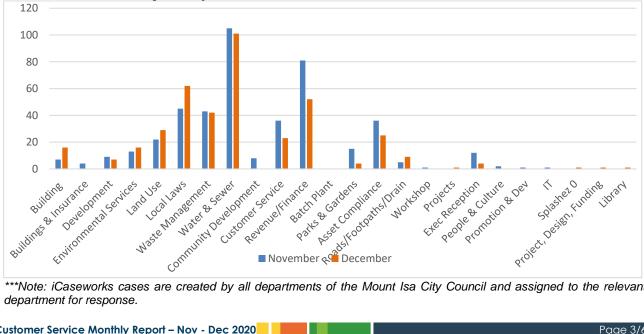
#### iCasework Summary December 2020

Mount Isa City Council receives enquires and requests from the public via a range of communication methods. In order to maintain credible, trackable records and allow public communications to be assessed and answered in a timely manner, Mount Isa City Council has implemented the use of iCasework throughout its departments.

iCasework is used to assign enquiries, applications, service requests and complaints through to the relevant departments within Mount Isa City Council. During the month of December, 393 cases were created across Council's Departments with 90 cases remaining open as of 31 December 2020. Year to date open cases are 502. iCasework recorded a rise in requests for Building, Environmental Health, Land Use and Local Laws matters and decreases for all other Council Departments.

<sup>\*\*</sup> Note: iCasework cases detailed in this report are as per first point of contact request. Each case is investigated on a Departmental level and may be re categorised, as appropriate. Year to date cases commenced the date when iCasework was implemented - 19 November 2019.





<sup>\*\*\*</sup>Note: iCaseworks cases are created by all departments of the Mount Isa City Council and assigned to the relevant department for response.

Submitted by: Customer Services Department Coordinator Donna Olivero

Magiq Folder ID: 4755



# iCasework All Departments Summary

November/December 2020 Comparison and Year to Date Cases

| Department      | Service Team   | Case Type                                 | Nov | Dec | Open<br>Cases at<br>31 Dec | Cases YTD commenced 19/11/19 | Open Cases<br>YTD<br>commenced<br>19/11/19 |
|-----------------|--|---|-----|-----|----------------------------|------------------------------|--|
| Chief Executive | e Officer  |   |     |     |                            | 6,755                        |  |
|                 | Building   | Applications                              | 6   | 13  | 13                         |                              |  |
|                 |  | Enquiries                                 | 0   | 1   |                            |                              |  |
|                 |  | Service Requests                          | 1   | 2   |                            |                              |  |
|                 |  | Total                                     | 7   | 16  | 13                         |                              | 97   |
|                 | Development  | Applications                              | 1   | 2   | 1                          |                              |  |
|                 | incl Dispensation and                                  | Enquiries                                 | 1   | 0   |                            |                              |  |
|                 | development applications                               | Service Requests                          | 7   | 5   | 4                          |                              |  |
|                 |  | Total                                     | 9   | 7   | 5                          |                              | 59   |
|                 | <b>Environmental Services</b>                          | Service Requests                          | 10  | 11  | 2                          |                              |  |
|                 | incl illegal dumping,                                  | Enquiries/Applications                    | 3   | 5   | 1                          |                              |  |
|                 | asbestos, food licencing                               | Total                                     | 13  | 16  | 3                          |                              | 27   |
|                 | Land Use   | Service Requests                          | 0   | 5   | 3                          |                              |  |
|                 | incl horse paddock, trustee                            | Enquiries                                 | 3   | 0   |                            |                              |  |
|                 | agree & property search                                | Applications                              | 19  | 24  | 13                         |                              |  |
|                 |  | Total                                     | 22  | 29  | 16                         |                              | 25   |
|                 | Local Laws   | Service Requests                          | 41  | 59  | 33                         |                              |  |
|                 | incl animal- permits, registration, noise, collection; | Applications                              | 4   | 3   | 1                          |                              |  |
|                 | abandoned vehicle parking,                             | Enquiries                                 | 0   | 0   |                            |                              |  |
|                 | overgrown allotments                                   | Total                                     | 45  | 62  | 34                         |                              | 74   |
| Corporate and   | Finance  |   |     |     |                            | 2,583                        |  |
|                 | Customer Service                                       | Enquiries                                 | 2   | 0   |                            |                              |  |
|                 | incl Sewer & Drain plan,<br>building files             | Service Requests                          | 34  | 23  | 1                          |                              |  |
|                 | -  | Total                                     | 36  | 23  | 1                          |                              | 4  |
|                 | Revenue / Finance                                      | Enquiries                                 | 9   | 0   |                            |                              |  |
|                 | incl payment commitment,                               | Service Requests                          | 72  | 52  |                            |                              |  |
|                 | auth to act, change of details                         | Total                                     | 81  | 52  |                            |                              | 26   |
|                 | IT   | Service request                           | 1   | 0   |                            |                              |  |
|                 |  | Total                                     | 1   | 0   |                            |                              | 1  |
|                 | Splashez   | Service Requests                          | 0   | 1   | 1                          |                              |  |
|                 |  | Total                                     | 0   | 1   | 1                          |                              | 3  |
| Engineering Se  | ervices  |   |     |     |                            | 1,678                        |  |
|                 | Cemetery   | Service Requests                          | 0   | 0   |                            |                              |  |
|                 | -  | Total                                     | 0   | 0   |                            |                              |  |
|                 | Batch Plant & Materials                                | Enquiry/Service Req                       | 0   | 0   |                            |                              |  |
|                 |  | Total                                     | 0   | 0   |                            |                              |  |
|                 |  |   |     | 4   |                            |                              |  |
|                 | Parks & Gardens  | Service Requests                          | 15  | -   |                            |                              |  |
|                 | Parks & Gardens Incl maintenance, tree                 | Service Requests  Applications            | 0   | 0   |                            |                              |  |
|                 |  | Service Requests  Applications  Enquiries |     |     |                            |                              |  |

Submitted by: Customer Services Department Coordinator Donna Olivero

Magiq Folder ID: 4755



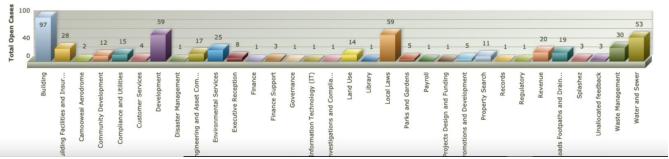
| Department   | Service Team   | Case Type           | Nov | Dec | Open<br>Cases at<br>31 Dec | Cases YTD commenced 19/11/19 | Open Cases<br>YTD<br>commenced<br>19/11/19 |
|--------------|--|---------------------|-----|-----|----------------------------|------------------------------|--|
|              | Asset Compliance   | Service Request     | 2   | 0   |                            |                              |  |
|              | Incl plumbing compliance,                                    | Applications        | 32  | 24  |                            |                              |  |
|              | works on MICC property,                                      | Enquiries           | 2   | 1   |                            |                              |  |
|              | water service  | Total               | 36  | 25  |                            |                              | 20   |
|              | Road Footpath & Drainage                                     | Service Requests    | 5   | 9   |                            |                              |  |
|              | Incl roadwork/closures,                                      | Enquiries           | 0   | 0   |                            |                              |  |
|              | hazards, pothole, St sweep                                   | Total               | 5   | 9   |                            |                              | 19   |
|              | Workshop   | Service Requests    | 1   | 0   |                            |                              |  |
|              |  | Total               | 1   | 0   |                            |                              |  |
|              | Project, Design & Funding                                    | Service Request     | 0   | 0   |                            |                              |  |
|              |  | Enquiries           | 0   | 1   |                            |                              |  |
|              |  | Total               | 0   | 1   |                            |                              | 1  |
|              | Waste Management   | Service Requests    | 40  | 41  | 3                          |                              |  |
|              | incl bin damages, asbestos dumping, bin hire,                | Complaint           | 1   | 0   |                            |                              |  |
|              | missed/replacement bins                                      | Enquiries           | 2   | 1   |                            |                              |  |
|              |  | Total               | 43  | 42  | 3                          |                              | 30   |
|              | Water and Sewer  | Service Requests    | 101 | 97  | 12                         |                              |  |
|              | Incl effluent irrigation, sewer blocked flow pressure, water | Applications        | 4   | 2   |                            |                              |  |
|              | leak-fire hydrant meter isolate                              | Enquiries           | 0   | 2   |                            |                              |  |
|              | service application  | Total               | 105 | 101 | 12                         |                              | 53   |
| Executive Se |  |                     | T   |     |                            | 322                          |  |
|              | Building Facilities and Insurance                            | Service request     | 4   | 0   |                            |                              |  |
|              |  | Total               | 4   | 0   |                            |                              | 28   |
|              | Community<br>Development                                     | Application         | 7   | 0   |                            |                              |  |
|              |  | Enquiry/Service Req | 1   | 0   |                            |                              |  |
|              |  | Total               | 8   | 0   |                            |                              | 12   |
|              | Executive Reception  | Service Requests    | 5   | 0   |                            |                              |  |
|              |  | Enquiries           | 7   | 4   | 1                          |                              |  |
|              |  | Total               | 12  | 4   | 1                          |                              | 8  |
|              | Governance   | Complaints          | 0   | 0   |                            |                              |  |
|              |  | Enquiries           | 0   | 0   |                            |                              |  |
|              |  | Total               | 0   | 0   |                            |                              | 1  |
|              | Library  | Complaint           | 0   | 1   | 1                          |                              |  |
|              |  | Total               | 0   | 1   | 1                          |                              | 1  |
|              | People and Culture   | Enquiries           | 2   | 0   |                            |                              |  |
|              |  | Total               | 2   | 0   |                            |                              |  |
|              | Promotion & Development                                      | Service Requests    | 0   | 0   |                            |                              |  |
|              |  | Enquiries           | 1   | 0   |                            |                              |  |
|              |  | Total               | 1   | 0   |                            |                              | 8  |
| iCaseworks ( | Case Totals  |                     | 446 | 393 | 90                         | 11,338                       | 502  |

Submitted by: Customer Services Department Coordinator Donna Olivero

Magiq Folder ID: 4755



Open Cases by Team Assigned: 502



This table represents year to date, (commenced 19 November 2019), open cases created and assigned to each department as of 31 December 2020.

#### **Customer Service COVID-19 Action Items**

- Installation of sneeze guards on the Customer Service counters 31 August
- Installation of floor stickers detailing spacing to encourage social distancing
- Social distancing staff workstations and customer waiting area, sanitising counters and EFT machines, visitor self-assessment questionnaire (updated 4 August form use ongoing) and installation of Covid-19 public signage implemented 19 March – on-going
- Cash payments recommenced Monday 18 June 2020 utilising cash scales to minimise cash handling

#### **Camooweal Update**

Report provided by Camooweal Agent Katherine Green:

| November / December 2020  |       |
|---|-------|
| Total Customer Enquiries  | Nil   |
| Total Customer Complaints   | Nil   |
| Total Enquiries and Complaints  | Nil   |
| Overview of the month:  |       |
| No complaints received for November / December                          | Nil   |
| Concerns for Council Consideration                                      | 3     |
| Rubbish collecting at the skip bins – iCase #502981                     |       |
| Boiled water notice does it still apply – iCase #502982                 |       |
| <ul> <li>Asked for a sign to Camooweal Caves – iCase #502983</li> </ul> |       |
| Receipts taken  |       |
| Cash  | \$487 |
| Cheque  |       |
| Credit Card   |       |
| EFTPOS  |       |
| Total Payments  | \$487 |
| Submitted by Katherine Green  |       |
| Date 31/12/2020   |       |

#### CORPORATE & FINANCIAL SERVICES MONTHLY REPORT

Submitted by Philip Mason – Acting Director Corporate & Financial Services MagiQ Folder ID: 18807



#### 31 December 2020

**ITEM 12.2** 

#### **EXECUTIVE SUMMARY**

In accordance with the requirements of the Local Government Regulation, Council presents a report on the financial operations for the year to date.

The December financial result is an overall surplus for the year to date of \$0.806M comprising an operating deficit of \$4.3M and capital grants received of \$5.1M.

#### **VARIANCES AND ITEMS OF SIGNIFICANCE**

In accordance with Section 204 of the *Local Government Regulation 2012*, a financial report summarising Council's actual performance against budgeted performance must be provided to Council.

#### **Revenue and Expenditure**

#### Revenue and Expenditure Summary as at 31 December 2020

|                             | YTD Actual          | YTD Actual          | YTD Budget          | Budget              |                       |
|-----------------------------|---------------------|---------------------|---------------------|---------------------|-----------------------|
|                             | 31 Dec 19<br>\$'000 | 31 Dec 20<br>\$'000 | 31 Dec 20<br>\$'000 | Full Year<br>\$'000 | YTD %<br>of<br>budget |
| Operating Revenues          | •                   | •                   |                     | •                   | 070/                  |
| Operating Revenues          | 28,304              | 29,214              | 33,617              | 67,234              | 87%                   |
| Operating Expenses          | 30,961              | 33,530              | 34,945              | 69,890              | 96%                   |
| OPERATING RESULT            | (2,657)             | (4,316)             | (1,328)             | (2,656)             |                       |
| Capital Grants<br>Subsidies | 1,959               | 5,123               | 8,048               | 16,095              | 64%                   |
| Developers<br>Contributions | 0                   | 0                   | 3                   | 5                   | -%                    |
| TOTAL                       | (699)               | 807                 | 6,723               | 13,444              |                       |

#### Operating Revenue

Council's operating revenue is unfavourable to budget (\$4.403M) which mainly relates to lower contract works income for private and flood relief works; also, lower Financial Assistance Grants (FAGs) received to date. Financial Assistance Grants for 2020/21 were 50% advance funded in the previous financial year. If the advance funding model continues, the FAG portion will rectify by year end. This is expected to be advance funded for 2021/22 in May / June 2021.

#### **Operating Expenses**

Operating expenses are favourable overall to budget (\$1.415M) for the year to date. Most service areas are aligning with budget to this point although employee costs overall are lower than expected due to vacancies. At this time MICC has not experienced any significant flood events. The midyear budget review will determine further budget requirements for the remainder of the year.

#### **Capital Grants**

The register of grants is being updated as funds are received to ensure specific conditions and restrictions on each are observed; capital expenditure remains significantly below projections.

Finance Monthly Report Page 1/3

#### CORPORATE & FINANCIAL SERVICES MONTHLY REPORT

Submitted by Philip Mason – Acting Director Corporate & Financial Services MagiQ Folder ID: 18807



#### Capital

#### Capital Summary as at 31 December 2020

|                         | 31 Dec 19<br>\$'000 | 31 Dec 20<br>\$'000 | Full Year<br>\$'000 | YTD % |
|-------------------------|---------------------|---------------------|---------------------|-------|
| Facilities and Land     | 2,338               | 978                 | 14,087              | 7%    |
| Roads and Road Drainage | 6,240               | 1,004               | 4,957               | 20%   |
| Water and Sewer         | 329                 | 986                 | 7,209               | 14%   |
| Other Fixed Assets      | 885                 | 119                 | 3,155               | 4%    |
| TOTAL                   | 9,792               | 3,087               | 29,408              | 10%   |

Note - December 2019 results have been included as a comparative.

Capital expenditure remains low in December (\$3.09M expended YTD) and will not increase significantly until February 2021. A 'project by project' basis review with project sponsors is undertaken weekly which is intended to move the program along and also identify projects which may not proceed. This information will be presented to Council as part of the mid-year review.

#### Rates

Outstanding Aged Rates Balance as at 31 December 2020

| Month<br>FY20/21 | 366<br>Days<br>Arrears<br>\$'000 | 181 - 365<br>Days<br>Arrears<br>\$'000 | 31 - 180<br>Days<br>Arrears<br>\$'000 | 1 - 30<br>Days<br>Arrears<br>\$'000 | Current<br>Not Yet<br>Due<br>\$'000 | Total  |
|------------------|----------------------------------|--|---------------------------------------|-------------------------------------|-------------------------------------|--------|
| Oct 2020         | 3,625                            | 1,364                                  | 693                                   | 4,783                               | 1,800                               | 10,483 |
| Nov 2020         | 3,439                            | 1,235                                  | 4,104                                 | 80                                  | 534                                 | 9,392  |
| Dec 2020         | 3,400                            | 1,169                                  | 3,326                                 | 69                                  | 7                                   | 7,971  |

Note: excludes prepayments of \$1,114K

- Non-Residential Properties Water Notices were issued on the 10 November 2020 and were due on the 11 December 2020.
- o Currently there are 258 rate payers that are on payment arrangement plans.

#### **Other Debtors**

#### Aged Debtors Report as at 31 December 2020

| Month<br>FY20/21 | 90 Days<br>\$'000 | 60 Days<br>\$'000 | 30 Days<br>\$'000 | Current<br>\$'000 | TOTAL<br>\$'000 |
|------------------|-------------------|-------------------|-------------------|-------------------|-----------------|
| Oct 2020         | 88                | 6                 | 31                | 173               | 299             |
| Nov 2020         | 91                | 6                 | 22                | 167               | 286             |
| Dec 2020         | 91                | 0                 | 139               | 478               | 708             |

Invoices for Department of Transport & Main Road, Fulton Hogan Industries Pty Ltd, MICC Owned Enterprises, Mount Isa Race Club expenditure for November were raised in December. Most of these invoices are due in the next month.

Finance Monthly Report Page 2/3

#### CORPORATE & FINANCIAL SERVICES MONTHLY REPORT

Submitted by Philip Mason – Acting Director Corporate & Financial Services MagiQ Folder ID: 18807



#### **QTC Loan Balances**

 Council loan balances are paid every quarter and balances will reduce on a quarterly basis once repayments are made. Interest is also paid every quarter therefore does not add to the loan balance. Last quarter balance \$21.780M.

#### QTC Loans as at 31 December 2020

| Description                  | Loans<br>Month/Year<br>Start | Original<br>Principal<br>\$'000 | Loan<br>Balances<br>\$'000 | Interest<br>Rate | Final<br>Payment<br>Due |
|------------------------------|------------------------------|---------------------------------|----------------------------|------------------|-------------------------|
| Healey Heights development,  | March 0000                   | 7.000                           | 4.000                      | 7 000/           | 45/00/0000              |
| Roads, Water and Sewer works | March 2009                   | 7,000                           | 4,209                      | 7.28%            | 15/06/2029              |
| Roads, Water and Sewer works | December 2009                | 5,000                           | 3,157                      | 6.39%            | 15/06/2030              |
| Sewer upgrade                | December 2010                | 5,875                           | 3,144                      | 6.30%            | 15/12/2028              |
| Sewer upgrade                | September 2011               | 5,000                           | 3,449                      | 4.89%            | 15/06/2032              |
| Sewer upgrade                | September 2012               | 5,000                           | 3,641                      | 5.06%            | 15/12/2032              |
| Sewer upgrade                | September 2013               | 5,000                           | 3,800                      | 4.32%            | 15/03/2034              |

| 30 DAY CASH ANALYSIS              | \$'000        |
|-----------------------------------|---------------|
| Cash at Bank – 31st December 2020 | 55,623        |
| Total Cash Restrictions           | (37,924)      |
| TOTAL UNRESTRICTED CASH           | <u>17,699</u> |

#### **COMING UP**

• The mid-year budget review process commenced in mid-November and will incorporate any adjustments identified in the current 6 months for this financial year.

## MOUNT ISA CITY COUNCIL Statement of Income and Expenses For the year ended 30 June 2021

|                                     | Actuals<br>31 Dec 2020 | Full Year Budget | YTD % |
|-------------------------------------|------------------------|------------------|-------|
| Operating Revenue                   |                        |                  |       |
| Rates and Charges                   |                        |                  |       |
| General Rates                       | 7,609,192              | 15,050,000       | 51%   |
| Water Access Charge                 | 4,896,241              | 10,200,000       | 48%   |
| Water Consumption Charges           | 3,212,744              | 5,829,000        | 55%   |
| Sewerage Rates                      | 3,604,639              | 7,197,000        | 50%   |
| Garbage Rates                       | 1,860,346              | 3,913,000        | 48%   |
| Environment Charge                  | 213,636                | 418,000          | 51%   |
| Less: Concessions                   | (56,209)               | (124,000)        | 45%   |
|                                     | 21,340,587             | 42,483,000       | 50%   |
| Fees and Charges                    | 1,309,579              | 3,303,000        | 40%   |
| Contract Works                      | 2,355,099              | 6,500,000        | 36%   |
| Interest                            | 476,033                | 1,310,000        | 36%   |
| Grants and Subsides                 | 1,930,572              | 6,748,000        | 29%   |
| Other                               | 1,802,040              | 6,890,000        | 26%   |
| Total Operating Revenues            | 29,213,910             | 67,234,000       | 43%   |
| Operating Expenditure               |                        |                  |       |
| Corporate Governance                | 1,647,276              | 3,148,000        | 52%   |
| Administration Expenses             | 2,887,419              | 5,712,950        | 51%   |
| Community Services Costs            | 3,400,567              | 6,956,500        | 49%   |
| Technical Services/Roads            | 2,934,997              | 6,760,000        | 43%   |
| Water                               | 6,985,583              | 13,150,000       | 53%   |
| Sewerage                            | 836,739                | 1,513,000        | 55%   |
| Recoverable Works Costs             | 2,242,794              | 6,425,000        | 35%   |
| Environmental Costs                 | 4,034,823              | 8,833,250        | 46%   |
| Finance Costs                       | 642,236                | 1,256,000        | 51%   |
| Other Expenses                      | 908,920                | 2,013,041        | 45%   |
| Depreciation                        | 7,008,446              | 14,121,900       | 50%   |
|                                     | 33,529,800             | 69,889,641       | 48%   |
| OPERATING CAPABILITY BEFORE CAPITAL | (4,315,890)            | (2,655,641)      | 163%  |
| Capital Items                       |                        |                  |       |
| Capital Grants, and Subsidies       | 5,122,880              | 16,095,000       | 32%   |
| Developers Contributions            | 0                      | 5,000            |       |
| NET SURPLUS(DEFICIT)                | 806,991                | 13,444,359       |       |

#### **MOUNT ISA CITY COUNCIL**

#### **Balance Sheet**

#### For the year ended 30 June 2021

|  | Actuals<br>31 Dec 2020 | Full Year Budget |
|--|------------------------|------------------|
| Current Assets                                 |                        |                  |
| Cash and cash equivalents                      | 55,623,048             | 49,539,014       |
| Rates Receivable                               | 6,855,168              | 4,445,019        |
| Trade and other receivables                    | 3,662,970              | 2,067,710        |
| Inventories                                    | 151,656                | 3,070,209        |
|  | 66,292,842             | 59,121,952       |
| Non-current assets classified as held for sale | 1,973,434              | 0                |
| Total current assets                           | 68,266,277             | 59,121,952       |
| Non-Current Assets                             |                        |                  |
| Property, plant and equipment                  | 394,504,014            | 425,495,910      |
| Capital works in progress                      | 11,589,494             | 5,104,121        |
| Total Non-Current Assets                       | 406,093,509            | 430,600,031      |
| TOTAL ASSETS                                   | 474,359,785            | 489,721,983      |
| Current Liabilities                            |                        |                  |
| Trade and other payables                       | 5,886,063              | 4,432,426        |
| Annual Leave Payable                           | 1,728,445              | 1,090,266        |
| Interest bearing liabilities                   | 1,590,729              | 1,547,845        |
| Provisions - Long Service Leave                | 932,486                | 200,000          |
| Total Current Liabilities                      | 10,137,723             | 7,270,537        |
| Non-current Liabilities                        |                        |                  |
| Annual Leave Payable                           | 0                      | 470,055          |
| Interest bearing liabilities                   | 19,808,727             | 20,558,683       |
| Provisions - Long Service Leave                | 351,298                | 1,460,039        |
| Total non-current liabilities                  | 20,160,025             | 22,488,777       |
| TOTAL LIABILITIES                              | 30,297,748             | 29,759,314       |
| NET COMMUNITY ASSETS                           | 444,062,037            | 459,962,669      |
| Community Equity                               |                        |                  |
| City Capital                                   | 201,425,409            | 217,409,783      |
| Asset Revaluation Reserve                      | 219,461,687            | 220,086,624      |
| Accumulated Surplus/(Deficiency)               | 11,662,550             | 8,112,813        |
| Other Reserves                                 | 11,512,391             | 14,353,449       |
| TOTAL COMMUNITY EQUITY                         | 444,062,037            | 459,962,669      |

## MOUNT ISA CITY COUNCIL Cash Flows Statement

#### For the year ended 30 June 2021

|   | Actuals<br>31 Dec 2020 | Full Year Budget |
|---|------------------------|------------------|
| Cash flows from operating activities:               |                        |                  |
| Receipts from customers                             | 3,563,061              | 56,633,000       |
| Net Rates & Charges                                 | 21,401,630             | 0                |
| Contract Works - Receipts                           | 943,135                | 0                |
| Contract Works- Payments to suppliers & employees   | (963,872)              | 0                |
| Payments to suppliers and employees                 | (24,496,545)           | (52,521,741)     |
| <u>-</u>  | 447,409                | 4,111,259        |
| Dividends received                                  | 0                      | 0                |
| Interest received                                   | 476,033                | 1,310,000        |
| Non capital grants and contributions                | 2,111,418              | 6,748,000        |
| Flood Damage Recoveries                             | 2,316,201              | 0                |
| Flood Damage Expenditure                            | (2,156,486)            | 0                |
| Borrowing costs                                     | (642,236)              | (1,256,000)      |
| Net cash inflow (outflow) from operating activities | 2,552,339              | 10,913,259       |
| Cash flows from investing activities:               |                        |                  |
| Payments for property, plant and equipment          | (3,088,394)            | (23,526,400)     |
| Proceeds from sale of property, plant and equipment | 0                      | 600,000          |
| Movement in Investments                             | (720)                  | 0                |
| Grants, subsidies, contributions and donations      | 5,122,880              | 16,100,000       |
| Net cash inflow (outflow) from investing activities | 2,033,767              | (6,826,400)      |
| Cash flows from financing activities                |                        |                  |
| Repayment of borrowings                             | (759,671)              | (1,547,845)      |
| Net cash inflow (outflow) from financing activities | (759,671)              | (1,547,845)      |
| Net increase (decrease) in cash held                | 3,826,435              | 2,539,014        |
| Cash at beginning of reporting period               | 51,796,613             | 47,000,000       |
| Cash at end of reporting period                     | 55,623,048             | 49,539,014       |



## 2020-2021 MOUNT ISA CITY COUNCIL CAPITAL WORKS PROGRAM

| Capital Summary Report | Month | Dec-20 | Financial<br>Year | 2020-2021 |
|------------------------|-------|--------|-------------------|-----------|
|------------------------|-------|--------|-------------------|-----------|

#### 1.0 Capital Summary - Facilities & Land

| Asset Category   | Approved   |           | Original External<br>Funding Amount<br>(FY) |         | Expenditure<br>(YTD) | % Spent of<br>Original<br>Approved<br>Budget | Forecasted<br>Budget (FY) |
|--|------------|-----------|---|---------|----------------------|--|---------------------------|
| Cemeteries   | 170,796    | 100,000   | 70,796                                      | 27,638  | 164,522              | 96%  | 260,000                   |
| Commercial / Residential Facilities (Mount Isa)          | 9,174,702  | 3,964,580 | 5,230,662                                   | 203,008 | 690,922              | 8%   | 3,780,255                 |
| Parks and Open Spaces                                    | 4,866,250  | 1,407,500 | 3,458,750                                   | 46,698  | 99,380               | 2%   | 4,371,785                 |
| Commercial / Residential Facilities and Park (Camooweal) | -          | -         | -   | 4,023   | 23,322               | 0%   | 909,519                   |
| Sub Total  | 14,211,748 | 5,472,080 | 8,760,208                                   | 281,367 | 978,146              | 7%   | 9,321,560                 |

#### 2.0 Capital Summary - Road & Road Drainage

| 5 ,                   | Approved  | Contribution | Original External<br>Funding Amount<br>(FY) |         | Expenditure<br>(YTD) |     | Forecasted<br>Budget (FY) |
|-----------------------|-----------|--------------|---|---------|----------------------|-----|---------------------------|
| Mount Isa Urban Roads | 2,357,000 | 1,161,000    | 1,196,000                                   | 90,181  | 393,760              | 17% | 2,615,900                 |
| Rural Roads           | 2,051,950 | 799,000      | 1,252,950                                   | 158,249 | 566,514              | 28% | 2,404,724                 |
| Transport Structures  | 548,000   | 484,000      | 64,000                                      | 24,288  | 43,146               | 8%  | 1,630,727                 |
| Sub Total             | 4,956,950 | 2,444,000    | 2,512,950                                   | 272,718 | 1,003,420            | 20% | 6,651,351                 |

#### 3.0 Capital Summary - Water & Sewer

| Asset Category                                    | Original<br>Approved<br>Budget (FY) |           | Original External<br>Funding Amount<br>(FY) |         | Expenditure<br>(YTD) | % Spent of<br>Original<br>Approved<br>Budget | Forecasted<br>Budget (FY) |
|---|-------------------------------------|-----------|---|---------|----------------------|--|---------------------------|
| Mount Isa Sewer Pump Stations                     | 230,000                             | 230,000   | -   | 10,080  | 24,641               | 11%  | 230,000                   |
| Sewerage and Stormwater<br>Catchment Reticulation | 1,100,000                           | 370,000   | 730,000                                     | 8,337   | 11,043               | 1%   | 1,100,000                 |
| Standpipes  | 60,000                              | 60,000    | -   | -       | -                    | 0%   | 30,000                    |
| Supply Facilities                                 | 60,000                              | 60,000    | -   | -       | -                    | 0%   | 60,000                    |
| Treatment Plant                                   | 689,850                             | 200,000   | 489,850                                     | 2,668   | 7,270                | 1%   | 726,000                   |
| Water Reservoirs                                  | 900,000                             | 50,000    | 850,000                                     | 199,444 | 286,494              | 32%  | 1,100,000                 |
| Water Reticulation                                | 4,074,464                           | 1,457,814 | 2,616,650                                   | 103,572 | 572,046              | 14%  | 1,686,836                 |
| Water Tanks                                       | 125,000                             | 125,000   | -   | 7,198   | 84,151               | 67%  | 125,000                   |
| Sub Total   | 7,239,314                           | 2,552,814 | 4,686,500                                   | 331,299 | 985,645              | 14%  | 5,057,836                 |

#### 4.0 Capital Summary - Other Fixed Assets

**Grand Total** 

| Asset Category               | Original<br>Approved<br>Budget (FY) |           | Original External<br>Funding Amount<br>(FY) |        | Expenditure<br>(YTD) | % Spent of<br>Original<br>Approved<br>Budget | Forecasted<br>Budget (FY) |
|------------------------------|-------------------------------------|-----------|---|--------|----------------------|--|---------------------------|
| Disaster Management          | 50,000                              | 50,000    | -   | -      | ı                    | 0%   | -                         |
| Discretionary                | 550,000                             | 550,000   | -   | -      | ı                    | 0%   | 400,000                   |
| Events/Tourism               | 25,000                              | 25,000    | -   | -      | -                    | 0%   | 25,000                    |
| IT/ Communications/ Security | 330,000                             | 270,000   | 60,000                                      | 17,725 | 84,890               | 26%  | 447,625                   |
| Mobile Plant                 | 2,000,000                           | 2,000,000 | -   | -      | 19,000               | 1%   | 2,019,000                 |
| Tourism                      | 75,000                              | -         | 75,000                                      | -      | 15,447               | 21%  | 225,000                   |
| General                      | -                                   | -         | -   | -      | -                    | 0%   | -                         |
| Sub Total                    | 3,030,000                           | 2,895,000 | 135,000                                     | 17,725 | 119,336              | 4%   | 3,116,625                 |

24,147,372

10%



Financial **Capital Detailed Report** 2020-2021 Month Dec-20 Ref# Job Cost **Project Description Funding Type** Estimated Original Original Original Dec-20 Expenditure % Spent of Forecasted Original Month Completion Capex External (YTD) **Budget (FY)** Approved Contribution Date Budget (FY) Funding Actual Approved (FY) Amount (FY) **Budget** Facilities & Land 14,211,748 5,472,080 8,760,208 281,367 978,146 7% 9,321,560 Cemeteries 170,796 100.000 70,796 27.638 164,522 96% 260.000 36 1000-3711 Works for Queensland -Works for Queensland 1/12/2020 70,796 70,796 27,638 164,522 232% 160,000 (W4Q) 2019-21 Cemetery Upgrades Stage 2 C03 1000-3715 Cemetery Access Internal MICC Carry Over Jul-20 0% Rds MICC Carry Over 100,000 C28 1000-3730 Resurfacing Conventional 1/06/2021 100.000 100.000 0% Section with 20mm stone Commercial / Residential Facilities (Mount Isa) 3 964 580 690.922 9,174,702 5.230.662 203.008 3,780,255 1000-4730 Outback at Isa Masterplan North West Queensland Mar-21 75.000 75,000 15 548 29 345 39% 141,442 Economic Diversification Implementation Plan 1000-2018 Mount Isa City Council Regional Recycling 315.281 248.529 18 66.752 0% Transport Assistance Recycling Initiative -Transport Recycling Package (RRTAP) 34 Works for Queensland Jun-21 695,076 695,076 0% 950,000 1000-9261 Works for Queensland -(W4Q) 2019-21 Waste Management Facility Tip Shop Works for Queensland -42 1000-9272 Works for Queensland Jun-21 250.000 250.000 98.714 129.720 52% 250.000 Waste Management Facility (W4Q) 2019-21 Environmental Evaluation of Landfill site (data from ground water & Install test bores) 58 1000-2058 Library Master Plan MICC Operational 50,000 50,000 13.532 16,032 32% 100,000 Expenditure 59 1000-2059 Stormwater diversion as per MICC Capital Yet to be 275.000 275.000 1.256 1.256 0% 275.000 **Environmental Management** Expenditure scheduled Plan 60 1000-2060 Buchanan Park Infastructure MICC Operational 200.000 200.000 0% Assessments & Master Plan Expenditure 62 1000-2062 Civic Centre Urgent MICC Capital 700.000 700.000 0% remediation works Expenditure UNALLOCATED 63 Outback at Isa Urgent MICC Capital 1/12/2020 200,000 200,000 52 0% 200,000 1000-2063 remediation works Expenditure 64 1000-2064 Buchanan Park Urgent MICC Operational 300,000 300,000 0% 300,000 remediation works & Rodeo Expenditure Preparation 69 1000-9273 Feasibility Study & Business MICC Capital Jun-21 150,000 150,000 28,062 104,010 69% 209,286 Case for Recycling Expenditure Mount Isa City Council Building Better Regions 23/11/2022 5,754,345 3,962,057 349,500 1000-2077 1,792,288 0% Recycling Initiative (MRF) Fund (BBRF) Infrastructure Stream Round 4 62A 1000-3527 Civic Centre - Refurbish / MICC Operational Nov-20 66.200 0% 100.000 repair copper doors in Civic Expenditure front and back 62B 1000-3530 Civic Centre - Ceiling Repair MICC Operational Mar-21 0% 300,000 154.193 (Soffit) Expenditure C20 1000-922 Waste Transfer Station MICC Carry Over Dec-20 70,000 70,000 33,839 48% 77,421 Design & Engineering Works for Queensland C21 1000-2189 Animal Management Facility Dec-19 1.000 0% Administration Building (W4Q) 2017-19 C22 1000-4727 O@I - Purchase & Install MICC Operational 9,540 9,540 9.540 0% Temporary Toilet - \$17,000 Expenditure O@I - Refurbish Ablution Facility - \$10,000 O@I - Construct/Modify Entrance Pathway - \$7,200 1000-4720 Upgrade of Riversleigh 77,593 77.593 C23 Outback Tourism Infrast 0% Interpretive Centre Fund C24 1000-4729 Riversleigh-MICC Operational 0% Repair/Roof/Ceiling Expenditure C25 1000-8150 Security System - Animal MICC Capital 18,420 0% 18,420 Management Building Expenditure C26 1000-3532 Buchanan Park Shade MICC Carry Over 0% Cover Replacement



| Ref # | Job Cost   | Project Description   | Funding Type  | Estimated<br>Completion<br>Date | Original<br>Approved<br>Budget (FY) | Original<br>Capex<br>Contribution<br>(FY) | Original<br>External<br>Funding<br>Amount (FY) | Dec-20<br>Month<br>Actual | Expenditure<br>(YTD) | % Spent of<br>Original<br>Approved<br>Budget | Forecasted<br>Budget (FY) |
|-------|------------|---|---|---------------------------------|-------------------------------------|---|--|---------------------------|----------------------|--|---------------------------|
| C27   | 1000-3723  | Dust monitors and landfill gas units  | MICC Carry Over   | Jul-20                          | -                                   | -   | -  | -                         | 54                   | 0%   | 54                        |
| C01   | 1000-2226  | 35-37 Miles Street (Former<br>Harvey Normans building) -<br>Demolition  | MICC Operational<br>Expenditure                                 |                                 | -                                   | 11,000                                    | -  | 945                       | 6,145                | 0%   | 11,000                    |
| C02   | 1000-3610  | Upgrade Town Pool Facility Exterior Fencing   | MICC Carry Over   | Dec-20                          | 40,000                              | 40,000                                    | -  | -                         | -                    | 0%   | 40,000                    |
| C07   | 1000-4722  | O@I - Replace Café Ceiling<br>and install a/c and repair<br>sufeits   | MICC Carry Over   |                                 | 100,000                             | 100,000                                   | -  | -                         | -                    | 0%   |                           |
| 62C   | 1000-9274  | Civic Centre - Replace<br>Shade Sails   | MICC Operational<br>Expenditure                                 | Mar-21                          | -                                   | -   | -  | -                         | -                    | 0%   | 100,000                   |
| 62D   | 1000-9275  |   | MICC Operational Expenditure                                    | Nov-20                          | -                                   | -   | -  | 5,669                     | 5,669                | 0%   | 50,000                    |
| 62E   | 1000-9276  |   | MICC Capital<br>Expenditure                                     | Nov-20                          | -                                   | -   | -  | 38,783                    | 38,783               | 0%   | 100,000                   |
| 62F   | 1000-9277  | Civic Centre - Toilet<br>Refurbishment  | MICC Operational<br>Expenditure                                 | Mar-21                          | -                                   | -   | -  | -                         | -                    | 0%   | 50,000                    |
| N96   | TBD        | WMF Fencing to meet DES requirements  | MICC Capital Expenditure  |                                 | -                                   | -   | -  | -                         | -                    | 0%   | 40,000                    |
| N97   | TBD        | Erosion control at Landfill   | MICC Capital  |                                 | -                                   | -   | -  | -                         | -                    | 0%   | 20,000                    |
| N98   | TBD        | WMF facitlity signage   | Expenditure MICC Operational                                    |                                 | -                                   | -   | -  | -                         | -                    | 0%   | 10,000                    |
| N104  | TBD        | Mount Isa City Council  | Expenditure MICC Capital  | 23/11/2022                      | -                                   | -   | -  | -                         | -                    | 0%   |                           |
| Parks | and Open S | Recycling Initiative (MRF)  | Expenditure   |                                 | 4,866,250                           | 1,407,500                                 | 3,458,750                                      | 46,698                    | 99,380               | 2%   | 4,371,785                 |
| 1     |            | Gallipoli Park Pump Track   | Active Community  | Dec-21                          | 895,000                             | -   | 895,000  | 144                       | 2,313                | 0%   | 895,000                   |
| 5     | 1000-3738  | and Multiuse Court Family Fun Precinct Upgrade– Stage 2 2019- 2020  | Infrastructure (ACI) Building our Regions (BOR) Round 5         | Dec-22                          | 2,555,750                           | 677,500                                   | 1,878,250                                      | -                         | 6,328                | 0%   | 2,100,000                 |
| 12    | 1000-2012  |   | Community<br>Sustainability Action<br>Grant Program (CSAG)      |                                 | 500,000                             | 400,000                                   | 100,000  | 27,935                    | 28,639               | 6%   | 600,000                   |
| 35    | 1000-3732  | Works for Queensland -<br>Medians, Parks & Open<br>Spaces Upgrades<br>Markham Valley Rd Nature<br>strip upgrade including<br>footpath         | Works for Queensland<br>(W4Q) 2019-21                           | Jun-21                          | 235,424                             | -   | 235,424  | 3,336                     | 43,303               | 18%  | 270,143                   |
| 37    | 1000-2037  | Works for Queensland -<br>Medians, Parks & Open<br>Spaces Upgrades<br>Mount Isa Welcome Signs<br>Refurbishment & Town Entry<br>Beautification | Works for Queensland<br>(W4Q) 2019-21                           |                                 | 135,000                             | -   | 135,000  | -                         | -                    | 0%   |                           |
| 38    | 1000-3736  | Works for Queensland -<br>Medians, Parks & Open<br>Spaces Upgrades  | Works for Queensland<br>(W4Q) 2019-21                           | Jun-21                          | 145,076                             | -   | 145,076  | 570                       | 1,801                | 1%   | 145,076                   |
| 39    | 1000-2039  | City Lookout Upgrade Works for Queensland - Medians, Parks & Open Spaces Upgrades Tharrapatha Way Signs                                       | Works for Queensland<br>(W4Q) 2019-21                           |                                 | 20,000                              | -   | 20,000   | -                         | -                    | 0%   |                           |
| 40    | 1000-2040  | Works for Queensland -<br>Medians, Parks & Open<br>Spaces Upgrades<br>Mood Lighting CBD Trees<br>(2019/20)                                    | Works for Queensland<br>(W4Q) 2019-21                           | Mar-21                          | 50,000                              | -   | 50,000   | -                         | -                    | 0%   | 50,000                    |
| 43    | 1000-3756  | Refurbish Irrigation & Plant<br>Beds - CBD Area Annual<br>Renewal   | MICC Annual Program   | Jun-21                          | 90,000                              | 90,000                                    | -  | -                         | -                    | 0%   | 90,000                    |
| 61    | 1000-2061  | Camooweal Horse Paddocks<br>(Lot 13 & 14 RP713679, Lot<br>1 RP711483  |   |                                 | 150,000                             | 150,000                                   | -  | -                         | 715                  | 0%   | 150,000                   |
| 68    | 1000-2068  | Mount Isa Council Horse<br>Paddock Laneways Signage   | MICC Capital<br>Expenditure                                     |                                 | 20,000                              | 20,000                                    | -  | -                         | -                    | 0%   |                           |
| 75    | 1000-4206  | Develop the Patch at Horse<br>Paddocks  | MICC Operational Expenditure                                    | Apr-21                          | 70,000                              | 70,000                                    | -  | 14,714                    | 14,714               | 21%  | 70,000                    |
| C04   | 1000-3737  | Captain James Cook Oval &<br>Sunset Oval Sports Lighting  | Building Better Regions<br>Fund (BBRF)<br>Infrastructure Stream | Jul-20                          | -                                   | -   | -  | -                         | 367                  | 0%   | 367                       |
| C05   | 1000-3748  | 4 Shade Structures (2<br>Sunset Oval, 2 Captain<br>Cook)  | Round 3 Bridgestone Mining Solutions.                           | Jul-20                          | -                                   | -   | -  | -                         | 1,199                | 0%   | 1,199                     |



| Ref#   | Job Cost   | Project Description  | Funding Type  | Estimated<br>Completion<br>Date | Original<br>Approved<br>Budget (FY) | Original<br>Capex<br>Contribution<br>(FY) | Original<br>External<br>Funding<br>Amount (FY) | Dec-20<br>Month<br>Actual | Expenditure<br>(YTD) | % Spent of<br>Original<br>Approved<br>Budget | Forecasted<br>Budget (FY) |
|--------|------------|--|---|---------------------------------|-------------------------------------|---|--|---------------------------|----------------------|--|---------------------------|
| N87    | 1000-2245  | Camooweal Hall Floor<br>Refurbishment  | Local Roads &<br>Community<br>Infrastructure Program<br>(LRCI)              | 1/03/2021                       | -                                   | -   | -  | 4,023                     | 23,322               | 0%   | 400,000                   |
| N89    | 1000-2247  | Camooweal Facilities<br>Refurbishment/Upgrades   | Local Roads &<br>Community<br>Infrastructure Program<br>(LRCI)              |                                 | -                                   | -   | -  | -                         | -                    | 0%   | 509,519                   |
| Gener  | al         |  |   |                                 | 125,000                             | 50,000                                    | 75,000   | -                         | 15,447               | 12%  | 225,000                   |
| Disast | er Managei | ment   |   |                                 | 50,000                              | 50,000                                    | -  | -                         | -                    | 0%   | -                         |
| 85     | 1000-2085  | Disaster Preparedness and DR/BCP   | Resilience Funding 2019-20  |                                 | 50,000                              | 50,000                                    | -  |                           | -                    | 0%   | -                         |
| Touris | m          | 210/201  | 2010 20   | Į                               | 75,000                              | -   | 75,000   | -                         | 15,447               | 21%  | 225,000                   |
| 16     | 1000-4731  | Outback Self-guided itinerary<br>walking trails for bird<br>watchers and hikers  | North West Queensland<br>Economic<br>Diversification<br>Implementation Plan | Nov-20                          | 75,000                              | -   | 75,000   | -                         | 15,447               | 21%  | 75,000                    |
| N93    | TBD        | Road & Interpretive Signage  | Queensland  |                                 | -                                   | -   | -  | -                         | -                    | 0%   | 150,000                   |
| Gener  | al         |  | Government - TBC  |                                 | -                                   | _   | -  |                           | _                    | 0%   |                           |
| N99    |            | Unallocated LRCI funding   | Local Roads &<br>Community<br>Infrastructure Program<br>(LRCI)              |                                 | -                                   | -   | -  | -                         | -                    | 0%   | -                         |
|        | & Road Dr  |  |   |                                 | 4,956,950                           | , ,                                       | 2,512,950                                      | 272,718                   |                      | 20%  | 6,651,351                 |
|        | Isa Urban  |  |   | l. aa                           | 2,357,000                           |   | 1,196,000                                      | 90,181                    | 393,760              | 17%  | 2,615,900                 |
| 3      | 1000-5308  | Pamela/Deighton/Isa Street<br>Intersection Redevelopment   | Black Spot 2020-21  | Jun-20                          | 400,000                             | 150,000                                   | 250,000  | 1,256                     | 1,913                | 0%   | 675,000                   |
| 4      | 1000-2004  | Pamela/Trainor Street<br>Intersection Redevelopment  | Black Spot 2020-21  | Jun-20                          | 100,000                             | -   | 100,000  | 1,256                     | 1,913                | 2%   | 200,000                   |
| 23     | 1000-5251  | R2R 2019-2024<br>Joan St Pave Rehab (East<br>St – Spence St)   | Roads to Recovery<br>(R2R) 2020-21  | Nov-20                          | 94,000                              | -   | 94,000   |                           | 15,535               | 17%  | 94,000                    |
| 24     | 1000-5252  |  | Roads to Recovery<br>(R2R) 2020-21  | Nov-20                          | 120,000                             | -   | 120,000  | -                         | 17,663               | 15%  | 120,000                   |
| 25     | 1000-5011  |  | Roads to Recovery<br>(R2R) 2020-21  | Nov-20                          | 200,000                             | -   | 200,000  | -                         | 26,561               | 13%  | 200,000                   |
| 26     | 1000-5076  | -  | Roads to Recovery<br>(R2R) 2020-21  | No20                            | 90,000                              | -   | 90,000   | -                         | 16,187               | 18%  | 90,000                    |
| 27     | 1000-2027  | R2R 2019-2024<br>Tarakan St & Salamaua St<br>(Markham Valley Rd to<br>Markham Valley Rd)   | Roads to Recovery<br>(R2R) 2020-21  |                                 | 188,000                             | -   | 188,000  | -                         | -                    | 0%   | 188,000                   |
| 28     | 1000-2028  | R2R 2019-2024 Dalton Cres F(Noakes Ave to Cul- de- sac)  | Roads to Recovery<br>(R2R) 2020-21  | Nov-20                          | 69,000                              | -   | 69,000   | -                         | 14,269               | 21%  | 69,000                    |
| 32     | 1000-2032  | TIDS 2019-2024<br>Moondarra Dr - Shoulder<br>Clearing and Reinstatement<br>(11.2Km) plus reseal of 3km<br>section of existing seal | Transport Infrastructure<br>Development Scheme<br>(TIDS) 2020-21            | 1/11/2020                       | 170,000                             | 85,000                                    | 85,000   | -                         | 25,093               | 15%  | 170,000                   |
| 49     | 1000-5260  | Ancillary Pavement Repairs   | MICC Operational  | Jun-21                          | 80,000                              | 80,000                                    | -  | -                         | 2,250                | 3%   | 80,000                    |
| 50     | 1000-5301  | City Street Reseal Program   | Expenditure MICC Annual Program   | Nov-20                          | 346,000                             | 346,000                                   | -  | 86,412                    | 162,372              | 47%  | 346,000                   |
| 52     | 1000-5005  | Ancillary Drainage Works<br>(Undetermined Kerb Inlet<br>Extensions, M/H and Pipe<br>Repairs etc)                                   | MICC Operational<br>Expenditure   | Jun-21                          | 80,000                              | 80,000                                    | -  | -                         | 6,887                | 9%   | 80,000                    |
| 67     | 1000-5309  | Traders Way/ Sunset Drive  | MICC Capital  | TBD                             | 400,000                             | 400,000                                   | -  | 1,256                     | 1,256                | 0%   | -                         |
| C13    | 1000-5505  |  | Roads to Recovery   |                                 | -                                   | -   | -  | -                         | 1,939                | 0%   | -                         |
|        |            | Moondarra Drive (LHS & RHS) Shoulders between Chainages 3.3km & 5.07km.  | (R2R) 2020-21   |                                 |                                     |   |  |                           |                      |  |                           |
| C14    | 1000-5587  | Camooweal/ Mary Street<br>Intersection (Roundabout)  | Black Spot 2018-19  | Sep-20                          | 20,000                              | 20,000                                    | -  | -                         | -                    | 0%   | 20,000                    |



| Ref # | Job Cost     | Project Description  | Funding Type   | Estimated<br>Completion<br>Date | Original<br>Approved<br>Budget (FY) | Original<br>Capex<br>Contribution<br>(FY) | Original<br>External<br>Funding<br>Amount (FY) | Dec-20<br>Month<br>Actual | Expenditure<br>(YTD) | % Spent of<br>Original<br>Approved<br>Budget | Forecasted<br>Budget (FY) |
|-------|--------------|--|--|---------------------------------|-------------------------------------|---|--|---------------------------|----------------------|--|---------------------------|
| C09   | 1000-5096    | Isa St Rebuild (Including<br>Approaches & Services<br>Upgrade)   | MICC Carry Over  |                                 | -                                   |   | -  |                           | 71,818               | 0%   | 143,900                   |
| N91   | 1000-2091    | R2R 2019-2024<br>Isa Street - Asphalt Overlay  | Roads to Recovery<br>(R2R) 2020-21                               |                                 | -                                   | -   | -  | -                         | 14,053               | 0%   | 20,000                    |
| N92   | 1000-2092    | R2R 2019-2024<br>Sunset Drive - Asphalt<br>Overlay   | Roads to Recovery<br>(R2R) 2020-21                               |                                 | -                                   | -   | -  | -                         | 14,053               | 0%   | 20,000                    |
| N     |              | Healy Heights to Duchess<br>Rd Connector Road -<br>DESIGN  | MICC Capital<br>Expenditure                                      |                                 | -                                   | -   | -  | -                         | -                    | 0%   | 100,000                   |
| Rural | Roads        | DEGIGIT  |  |                                 | 2,051,950                           | 799,000                                   | 1,252,950                                      | 158,249                   | 566,514              | 28%  | 2,404,724                 |
| 2     |              | Lake Julius Road   | Betterment Program<br>2019                                       |                                 | 540,159                             | 24,000                                    | 516,159  | 36,397                    | 81,689               | 15%  | 740,159                   |
| 19    | 1000-5581    | R2R 2019-2024<br>Camooweal Streets Pav.<br>Rehab and Widening -<br>Francis St (Austral -<br>Morrison) (400m x 15 wide)         | Roads to Recovery<br>(R2R) 2020-21                               | Mar-21                          | 191,791                             | -   | 191,791  | -                         | -                    | 0%   | 191,791                   |
| 20    |              | R2R 2019-2024<br>Kajabbi Road -<br>Formation/Drainage/Floodwa<br>ys & Signage (75Km)   | Roads to Recovery<br>(R2R) 2020-21                               | Mar-21                          | 110,000                             | -   | 110,000  | -                         | -                    | 0%   | 110,000                   |
| 21    | 1000-5576    | R2R 2019-2024 Mount Oxide - Formation/Drainage /floodways full length of 47Km  | Roads to Recovery<br>(R2R) 2020-21                               | Mar-21                          | 70,000                              | -   | 70,000   | 968                       | 1,981                | 3%   | 70,000                    |
| 22    | 1000-2022    | R2R 2019-2024<br>Gunpowder Road - Road<br>User Agreement Works -<br>Road   | Roads to Recovery<br>(R2R) 2020-21                               | Dec-20                          | 90,000                              | -   | 90,000   | -                         | -                    | 0%   | 90,000                    |
| 29    | 1000-5528    | TIDS 2019-2024<br>Gunpowder Rd - Formation,<br>drainage, resheet   | Transport Infrastructure<br>Development Scheme<br>(TIDS) 2020-21 |                                 | 120,000                             | 60,000                                    | 60,000   | 42,816                    | 69,845               | 58%  | 120,000                   |
| 30    | 1000-5532    | TIDS 2019-2024<br>Riversleigh Rd - Formation<br>Work (30km of 59.7Km)  | Transport Infrastructure<br>Development Scheme<br>(TIDS) 2020-21 |                                 | 150,000                             | 75,000                                    | 75,000   | -                         | -                    | 0%   | 150,000                   |
| 31    |              | TIDS 2019-2024<br>Julius Rd -<br>Formation/Drainage/Causew<br>ay for 37km of total 59.7Km                                      | Transport Infrastructure<br>Development Scheme<br>(TIDS) 2020-21 |                                 | 100,000                             | 50,000                                    | 50,000   | - 1,864                   | 122,185              | 122%   | 100,000                   |
| 33    | 1000-5506    | TIDS 2019-2024<br>Old Maydowns Rd<br>(Formation/ Drainage for full<br>length of 86Km)  | Transport Infrastructure<br>Development Scheme<br>(TIDS) 2020-21 | Nov-20                          | 180,000                             | 90,000                                    | 90,000   | 77,622                    | 130,983              | 73%  | 180,000                   |
| 45    |              | Program  | MICC Annual Program  | May-21                          | 500,000                             | 500,000                                   | -  | -                         | -                    | 0%   | 500,000                   |
| C15   |              | Duchess Rd – Formation &<br>Realignments of sharp<br>curves of 9.5Km.  | Transport Infrastructure<br>Development Scheme<br>(TIDS) 2020-21 |                                 | -                                   | -   | -  | -                         | -                    | 0%   | -                         |
|       |              | Rocklands Road – Formation<br>Grade/ Drainage clearing for<br>full length of 115Km   |  |                                 | -                                   | -   | -  | 2,309                     | 7,055                | 0%   | -                         |
| C08   | 1000-5036    | R2R 2019-2024<br>Thorntonia Yelvertoft Road<br>(rural road) - 5km length from<br>ch17 to ch22 km heading<br>north from the Bar | Roads to Recovery<br>(R2R) 2019-20                               |                                 | -                                   | -   | -  | -                         | 152,774              | 0%   | 152,774                   |
| Trans | port Structu | ıres   |  |                                 | 548,000                             | 484,000                                   | 64,000   | 24,288                    | 43,146               | 8%   | 1,630,727                 |
| 17    | 1000-4285    | Principal Cycle Network<br>Program<br>Transfield Ave Cycle Path<br>(Design & Construct)  | Principal Cycle Network<br>Program (PCNP) 2019-<br>20            | Mar-21                          | 128,000                             | 64,000                                    | 64,000   | 1,256                     | 9,945                | 8%   | 128,000                   |
| 46    |              | Water Blast/Vac CBD footpaths and reseal   | MICC Operational Expenditure                                     | Jun-21                          | 80,000                              | 80,000                                    | -  | 17,700                    | 17,853               | 22%  | 80,000                    |
| 47    |              | Footpath replacement<br>Program - Camooweal Street   | MICC Annual Program  |                                 | 100,000                             | 100,000                                   |  |                           | 246                  | 0%   | 100,000                   |



| Ref #          | Job Cost     | Project Description  | Funding Type   | Estimated<br>Completion<br>Date | Original<br>Approved<br>Budget (FY) | Original<br>Capex<br>Contribution<br>(FY) | Original<br>External<br>Funding<br>Amount (FY) | Dec-20<br>Month<br>Actual | Expenditure<br>(YTD) | % Spent of<br>Original<br>Approved<br>Budget | Forecasted<br>Budget (FY) |
|----------------|--------------|--|--|---------------------------------|-------------------------------------|---|--|---------------------------|----------------------|--|---------------------------|
| 48             | 1000-2048    | Footpath replacement   | MICC Annual Program                                      |                                 | 25,000                              | 25,000                                    | -  | -                         | -                    | 0%   | 50,000                    |
|                |              | Program<br>Tactile Replacement<br>Through CBD Area                               |  |                                 |                                     |   |  |                           |                      |  |                           |
| 51             | 1000-5048    | Street Sign Replacement  | MICC Operational   | Jun-21                          | 10,000                              | 10,000                                    | -  | -                         | -                    | 0%   | 10,000                    |
| 83             | 1000-2083    | Program Principal Cycle Network Program  | Expenditure Principal Cycle Network Program (PCNP) 2020- | Jun-21                          | 105,000                             | 105,000                                   | -  | 1,256                     | 1,256                | 1%   | 210,000                   |
| 84             | 1000-2084    | Thomson Road PCNP Construction Stage 2 Principal Cycle Network                   | 21 Principal Cycle Network                               | Jun-21                          | 100.000                             | 100,000                                   |  | 1,256                     | 1,256                | 1%   | 272,727                   |
| 04             | 1000-2084    | Principal Cycle Network Program Twenty Third Avenue PCNP Construction            | Program (PCNP) 2020-<br>21                               | Jun-21                          | 100,000                             | 100,000                                   | -  | 1,230                     | 1,250                | 1 70   | 212,121                   |
| C12            | 1000-5256    | PCNP (Barkly Highway - Isa<br>St to Milne Bay)DESIGN<br>ONLY                     | Principal Cycle Network<br>Program (PCNP) 2019-<br>20    | Oct-20                          | -                                   | -   | -  | 2,819                     | 12,589               | 0%   | 30,000                    |
| N100           | TBD          | Walking Network Pilot<br>Program - Way Finding<br>Signage                        | Walking Network Pilot<br>Program                         | 1/06/2021                       | -                                   | -   | -  | -                         | -                    | 0%   | 20,000                    |
| N101           | TBD          | Walking Network Pilot<br>Program - Shade Trees                                   | Walking Network Pilot<br>Program                         | 1/06/2021                       | -                                   | -   | -  | -                         | -                    | 0%   | 30,000                    |
| N102           | TBD          | Walking Network Pilot<br>Program - Isa Street<br>Footpath & Crossing<br>Upgrades | Walking Network Pilot<br>Program                         | 1/06/2021                       | -                                   | -   | -  | -                         | -                    | 0%   | 100,000                   |
| N103           | TBD          | Shared Path - Wright Road  | MICC Capital   | 1/06/2021                       | -                                   | -   | -  | -                         | -                    | 0%   | 600,000                   |
| Sewer          | age          |  | Expenditure  |                                 | 2,019,850                           | 800,000                                   | 1,219,850                                      | 21,085                    | 42,955               | 2%   | 2,056,000                 |
|                |              | Pump Stations  |  |                                 | 230,000                             | 230,000                                   | -  | 10,080                    | 24,641               | 11%  | 230,000                   |
| 53             | 1000-7515    | Pump Station Electrical Main<br>Circuit Boards Replacement<br>Program            | MICC Annual Program                                      |                                 | 140,000                             | 140,000                                   | -  | -                         | -                    | 0%   | 140,000                   |
|                |              | Sewerage Pump Stations<br>Backup and alerts                                      | MICC Carry Over  | Apr-20                          | 90,000                              | 90,000                                    |  | 10,080                    | 24,641               | 27%  | 90,000                    |
|                |              | ormwater Catchment Reticul<br>Sewer main replacement                             | COVID Works for  |                                 | 1,100,000<br>850,000                | <b>370,000</b><br>120,000                 | ·  | 8,337<br>1,301            | 11,043<br>3,108      | 1%<br>0%                                     | 1,100,000<br>850,000      |
|                |              | program  | Queensland (COVID<br>W4Q) 2020-21                        |                                 | ŕ                                   | ŕ   | ·  |                           | ŕ                    |  | ·                         |
| 54             | 1000-2054    | Sewer Main Inspection<br>Program   | MICC Operational<br>Expenditure                          |                                 | 100,000                             | 100,000                                   | -  | 7,037                     | 7,074                | 7%   | 100,000                   |
| 55             | 1000-7351    | Sewer Manhole<br>Refurbishment Replacement<br>Program                            | MICC Annual Program                                      |                                 | 150,000                             | 150,000                                   | -  | -                         | 861                  | 1%   | 150,000                   |
|                | nent Plant   | ŭ  |  |                                 | 689,850                             |   | /  | 2,668                     | 7,270                | 1%   | 726,000                   |
| 9              | 1000-7211    | Refurbish primary clarifiers   | COVID Works for<br>Queensland (COVID<br>W4Q) 2020-21     |                                 | 140,000                             | -   | 140,000  | 2,668                     | 7,270                | 5%   | 376,000                   |
| 41             | 1000-7210    | Works for Queensland -<br>Tanker Waste Receiving<br>Facility                     | Works for Queensland<br>(W4Q) 2019-21                    | Jun-21                          | 349,850                             | -   | 349,850  | -                         | -                    | 0%   | -                         |
| 70<br>N00      |              | Waste Water Diversion Main STP Extended UV treatment to                          | Expenditure  |                                 | 200,000                             | 200,000                                   | -  | -                         | -                    | 0%   | -                         |
| N90            | IBD          | recycled water   | Works for Queensland<br>(W4Q) 2019-21                    |                                 | -                                   | -   | -  | -                         | -                    | 0%   | 350,000                   |
| Water<br>Stand | nings        |  |  |                                 | 5,219,464<br>60,000                 | , ,                                       |  | 310,214                   | 942,691              | 18%<br>0%                                    | 3,001,836<br>30,000       |
|                |              | Upgrade Potable Water<br>Standpipe - 23rd Ave                                    | MICC Capital<br>Expenditure                              |                                 | 30,000                              |   |  | -                         | -                    | 0%   | -                         |
| N95            | TBD          | (emergency fire fighting) Install card readers at standpipes                     | MICC Capital<br>Expenditure                              |                                 | 30,000                              | 30,000                                    | -  | -                         | -                    | 0%   | 30,000                    |
|                | y Facilities |  |  |                                 | 60,000                              |   |  | -                         | -                    | 0%   | 60,000                    |
| 71             | 1000-6347    | Camooweal - Installation of<br>Camooweal's 3rd Town<br>Water Supply Bore (Backup | MICC Capital<br>Expenditure                              |                                 | 60,000                              | 60,000                                    | -  | -                         | -                    | 0%   | 60,000                    |
| Water          | Reservoirs   | System)  |  |                                 | 900,000                             | 50,000                                    | 850,000  | 199,444                   | 286,494              | 32%  | 1,100,000                 |
|                |              | Install Pax Mixers and<br>Chlorination Units to                                  | COVID Works for<br>Queensland (COVID                     |                                 | 500,000                             | -   | 500,000  | 172,114                   | 211,045              | 42%  | 500,000                   |
| 11             |              | reservoirs 1, 3A, 5 & 6 Refurbishment of Reservoir No. 4                         | W4Q) 2020-21  COVID Works for  Queensland (COVID         |                                 | 350,000                             | -   | 350,000  | 16,752                    | 36,794               | 11%  | 350,000                   |
| C16            | 1000-6218    | No. 3a Reservoir   | W4Q) 2020-21<br>Building our Regions                     |                                 | -                                   | -   | -  | -                         | 96                   | 0%   | 25,000                    |
|                |              | construction (carry Over) Reservoir 1 Lining                                     | (BOR) Round 3<br>MICC Carry Over                         |                                 | 50,000                              | 50,000                                    |  | 10,578                    | 10,898               | 22%  |                           |



| Ref #        | Job Cost      | Project Description  | Funding Type  | Estimated<br>Completion<br>Date | Original<br>Approved<br>Budget (FY) | Original<br>Capex<br>Contribution<br>(FY) | Original<br>External<br>Funding<br>Amount (FY) | Dec-20<br>Month<br>Actual | Expenditure<br>(YTD) | % Spent of<br>Original<br>Approved<br>Budget | Forecasted<br>Budget (FY)     |
|--------------|---------------|--|---|---------------------------------|-------------------------------------|---|--|---------------------------|----------------------|--|-------------------------------|
| C18          | 1000-6348     | Water Connection to<br>Reservoir 3A  | Works for Queensland<br>(W4Q) 2019-21                                     | Apr-20                          | -                                   | -   | -  | -                         | 27,662               | 0%   | 25,000                        |
| N94          | TBD           | Reservoir 1 Lining<br>Remediation  | MICC Capital<br>Expenditure   |                                 | -                                   | -   | -  | -                         | -                    | 0%   | 200,000                       |
| Water        | Reticulatio   |  | Experialitate   |                                 | 4,074,464                           | 1,457,814                                 | 2,616,650                                      | 103,572                   | 572,046              | 14%  | 1,686,836                     |
| 7            | 1000-6241     | Valve Replacement Program  | COVID Works for<br>Queensland (COVID<br>W4Q) 2020-21                      | Jun-20                          | 350,000                             | -   | 350,000  | 48,853                    | 94,128               | 27%  | 350,000                       |
| 8            | 1000-2008     | Water main replacement program   | COVID Works for<br>Queensland (COVID<br>W4Q) 2020-21                      | Apr-20                          | 500,000                             | -   | 500,000  | 13,590                    | 39,581               | 8%   | 500,000                       |
| 14           | 1000-6242     | Smart Meter Installation   | Local Government<br>Grants & Subsidies<br>Program (LGGSP) 2019-<br>21     | Dec-21                          | 2,944,464                           | 1,177,814                                 | 1,766,650                                      | 27,646                    | 40,025               | 1%   | 236,836                       |
| 56           | 1000-2056     | Household water connection replacement program   | MICC Annual Program   |                                 | 185,000                             | 185,000                                   | -  | 4,916                     | 10,342               | 6%   | 185,000                       |
| 74           | 1000-5551     | Firefighting Pump - Works<br>Depot   | MICC Operational<br>Expenditure   |                                 | 30,000                              | 30,000                                    | -  | -                         | -                    | 0%   | -                             |
| 76           | 1000-2076     | <u>'</u>   | MICC Operational<br>Expenditure   |                                 | 65,000                              | 65,000                                    | -  | -                         | -                    | 0%   | 65,000                        |
| N86          | 1000-6401     | Stage 1 - Mica Creek Road<br>Household Water Services  | MICC Capital<br>Expenditure   | 1/11/2020                       | -                                   | -   | -  | 8,567                     | 387,970              | 0%   | 350,000                       |
| Water        | Tanks         |  |   |                                 | 125,000                             | 125,000                                   | -  | 7,198                     | 84,151               | 67%  | 125,000                       |
| 72           | 1000-6314     | Camooweal - Installation of<br>Ground Based Storage and<br>Pumping System and<br>Telemetry System to<br>Camooweal distribution<br>system (including Auto<br>Chlorinator) | MICC Capital<br>Expenditure   | Apr-20                          | 125,000                             | 125,000                                   | -  | 7,198                     | 84,151               | 67%  | 125,000                       |
|              | & Equipmer    | nt   |   |                                 | 2,355,000                           | 2,295,000                                 |  | 17,725                    | 103,890              | 4%   |                               |
|              | s/Tourism     |  | I   | T                               | 25,000                              | ,   |  | -                         | -                    | 0%   | 25,000                        |
| 44           | 1000-3758     | Replace Street Banners   | MICC Operational<br>Expenditure   | Jun-21                          | 25,000                              | 25,000                                    | -  | -                         | -                    | 0%   | 25,000                        |
|              |               | ons/ Security  |   | ı                               | 330,000                             | 270,000                                   | ·  | 17,725                    | 84,890               | 26%  | 447,625                       |
| 13           | 1000-2013     | Illegal dumping surveillance   | Local Government<br>Illegal Dumping Hotspot<br>Program (LGIDH)<br>Round 1 |                                 | 60,000                              | -   | 60,000   | 17,725                    | 43,409               | 72%  | 60,000                        |
| 65           |               | Financials and Supporting modules  | MICC Capital<br>Expenditure   |                                 | 100,000                             | 100,000                                   | -  | -                         | -                    | 0%   | 100,000                       |
| 66           | 1000-2066     | Asset and Works<br>Management  | MICC Capital<br>Expenditure   |                                 | 120,000                             | 120,000                                   | -  | -                         | -                    | 0%   | 120,000                       |
| C10          | 1000-5200     | ARC GIS Implementation   | MICC Operational Expenditure  | Jun-21                          | 50,000                              | 50,000                                    | -  | -                         | 28,496               | 57%  | 50,000                        |
| C11          | 1000-5210     | GIS Datasets (MIPP2)   | MIPP2   | Jul-20                          | -                                   | -   | -  | -                         | 17,625               | 0%   | 17,625                        |
| C29          | 1000-5115     | CCTV Street Safe Project   | Safer Communities   |                                 | -                                   | -   | -  | -                         | - 4,640              | 0%   | -                             |
| N88          | 1000-2246     | CCTV Implementation<br>Program   | Local Roads &<br>Community<br>Infrastructure Program<br>(LRCI)            |                                 | -                                   | -   | -  | _                         | -                    | 0%   | 100,000                       |
|              | Plant         |  |   |                                 | 2,000,000                           |   |  | -                         | 19,000               | 1%   | 2,019,000                     |
| 57           | 1000-4306     | Plant Replacement Program  | MICC Annual Program   |                                 | 2,000,000                           | 2,000,000                                 | -  | -                         | -                    | 0%   | 2,000,000                     |
| C06          | 1000-4305     | New Plant Procurement -<br>Waste Levy Compliance<br>(2019/20 Program) -\$1,380M  | MICC Carry Over   | Jun-20                          | -                                   | -   | -  | -                         | 19,000               | 0%   | 19,000                        |
|              | etionary - Ca | arry Over  |   |                                 | 150,000                             |   |  |                           | -                    | 0%   | -                             |
|              | tionary       | 2019/2020 Carry Over   | MICC Discretionary  | l                               | 150,000<br>150,000                  | ·   |  | -                         | -                    | <b>0</b> %                                   | -                             |
| 10           | 1000-2078     | Bucket   | INITED DISCIPLIONARY  |                                 | 150,000                             | 150,000                                   |  |                           | -                    | υ%   | -                             |
|              |               |  |   |                                 |                                     |   |  |                           |                      |  |                               |
|              |               | mergent Works  |   |                                 | 400,000                             |   |  |                           | -                    | 0%   | 400,000                       |
| Discre       | etionary      | mergent Works Emergent Works Budget  | MICC Discretionary  |                                 | 400,000<br>400,000<br>400,000       | 400,000                                   | -  |                           | -                    | 0%<br>0%<br>0%                               | 400,000<br>400,000<br>400,000 |
| Discre<br>79 | etionary      |  | MICC Discretionary  |                                 | 400,000                             | 400,000                                   | -  | 903,109                   | 3,086,548            | 0%   | 400,000                       |

**Submitted by Promotions & Development Team** 



## Promotion & Development Report – November and December 2020

**Promotion & Community Development Portfolio** 

#### **Communications:**

**ITEM 12.3** 

#### Media Releases:

| Date       | Topic   | Quoted               |
|------------|---|----------------------|
| 05.11.2020 | Governor-General's Visit                          | Mayor Danielle Slade |
| 12.11.2020 | Christmas Carols                                  |                      |
| 20.11.2020 | Outback at Isa Master Plan Community Consultation |                      |
| 24.11.2020 | Major Upgrade for Camooweal Facilities            | Cr Paul Stretton and |
|            |   | Mayor Danielle Slade |
| 25.11.2020 | Nominations Open for 2020 Australia Day Awards    | Mayor Danielle Slade |
| 30.11.2020 | New Tourism Signage Project                       | Cr Peta MacRae       |
| 02.12.2020 | Smart Water Meters Project                        | Mayor Danielle Slade |
| 10.12.2020 | Seniors Christmas                                 | Mayor Danielle Slade |
| 14.12.2020 | Library Master Plan                               | Mayor Danielle Slade |
| 18.12.2020 | New CEO Announced for Council                     | Mayor Danielle Slade |







#### **Radio Interviews:**

| Date       | Station   | Topic                     | Interviewee              |
|------------|-----------|---------------------------|--------------------------|
| 05.11.2020 | 4LM/MOBFM | Various                   | Mayor Danielle Slade     |
| 10.11.2020 | ABC       | FIFO Council Executives   | Mayor Danielle Slade     |
| 12.11.2020 | ABC       | Flying Fox Forum          | Mayor Danielle Slade and |
|            |           |                           | Priviledge Mapiye        |
| 12.11.2020 | 4LM/MOBFM | Various                   | Mayor Danielle Slade     |
| 19.11.2020 | 4LM/MOBFM | Various                   | Mayor Danielle Slade     |
| 20.11.2020 | ABC       | Markham Valley Road Works | Christopher Johnstone    |
| 20.11.2020 | ABC       | Duchess Road              | Christopher Johnstone    |
|            |           | washout/Camooweal water   |                          |
| 25.11.2020 | ABC       | RFDS Plane                | Mayor Danielle Slade     |
| 26.11.2020 | 4LM/MOBFM | Various                   | Mayor Danielle Slade     |
| 30.11.2020 | ABC       | Tourism Signage           | Cr Peta MacRae           |
| 03.12.2020 | ABC       | Christmas Carols          | Mayor Danielle Slade     |
| 03.12.2020 | 4LM/MOBFM | Various                   | Mayor Danielle Slade     |
| 08.12.2020 | HitFM     | Various                   | Mayor Danielle Slade     |
| 09.12.2020 | ABC       | Mount Isa NYE Fireworks   | Mayor Danielle Slade     |

Submitted by Promotions & Development Team



#### **Columns and Messages:**

| Date     | Medium                | Topic           | Interviewee |
|----------|-----------------------|-----------------|-------------|
| November | Community Newsletter  | Mayor's Message | Mayor Slade |
| November | From the Mayor's Desk | Mayoral Column  | Mayor Slade |
| December | From the Mayor's Desk | Mayoral Column  | Mayor Slade |

#### **Newsletters:**

• November 2020 Community News



#### **Survey Consultation:**

| OPEN /<br>CLOSED | Target    | Topic  | Comments   |
|------------------|-----------|--|--|
| OPEN             | Community | Council Events Survey                                | Seeking local residents about<br>Council events and activities<br>to assist with future planning in<br>post-COVID-19 period.   |
| CLOSED           | Community | Gallipoli Park Pump Track and Recreation Development | Seeking residents' thoughts and ideas regarding the proposed Pump Track development.   |
| OPEN             | Community | Mount Isa 100 Years Celebration                      | Seeking community members' memories of Mount Isa and what they would like to see for 100 Years Celebration in 2023.  |
| OPEN             | Community | Outback at Isa Community Survey                      | Part of the development of Outback at Isa Master Plan. Designed to gather feedback on the Outback at Isa attraction, what people like about it and how it could be improved. |

**Submitted by Promotions & Development Team** 



#### **SharePoint:**

Team met with Executive Manager and Manager IT to progress project. SharePoint will
enable staff to have easy access to Corporate Communication from the EMT and access
essential internal process forms to assist them with their day-to-day needs. UPDATE:
Project now in the hands of IT Department.

#### **Social Media:**

#### Instagram

- 13 Posts for the month of November
- The most popular image received 62 likes and was seen by 667 people.
- Gained 21 followers.



- Never too early to start planning the weekend! @giuseppescantina #seetheothersideofqueensland
- 22 Posts for the month of December
- The most popular image received 53 likes and was seen by 470 people.
- Gained 17 followers: 1244 total followers.



A hot outback Christmas this year! Our Mount Isa Christmas Carols are on TONIGHT at Buchanan Park! Limited Tickets available at the gate, please book your FREE tickets online via the council website. See you tonight!

Submitted by Promotions & Development Team



#### **Facebook**

During November and December, a total of **184** posts were published to Council's Facebook account.

This is an average of 3 posts per day.

The topics covered in the past two months included:

- COVID-19 communications (including daily updates from Queensland Health)
- Council media releases
- Mayoral columns in North West Star
- Promotion of community newsletter
- Visit by His Excellency Governor-General David Hurley and Mrs Linda Hurley photos of multiple events over November 16 and 17
- Emergency/unplanned water shutdowns
- Family Fun Park water features shutdowns
- Job vacancies at Council
- Tender opportunities: Lease of land (Western Severance, Camooweal Town Common); lease of 54 Old Mica Creek Road; design and construction of Materials Recovery Facility; Advanced Metering Infrastructure System
- Reminder of livestreaming of virtual Christmas Tree lighting
- Launch of Lead Alliance's new mascot and logo
- Free aqua aerobics beginning at Splashez MovelT North Queensland initiative
- Sharing posts from Splashez and Library's Facebook pages
- Promotion of Expressions of Interest for community market/food stalls at Christmas Carols
- Visit by Daniel Gschwind, CEO of Queensland Tourism Industry Council
- Launch of tickets for Christmas Carols
- TMR resurfacing work on Grace Street Bridge
- Santa's Mailbox at Mount Isa City Library
- Nominations open for 2021 Australia Day Awards
- Promotion of Mount Isa Skatepark Triple Stack Competition
- Community consultation session/feedback sought for Outback at Isa Master Plan
- Changes to wheelie bin collections (public holidays/truck breakdowns)
- Photos of Remembrance Dav event
- Mosquito season readiness information
- RADF applications being accepted
- Promotion of NAIDOC Week activities in Mount Isa
- Promotion of Outback at Isa events
- Draining of Reservoir 3A for maintenance
- Permanent closure of Mica Creek Power Station
- Christmas/New Year greetings
- Promotion of New Year's Eve fireworks
- Water meter readings being carried out across Mount Isa
- Temporary closure of Waste Management Facility
- Splashez Christmas trading hours
- Community feedback sought for Mount Isa City Library Master Plan
- Seniors' Christmas free movie
- Planned rollout of Smart Water Meters
- Winners of Lead Alliance's Backyard Improvement Program
- Information about how to trap feral/stray cats in the CBD

Submitted by Promotions & Development Team



#### Web and Social Analytics:

By looking closely at Mount Isa City Council's website and social media analytics we can gain a greater understanding of how stakeholders engage with us and use that information to better target and improve our communication strategies moving forward.

#### Social Media - November:

| New page likes:     | 53   |
|---------------------|------|
| Total likes:        | 8727 |
| Average post reach: | 1433 |
| Max post reach:     | 7233 |

#### Website Sessions/Visits: 8092

**59.7 per cent** of these visits were by people who had never previously viewed the site. The average visitor is viewing **2.64** pages in **1.78** minutes.

#### Source of visits:

| Google (organic) | 5134 |
|------------------|------|
| Direct           | 1163 |
| Social           | 820  |
| Referral         | 404  |

#### Top MICC page views:

| 1. | Home Page                       | <b>9478</b> views   |
|----|---------------------------------|---------------------|
| 2. | Current Vacancies               | <b>809</b> views    |
| 3. | Careers                         | <b>597</b> views    |
| 4. | Refuse Tip                      | <b>553</b><br>views |
| 5. | Community and<br>Council Events | 419<br>views        |

#### **Top 3 Facebook Reach:**

November 30 - Move It NQ is starting up in Mount Isa next week - 7.2k people reached



Submitted by Promotions & Development Team



**November 23 –** Tickets for our FREE Christmas Carols event are available NOW – 5.3k people reached



November 2 - Expressions of Interest - Christmas Carols stallholders - 3.9k people reached



Submitted by Promotions & Development Team



#### Web and Social Analytics:

By looking closely at Mount Isa City Council's website and social media analytics we can gain a greater understanding of how stakeholders engage with us and use that information to better target and improve our communication strategies moving forward.

#### Social Media - December:

| New page likes:     | 87   |
|---------------------|------|
| Total likes:        | 8814 |
| Average post reach: | 1563 |
| Max post reach:     | 8461 |

#### Website Sessions/Visits: 8599

**60.3 per cent** of these visits were by people who had never previously viewed the site. The average visitor is viewing **2.52** pages in **1.63** minutes.

#### Source of visits:

| Google (organic) | 5597 |
|------------------|------|
| Direct           | 1190 |
| Social           | 759  |
| Referral         | 384  |

#### Top MICC page views:

| 1. | Home Page          | <b>9219</b> views |
|----|--------------------|-------------------|
| 2. | Current Vacancies  | <b>1288</b> views |
| 3. | Rubbish Collection | <b>1119</b> views |
| 4. | Refuse Tip         | <b>1107</b> views |
| 5. | Careers            | <b>594</b> views  |

#### **Top 3 Facebook Reach:**

**December 31 –** After 60 years of powering Mount Isa, Mica Creek Power Station will shut their power off tomorrow – 8.4k people reached



As the end of an era closes in Mount Isa City Council and Mayor Danielle Slade would like to thank Stanwell and it's employees for keeping the lights on in Mount Isa for all these years. Powering large mine sites, residential homes and keeping the lights on for local businesses, the Mica Creek Power Station will remain a piece of Mount Isa History for... See more



Comment

Share

Like

Submitted by Promotions & Development Team



#### December 15 - NEW YEARS EVE FIREWORKS - 7.8k people reached



#### **December 11 –** Senior's Christmas at the Movies – 5.4k people reached



Submitted by Promotions & Development Team



#### **Community Development:**

#### **Regional Arts Development Fund:**

Round 1 of RADF opened on 12 October 2020 and closed on Wednesday 11 November 2020.



Council received 2 applications for Round 1 with decisions on the applications to be made mid-January 2021.

Additionally, several Council initiated projects are in early planning stage.

Projects include:

- a large 3D " **SA**" sign for tourism
- Artwork on Ergon transformer boxes in CBD area
- A mural on Dormant Ergon Substation Building Railway Ave
- Markham Valley Rd Median Beautification Project

Concepts are being prepared for the consideration of Mayor and Councillors in the new year.

#### **North West Motorsports Park:**

Council is currently doing the considerable leg work to secure the land for this project and undertake early planning work.

An internal meeting of the North West Motorsports Park Committee was held on 21 May 2020.

Phase one includes the following:

- Land agreements and clearances
- Environmental Impact Study



Submitted by Promotions & Development Team



- Motor Sports Groups and stakeholder consultation
- Concept design with a range of options
- Business Case and Masterplan

Having these in place will help us secure funding for the construction of Phase 2 which is when an Advisory Committee will be established with Stakeholders to work on options and design for the facility and future administration of the facility.

A questionnaire was sent to those who registered and Expression of Interest to get a better understanding of their interests, associations and experience.

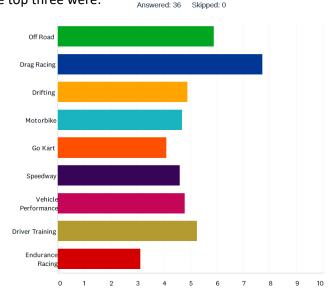
A survey report was provided to the Mayor and Deputy Mayor for their information. Of the 105 Registered EOIs, 36 completed the survey and of those 36, 20 were interested in being Advisory Committee Members. Below is an extract of the Survey Results with regards to Question 6:

#### Q6 Rate your top priorities for the North West Motorsports Park?

#### **Comments:**

Of the nine (9) Motorsports Park priorities offered, the top three were:

- 1. Drag Racing with (19) votes for No. 1
- 2. Off Road with (7) votes for No. 1
- 3. Driver Training with (5) votes for No. 1



#### **Principal Pedestrian Network (Draft):**

Mount Isa City Council hosted two workshop sessions with TMR, Councillors and key stakeholders in November, to develop the draft Principal Pedestrian Network. This draft was then reviewed by Councils project working group and edited based on local knowledge and expanded to encompass the greater Mount Isa region including Camooweal.

A media release will be issued mid-January with the draft PPN to be put out to the community for consultation.



TO The Mayor, Deputy Mayor and Councillors

OFFICER Acting Director, Corporate & Financial Services

AGENDA 27.01.2020 Council Ordinary Meeting

**FOLDER ID** 18807

**SUBJECT** General rates and charges exemption for Camooweal Rural Fire Brigade

**LOCATION** Property Assessment #07092-10000-000

21 Barkly Street Camooweal QLD 4828

#### **EXECUTIVE SUMMARY**

Review of all rates and charges being charged to The State Of Queensland (managed by Public Safety Business Agency) also known as Camooweal Rural Fire Brigade. Concessions have been historically granted to the Camooweal Rural Fire Brigade. This report proposes for Council to review and adopt the same concessions for the entire period where the Camooweal Rural Fire Brigade remains in ownership of The State Of Queensland.

#### OFFICER'S RECOMMENDATION

**THAT** Council approve to reinstate the exemption given to Camooweal Rural Fire Brigade in September 1991 from all general rates and charges as per Section 93 (3)(b) of the Local Government Act 2009.

Or

**THAT** Council do not approve to reinstate the exemption given to Camooweal Rural Fire Brigade in September 1991 from all general rates and charges as per Section 93 (3)(b) of the Local Government Act 2009.

#### **BUDGET AND RESOURCE IMPLICATIONS**

Not Applicable

#### **BACKGROUND**

A search of Council's records located a document advising that on 1 July 1991 the Camooweal Fire Brigade became the Camooweal Rural Fire Brigade and was classed as a volunteer brigade. A letter dated 29 July 1991, was submitted to Council seeking approval for the exemption from any form of rates. It was stated that "otherwise the Brigade would need to raise funds within the small community to meet the rates and charges".

A further resolution in relation to exempting rates and charges was resolved by Council on 14 May 2014. The resolution stated, "THAT Council approve the exemption given to Camooweal Rural Fire Brigade in September 1991 from all general rates and charges as per Section 93(3)(b) of the Local Government Act 2009". This property is already exempt from general rates under Section 93(3)(b) of the Local Government Act 2009 as it is owned by the State of Queensland (Represented by Public Safety Business Agency). Consequently, the resolution from general rates was not required.

A title search of the property dated 28 March 2018 shows the assessment is owned by the State of Queensland but was managed by Public Safety Business Agency as such Council removed the concession and declined to provide a further concession from 1 July 2018 on all utility charges, separate charges and special charges in relation to assessment number 07092-1000-000.

If Council would like to continue to offer this concession, it needs to be adopted in compliance with the Act & Regulation. The Camooweal Rural Fire Brigade has confirmed via email that The Station is operated by volunteers who do not receive any source of income to support the payment of rates. Due to the small population of Camooweal, it would be difficult for the brigade to meet the cost to cover the rates.





If no concession is offered on utility services charges, the financial impact, based on proposed 2020/2021 charges would be:

| Proposed Utility Charges 2020/2021              |            |  |
|---|------------|--|
| Assessment 07092-10000-000                      |            |  |
| Water Consumption based on 2019/2020 kilolitres | \$609.90   |  |
| Water Access Charge                             | \$873.00   |  |
| Environmental Charge                            | \$56.50    |  |
| Sewer connected charge                          | \$184.00   |  |
| Commercial Garbage 240L                         | \$555.00   |  |
| Total Charges                                   | \$2,359.28 |  |

#### LINK TO CORPORATE PLAN

Priority 4.1 Sustainably manage and promote the extensive natural resources base in Mount Isa and Camooweal

Priority 4.2 Recognise and protect our unique natural Environment.

#### **CONSULTATION (Internal and External)**

Executive Management, Manager Corporate and Financial services, Revenue section.

#### **LEGAL CONSIDERATIONS**

2020/21 Revenue Statement adopted on 24 June 2020.

Water Supply (Safety & Reliability) Act 2008, section 144.1, water for firefighting as well as water for training and testing of firefighting equipment cannot be charged to the ratepayer.

#### **POLICY IMPLICATIONS**

Revenue Statement 2020/21

#### **RISK IMPLICATIONS**

Water Supply (Safety & Reliability) Act 2008, section 144.1, water for firefighting as well as water for training and testing of firefighting equipment cannot be charged to the ratepayer.

#### **HUMAN RIGHTS CONSIDERATIONS**

Not Applicable

#### **ATTACHMENTS**

Nil





#### REFERENCE DOCUMENT

- Assessment #07092-10000-000 OM16/05/14
- Local Government Act 2009
- Local Government Regulation 2012
- Revenue Statement 2020/21
- Water Supply (safety & Reliablity) Act 2008

| Re | port | Pre | pare | d by: |  |
|----|------|-----|------|-------|--|
|    |      |     |      |       |  |

12.01.2021

Acting Senior Revenue Officer Corporate and Financial Services

#### Report Authorised by:

Acting Director

Corporate and Financial Services
12.01.2021





**ITEM 13** 

TO The Mayor, Deputy Mayor and Councillors

OFFICER Chief Executive Officer

AGENDA 27.01.2021 Ordinary Council Meeting

**FOLDER ID** #5053

**SUBJECT** December 2020 Correspondence Report

**LOCATION** Not Applicable

#### **EXECUTIVE SUMMARY**

Report outlining the Office of the Mayor and Chief Executive Officer incoming and outgoing correspondence.

#### OFFICER'S RECOMMENDATION

**THAT** Council receives and accepts the December 2020 Correspondence Report

Or

**THAT** Council does not receive and accept the December 2020 Correspondence Report

#### **BUDGET AND RESOURCE IMPLICATIONS**

Nil

#### **BACKGROUND**

#### **Correspondence Received:**

1. Queensland Ombudsman regarding the annual review and requesting Council's feedback.

Action: Referred to the Chief Executive Officer to respond by 5 February 2021

2. His Excellency General the Honourable David Hurley, Governor General of Australia expressing his appreciation to Mayor Cr Slade and Council staff for hosting him during his recent visit.

Action: Noted

3. Meaghan Scanlon MP Minister for Environment, Great Barrier Reef, Science and Youth responding to Council's initial correspondence (attached) to provide an update on the Queensland Governments initiatives to assist local governments in developing and implementing plans to manage and mitigate the impacts of flying fox roosts.

Action: Referred to Manager Compliance and Regulation

- **4. Senator Susan McDonald** advising of the recent opening of Round 5A of the Mobile Black Spot Program **Action**: Referred to the Chief Executive Officer to respond by 5 March 2021
- 5. Leeanne Enoch MP Minister for Communities, Housing, Digital Economy and the Arts providing Council with a copy of the Community Recovery General Information Pack

Action: Noted





#### **Correspondence Sent:**

- Mayor Cr Danielle Slade to Meaghan Scanlon MP Minister for Environment, Great Barrier Reef, Science and Youth inviting the Minister to visit Mount Isa and meet with residents impacted by flying fox roosts
- 2. Mayor Cr Danielle Slade to Anne Ruston MP Minister for Families and Social Services expressing support for the Regional Queensland Alliance for Volunteering
- 3. Chief Executive Officer, David Keenan to the Sustainable Minerals Institute offering Council's assistance with the establishment of a mining sector tertiary education facility.

#### LINK TO CORPORATE PLAN

Priority 5.2 Enable our community to be actively informed and educated encouraging local contribution to decision making.

#### **CONSULTATION (Internal and External)**

Nil

#### **LEGAL CONSIDERATIONS**

Nil

#### **POLICY IMPLICATIONS**

Nil

#### **RISK IMPLICATIONS**

Nil

#### **HUMAN RIGHTS CONSIDERATIONS**

Consideration has been given to the protected human rights as per Council's Human Rights Policy.

#### **ATTACHMENTS**

- 1. Letter from Queensland Ombudsman
- 2. Letter from His Excellency General the Honourable David Hurley, Governor General of Australia
- 3. Letter from Meaghan Scanlon MP Minister for Environment, Great Barrier Reef, Science and Youth
- 4. Letter from Senator Susan McDonald
- 5. Letter from Leeanne Enoch MP Minister for Communities, Housing, Digital Economy and the Arts
- 6. Letter to Meaghan Scanlon MP Minister for Environment, Great Barrier Reef, Science and Youth
- 7. Letter to Anne Ruston MP Minister for Families and Social Services
- 8. Letter to the Sustainable Mining institute

#### REFERENCE DOCUMENT

Nil

| Report Prepared by:        | Report Authorised by:   |
|----------------------------|-------------------------|
| Senior Executive Assistant | Chief Executive Officer |
| Executive Services         | 22/01/2021              |
| 22/01/2021                 |                         |





Our ref: 145163

#### **SENSITIVE**

7 December 2020

Queensland Ombudsman

ABN 257 657 579 00

Level 18, 53 Albert Street Brisbane Q 4000

GPO Box 3314 Brisbane Q 4001

- P 07 3005 7000 1800 068 908 (outside Brisbane)
- F 07 3005 7067
- E ombudsman@ ombudsman.qld.gov.auW ombudsman.qld.gov.au

#### Dear colleague

I am writing to Chief Executive Officers in regard to the annual review of this Office's strategic plan.

Having recently been appointed as the Queensland Ombudsman, I would greatly appreciate receiving your views about how effectively we pursue our statutory roles, and any suggestions you may wish to make regarding improvement.

Under the Ombudsman Act 2001, our role is to:

- provide a timely, independent, effective and just way of having the administrative actions of agencies investigated, and
- improve the quality of decision-making and administrative practices and procedures in agencies through making recommendations and providing information, advice and training.

Under the *Public Interest Disclosure Act 2010*, we are also the oversight agency for public interest disclosures (PIDs), which includes oversighting the management of PIDs and providing an educational and advisory role.

Our current strategic plan can be found at our <u>website</u>, and further information about our services can be found in our annual report.

To enable us to incorporate your feedback into our planning processes, I would greatly appreciate your feedback by 5 February 2021 to <a href="mailto:consult@ombudsman.qld.gov.au">consult@ombudsman.qld.gov.au</a>.

If you have any queries please do not hesitate to phone me on (07) 3005 7050 or email me at the above address.

Yours faithfully

Anthony Reilly

Queensland Ombudsman



## His Excellency General the Honourable David Hurley AC DSC (Retd) Governor-General of the Commonwealth of Australia

9 December 2020

Cr Danielle Slade Mayor Mount Isa City Council 23 West Street Miles End QLD 4825

#### Dear Cr Slade

I am writing to thank you for hosting Linda and me during our visit to Mount Isa last month. We enjoyed the opportunity to have you as our driver and hear your own history and experience of life in Mount Isa.

We were especially pleased to have the opportunity to meet with such a diverse range of people from the Mount Isa community – and add 14 new citizens to it – during what was a truly memorable Citizenship Ceremony.

I would be grateful if you could pass on my personal thanks to Mr David Keenan, Cr Peta MacRae, Ms Jodie Sully and other Mount Isa City Council colleagues for making the visit possible.

Again, Linda and I thank you for your important contribution to Mount Isa and the surrounding region, and send our best wishes for Christmas and the New Year.



#### Minister for the Environment and the Great Barrier Reef Minister for Science and Youth Affairs

Our Ref: CTS 26361/20 Your Ref: 4942 DS:AP 1 William Street Brisbane Qld 4000 GPO Box 5078 Brisbane Queensland 4001 Australia Telephone +61 7 3719 7140 Email environment@ministerial.qld.gov.au

2 4 DEC 2020

Councillor Danielle Slade Mayor Mount Isa City Council PO Box 815 MOUNT ISA QLD 4825

#### Dear Mayor

Thank you for your letter of 18 November 2020 congratulating me on my Cabinet appointment as Minister for the Environment and the Great Barrier Reef and Minister for Science and Youth Affairs and regarding little red flying-foxes in Mount Isa.

I acknowledge your concerns about the challenges of responding to influxes of large numbers of flying-foxes to roosts in a town or city, and appreciate the detrimental impacts that the noise, smell and mess caused by the animals must have had on residents of the town. Health concerns may also be raised by community members. As mentioned in your letter, Mount Isa City Council (MICC) has been working with the Department of Environment and Science (the department) directly and through the Local Government Association of Queensland to address the impacts of flying-foxes in Mount Isa.

The current regulatory framework for flying-fox roost management provides local governments with the 'as-of-right authority' to use non-lethal measures to manage flying-fox roosts, without needing approval from the department. This authority applies, provided the actions taken comply with the 'Code of Practice—ecologically sustainable management of flying-fox roosts' (the Code of Practice). The broad suite of measures allowed under the Code of Practice, allows MICC to respond promptly to the arrival of large numbers of flying-foxes, by taking a range of actions, including removing trees, driving animals away from a roost and disturbing animals at a roost. MICC therefore has significant scope to select a range of practical actions to reduce the impacts of flying-foxes on the local community, provided flying-foxes are not harmed. There is extensive information available on this framework on the department's website at <a href="https://www.environment.des.qld.gov.au/wildlife/animals/living-with/bats/flying-foxes/roost-management">www.environment.des.qld.gov.au/wildlife/animals/living-with/bats/flying-foxes/roost-management</a>.

Key to addressing these impacts is to better understand the behaviour of little red flying-foxes, their movements and habitat preferences for feeding and roosting. To this end, the department has invested \$1.8 million for research led by the CSIRO, to learn more about the behaviour of little red flying-foxes and the findings of this three-year research program are pending. Initial reports from the researchers are providing insights into the migratory movements of these animals in response to nectar production in native forests, and a better understanding of the factors that influence the numbers building up at certain sites. The department is now working on translating these results into practical advice for land managers such as MICC.

I am also very pleased to advise that the Queensland Government will be implementing a \$2 million competitive grants program over the next four years, commencing this financial year, to assist local governments in developing and implementing plans to manage and mitigate the nuisance impacts of flying-fox roosts on their communities. Your initiative to create an alternative roost site is an example of the type of long-term thinking that would be encouraged and supported through the grants program.

Community awareness is also important in responding to the challenges created by flying-foxes. There is a range of material available on the department's website at <a href="www.environment.des.qld.gov\_au/wildlife/animals/living-with/bats/flying-foxes/living-near">www.environment.des.qld.gov\_au/wildlife/animals/living-with/bats/flying-foxes/living-near</a> about the risks and issues associated with flying-foxes including many of the issues raised in your letter.

In terms of the health risks posed by flying-foxes, Queensland Health advises that less than one per cent of flying-foxes carry the Australian Bat Lyssavirus (ABLV). In addition, the relatively low risk of contracting ABLV can be reduced by avoiding any physical contact with flying-foxes and in the rare event a person is bitten or scratched, there is a post-exposure vaccination that has a 100% success rate.

I look forward to working with you to provide the best possible outcomes for your community concerning the seasonal movements of flying-foxes to and from the MICC area.

Should your advisors require any further information, they can contact my Chief of Staff, Mr Nick Heath, on telephone (07) 3719 7140 or by email at <a href="mailto:nick.heath@ministerial.qld.gov.au">nick.heath@ministerial.qld.gov.au</a>.

Yours sincerely

Meaghan Scanlon MP

Minister for the Environment and the Great Barrier Reef Minister for Science and Youth Affairs



## SENATOR SUSAN McDONALD

Senator for Queensland

8 January 2021

Cr Danielle Slade Mayor Mount Isa City Council 23 West Street Mount Isa QLD 4825

Via - city@mountisa.qld.gov.au

Dear Mayor

#### **MOBILE BLACK SPOT PROGRAM - ROUND 5A OPEN**

I write to inform you of the recent opening of Round 5A of the Mobile Black Spot Program.

The Government has committed \$380 million to the Black Spot Program to invest in telecommunications infrastructure to improve mobile coverage and competition across Australia. Under the first five rounds of the Program, the Government's commitment has generated investment of more than \$836 million, delivering more than 1,200 new base stations across Australia.

I write to you on this matter as experience has shown that when local communities engage directly with the mobile carriers and infrastructure providers, it increases the likelihood that a base station application will be put forward for a particular area.

Round 5A of the funding will test a range of different designs to continue to expand and improve mobile coverage for regional and remote Australia. Up to \$34.5 million will be available.

Applications for funding under Round 5A are open to Mobile Network Operators and Mobile Network Infrastructure Providers. The application period has been extended from 10 February 2021 to 5 March 2021.

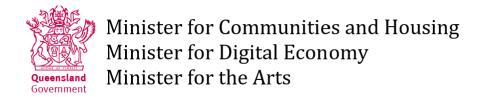
Further information about Round 5A is available from the website of the Department of Infrastructure, Transport, Regional Development and Communications at: <a href="https://www.communications.gov.au/what-we-do/phone/mobile-services-and-coverage/mobile-black-spot-program">https://www.communications.gov.au/what-we-do/phone/mobile-services-and-coverage/mobile-black-spot-program</a>.

If there is anything I can do to assist, please do not hesitate to contact with me personally at <u>Senator.McDonald@aph.gov.au</u> or via my office on (07) 4771 3066.

Yours sincerely

**Senator Susan McDonald** 

Bean Words



Our Ref: COM 06604-2020

20 January 2021

1 William Street
Brisbane Queensland
GPO Box 806 Brisbane
Queensland 4001 Australia
Telephone +617 3719 7170
E: communitiesandhousing@ministerial.qld.gov.au

Councillor Danielle Slade Mayor Mount Isa City Council PO Box 815 MOUNT ISA CITY QLD 4825 city@mountisa.qld.gov.au

#### Dear Councillor Slade

As we are now in the 2020-2021 storm and cyclone season, it is important that communities are prepared for disasters and ready to respond, if required.

To assist your awareness of the human social recovery arrangements, I have attached a copy of the Community Recovery General Information Pack, which provides comprehensive material on human and social recovery supports available to people affected in the event of a disaster. The pack includes useful contacts, key messages and general advice on disaster recovery, personal hardship grants, housing assistance and a range of social and emotional support services. I know from personal experience, that at times of a disaster, this information will be very useful to you and your staff.

It is hoped that the attached pack is not needed, however if our state is impacted by a severe weather event, the Department of Communities, Housing and Digital Economy will be ready to support councils, individuals, families and communities in their journey of recovery.

If personal hardship grants and/or recovery hubs are established, an event-specific pack will be provided to all councils in the affected area which will include material specific to the disaster event, including where Recovery Hubs have been established, and details of any Personal Hardship Assistance grants available.

The department has also partnered with The University of Sydney and Queenslanders with Disability Network to develop the Disability Inclusive Disaster Risk Reduction framework and toolkit. This toolkit considers the functional capability and support needs of people with disability in the context of disasters and provides a mechanism to support individualised preparedness for people with disability, their families and carers. Information about the toolkit can be found at www.collaborating4inclusion.org.

If you would like any further information about this resource or the Disability Inclusive Disaster Risk Reduction project, please contact Ms Tammy Myles, Executive Director, Community Recovery, Department of Communities, Housing and Digital Economy on (07) 3086 3501 or email tammy.myles@communities.qld.gov.au.

Again, thank you for working with us to support Queensland communities to be disaster-ready and resilient for the upcoming disaster season.

Yours sincerely

Leeanne Enoch MP

Minister for Communities and Housing Minister for Digital Economy and Minister for the Arts

Encl. (1)

## From the Office of the Mayor Or Danielle Slade



Our Ref:

Folder ID 4942 DS:AP

18 November 2020

The Hon Meaghan Scanlon Minister for the Environment and the Great Barrier Reef and Minister for Science and Youth Affairs PO Box 512 NERANG QLD 4211

Dear Minister,

I wish to congratulate you on your recent appointment as Minister for the Environment and the Great Barrier Reef and Minister for Science and Youth Affairs.

Mount Isa City Council has been working with the State Government to develop solutions to deal with the influx of Little Red Flying Foxes in different parts of the City. Recently on 12 November 2020 Council facilitated a meeting to which at least 20 residents attended. The meeting provided an update to residents on the infrastructure project that is underway, namely an alternative roosting site for the Little Red Flying Foxes on a site away from urban dwellings and on a parcel of Council owned land. Whilst the community is satisfied with the proposed infrastructure the community is very concerned with the timeframes for completion of the project which is approximately 10 years. Many residents feel that they will not be able to continue to deal with the problems caused by the Little Red Flying Foxes and will be forced to relocate.

The Foxes are impacting on the community from both a physical and a mental perspective. From a physical perspective residents are unable to enjoy the outdoor areas of their properties due to the constant chattering and swooping of the Foxes. Additionally, the excrement deposited by the Foxes is destroying vehicles and making swimming pools unusable. These animals are also carrying tics which as a result are falling into properties, landing and imbedding on these residents' pets and even falling on the residents themselves which poses a huge health risk. From a mental perspective residents are feeling isolated, locked down in their houses and unable to enjoy their gardens. Those residents with young children are unable to let them play outside and the mental relaxation gained from gardening cannot be realised in these extenuating circumstances. It is during this pandemic where individuals are told to stay at home and practice social distancing that they should be able to enjoy the comfort of their own home however, the Foxes make this extremely difficult to do so. A copy of a typical letter from residents that are impacted by the Little Red Flying Foxes is attached.

Minister, Mount Isa City Council believes that it is important that more immediate and practical measures be considered to reduce the ongoing impact of the Little Red Flying Foxes on residents. Mount Isa City Council believes that it would be appropriate for you as Minister to visit some of the impacted residents to understand "first hand" the impact these Flying Foxes are having on the community. Council would be happy to assist in scheduling an appropriate time and date.

Should you wish to discuss further, please do not hesitate to contact me on 07 4747 3200.

Yours sincerely

Cr Danielle Slade

Decle

Her Worship Mayor of Mount Isa

# From the Office of the Mayor Cr Danielle Slade



Our Ref:

Folder ID: 4597 DS:AP

The Hon Anne Ruston Senator for South Australia Minister for Families and Social Services Australian Parliament C/o - Volunteering North Qld (VNQ), Townsville Queensland

13 January 2021

Dear Minister

#### RE: Support for the Regional Queensland Alliance for Volunteering

I write to bring your urgent attention to the plight of volunteering in our region.

The Australian Government currently provides a total of 18.8 Million between 2018 until June 2021 directly to Volunteer Support Services (VSSs) and Volunteer Referral Centres (VRCs), to support volunteering and Volunteer Involving Organisations (VIOs). Queensland has ten such organisations, most of them decentralised across regional Queensland.

As you know, the current funding model is under review.

One recommendations of the 2018 report on Volunteer Management Activities is for funding to be awarded to state peak bodies who would then develop, manage and deliver state and territory based approaches. This model would nullify the current funding arrangement the federal has with VSSs and VRCs.

We want to ensure good representation from regional Queensland in the distribution of the funds. We hold pressing concerns regarding the survival of our volunteers and VIOs as Queensland's peak volunteering body does not directly support our grass root local volunteers, nor does it specifically advocate on behalf of, or represent VRCs in our region.

Volunteering plays a critical role in building a strong and resilient community. Some have been hit harder than others in recent times through drought, floods and now COVID-19.

While the report recommends a centralised funding function likely to be in Brisbane, we seek representation specifically for regional needs.

We believe an Alliance supporting volunteering in regional Queensland would be of greater benefit and better value to represent our local needs.

This letter is to provide our support to the Regional Queensland Alliance for Volunteering and ask for the Alliance to have a seat on your federal advisory committee on volunteering.

The Alliance spokesperson is Townsville City Council Cr Margie Ryder. Margie has been recently been appointed to a steering committee by The Hon. Coralee O'Rourke, Minister for Communities and Minister for Disability Services and Seniors, to work on the Action Plan for the State of Volunteering in Queensland.

# From the Office of the Mayor Ex Danielle Stade



Margie Ryder has also been in discussion with our Council over the past years in relation to regional grass roots Volunteer Conference in May 2020, which we supported prior to it cancellation due to the COVID pandemic.

As current DSS funding ends in June 2021, we trust you will understand the urgency of our request. We look forward to your response.

Yours faithfully

Cr Danielle Slade

Dleede

Her Worship Mayor of Mount Isa



21 January 2021

Professor Neville Plint – Director Sustainable Minerals Institute University of Queensland n.plint@uq.edu.au

Professor Ross McAree – Head of School School of Mechanical & Mining Engineering University of Queensland hos@mechmining.ug.edu.au

Dear Professor Plint and Professor McAree,

The Mayor of Mount Isa City Council, Cr Danielle Slade, has asked me to contact you to gauge the level of interest the University of Queensland may have in establishing a formal presence in Mount Isa, whether that be through a physical campus or a formal memorandum of understanding to deliver education and research services.

As you would be aware mining and associated industries dominate the employment mix for the Mount Isa region. There are over 4,000 direct employees in the mining sector with many other indirect jobs being created through mining related activity. The mining sector appears to be going through a period of sustained growth, and for many companies it is difficult to recruit suitable staff that have relevant experience and qualifications. It is estimated that at Mount Isa Mines alone there are between 300-350 vacant positions.

The Mayor believes that the establishment of a tertiary education facility is vital to meet the needs of the existing mining workforce in Mount Isa, as well as the aspirations of Mount Isa youth, many of whom do not wish to leave Mount Isa to undertake further study and are keen to gain employment in the mining sector.

There are many ways that Council could assist with the establishment of a University of Queensland presence and there may be merit engaging with the State and Federal Governments to support this type of initiative, as well as Mount Isa Mines (Glencore). The Mayor and I would be keen to discuss this opportunity via a virtual meeting to determine the level of interest that the University of Queensland may have in this project.

My staff will be in contact to establish a suitable time and date.

Yours faithfully

David Keenan

**Chief Executive Officer** 

**MountlsaCityCouncil** 

